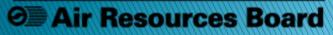
# **Aviation Sector** Technology Assessment

September 9, 2014 Diamond Bar, California

California Environmental Protection Agency



### Outline

- Emission Reduction Potential
- Aviation Background Information
- Current Regulations and Future Industry Goals
- Technologies Evaluated
- Summary



#### **Emission Reduction Potential**

Technology Group	Benefit Estimates	Next Steps to Achieve
Aircraft Modifications	5 - 20% fuel	Development
APU-Ground Power	Typical reductions of 40 gallons/LTO	Installation
Aircraft Taxiing	Up to 85% jet fuel use on ground	Demonstration
GSE & Shuttle Transportation	Zero-emission	Demonstration & Penetration
Jet Fuel/ Renewable	5-40%	Development & Demonstration
Airport Energy Efficiency	~ 7% at some airports	Installation

Climate Change and Air Quality Impacts

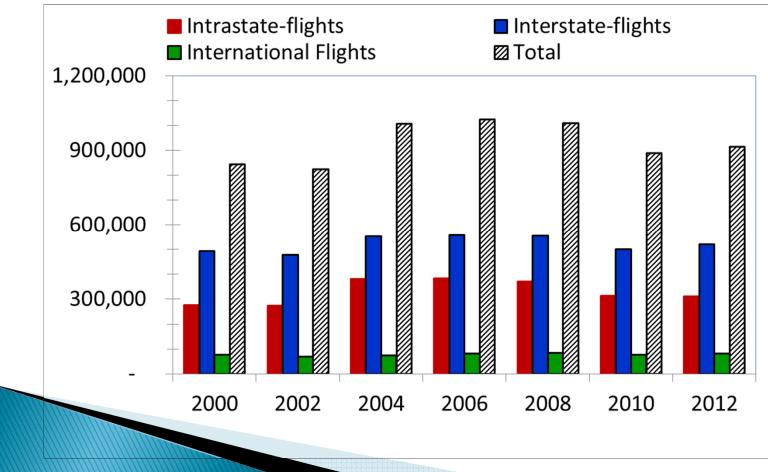


## Background Information



# Airport Activity in California


- 11 California (CA) airports are in the top 100 nationally
- ~ 180 million passengers travel through CA (2012)
- ~ 4 million tons of air cargo moved
- $\sim$  4 billion Jet Fuel , 15 million gallons aviation gasoline sold in CA



# Aircraft Emission Impacts

#### Health and Air Quality

- Major airports are located in densely populated areas that do not meet the National Ambient Air Quality Standards.
- Lead (Pb) in AvGas is a known toxic. The Federal Aviation Administration (FAA) and the Environmental Protection Agency (EPA) are working towards unleaded AvGas certification.
- Studies conducted to quantify aircraft emissions show elevated levels of pollutants at various airports.
- Aircraft and airport related activity has shown to substantially increase ultrafine PM concentrations in neighborhoods around airports.



# Aircraft Emission Impacts

#### Climate Change

- By 2050 carbon dioxide (CO<sub>2</sub>) emission projections are expected to be 2.5 billion tons worldwide under 'business as usual' scenario.
- Intrastate flights = 1% of GHGs from transportation
- In addition to CO<sub>2</sub>, NOx emissions further enhance the warming trend.
- Reductions in CO<sub>2</sub> are often achieved by engine fuel efficiency improvements. However, these may result in increased NOx emissions.
- To mitigate these impacts alternate sustainable fuels are currently being tested.

#### Aviation in California -Economic Impact-

	Aviation Activity (direct)	Economic Activity
1	Airlines	\$27.9 billion
2	Aircraft, Aircraft Engine and Parts Manufacturing	\$25.3 billion
3	Airport Operations	\$ 6.7 billion
4	Air Courier	\$ 5.9 billion
5	General Aviation	\$ 3.6 billion

	Aviation Activity (indirect)	Economic Activity
1	Visitor Expenditures – Airlines	\$82.9 billion
2	Visitor Expenditures – General Aviation	\$ 1.2 billion
3	Travel Arrangements	\$ 1.1 billion

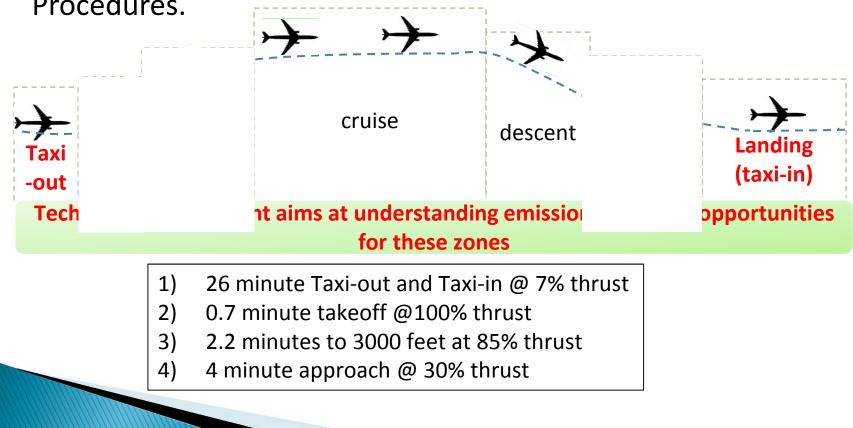
Ref: http://www.faa.gov/.../FAA\_Economic\_Impact\_Reportby\_State\_2011.pdf

## Current Regulations And Future Goals

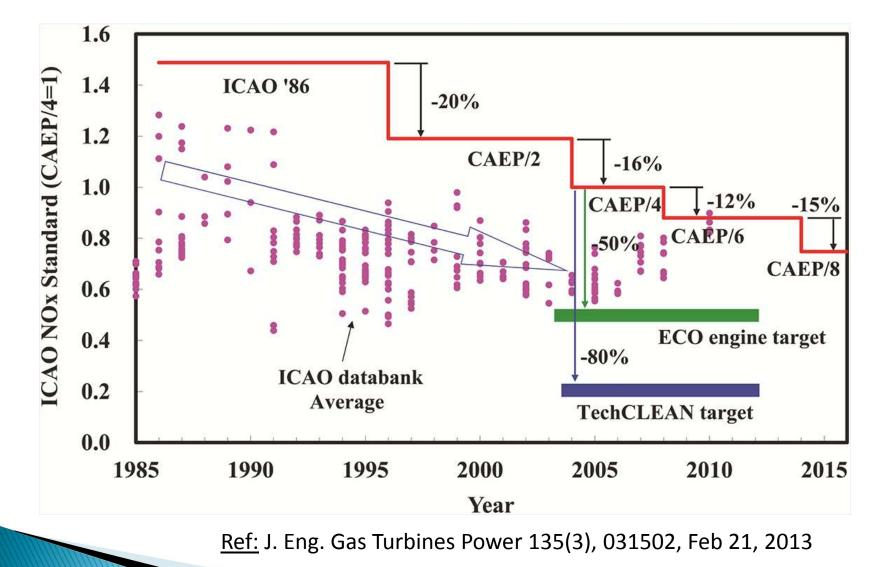


# Aircraft Emission Regulations

United Nations' International Civil Aviation Organization (ICAO) and the Committee on Aviation Environmental Protection (CAEP) develop Regulations, Standards and Test Procedures.



#### ICAO Emission Standards



## **European Aviation Goals**

#### Advisory Council for Aeronautics Research (ACARE)

	Goals	Technology Benefit Relative to Year 2000 for Reference Aircraft	
		By 2020	By 2050
1	CO2 reduction/passenger km	-50%	-75%
2	NOx reduction	-80%	-90%
			-65%
4	Taxiing		Emission free
5	Manufacturing and design		All aircraft recyclable

### U.S. Aviation Goals

- The goal is to reduce noise and energy usage; improve air and water quality and minimize impact on climate change.
- FAA's <u>Continuous Lower Energy</u>, <u>Emissions and Noise</u> (CLEEN) program has developed these guidelines

	Goals	<b>2015</b> (relative to 1998)	<b>2020-2025</b> (relative to 1998)	<b>2030-2035</b> (relative to 2005)
1	Noise (cumulative below stage 4)	-32dB	-42dB	-71dB
2	LTO NOx Emissions (below CAEP 6)	-60%	-75%	Better than - 75%
3	Aircraft Fuel Burn	-33%	-50%	Better than - 70%

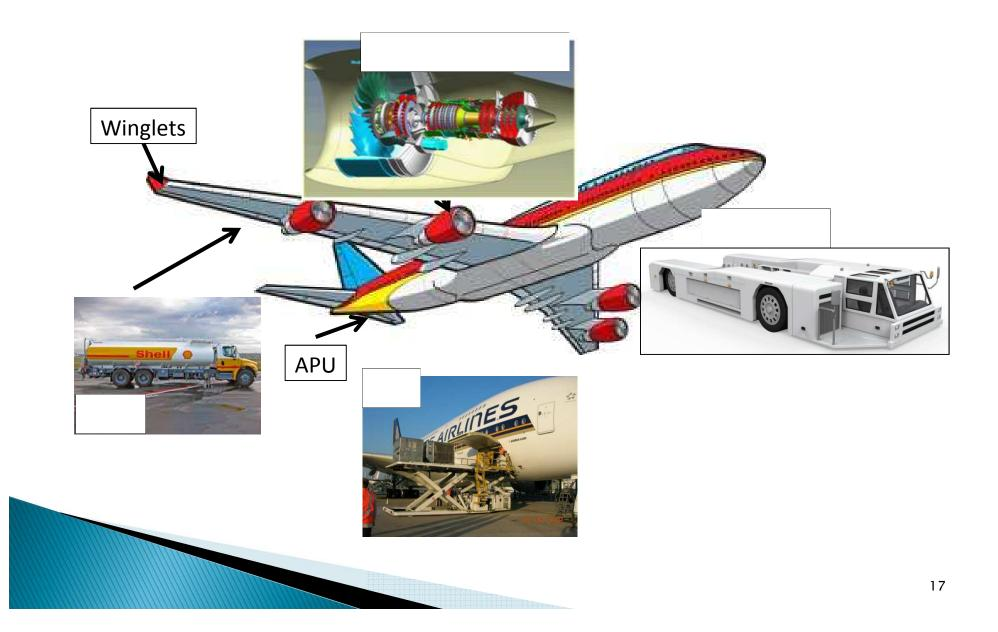
### Technologies Evaluated



## **Emission Reduction Technologies**

Group	Concept
Aircraft Configuration	Truss-Braced Wing/ Strut-Braced Wing, Hybrid Wing Body, Cruise Efficient Short Take-off and Landing, Morphing Airframe, Flying without landing gear
Aerodynamics	Advanced Wingtip Devices, High Lift Devices, Drag Reduction Coatings, Natural/hybrid Laminar Flow, Variable Camber with existing control surfaces, Variable Camber with new control surfaces
Structural	Active Load Alleviation, Composite Primary Structures, Composite Secondary Structures, Smart Wing Technologies, smart actuators, Morphing Wing
System	APU, Landing Gear, Flight Control System, More Electric Architecture, Zonal Dryer, Energy harvesting devices for wingtip sensors, for cabin switches, System health monitoring
Material	Glare, CentraAl (Central Reinforced Aluminum), Floropolymers, High Strength Glass Microspheres, Morphing Material, Advanced Alloys
Processes	Laser Beam Welding, Friction Stir Welding

# **Technologies Evaluated**



## Aircraft Modifications

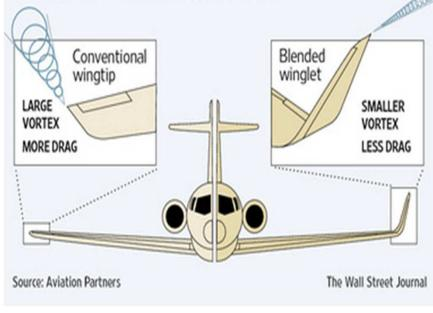


# **Aircraft Modification**

#### Wingtip Devices

#### **Diminished Resistance**

Winglets cut drag, and boost fuel efficiency, by shrinking the vortex of air at the edges of a plane's wings.



#### **Approximate Emission Benefits:**

1) During Takeoff and Approach

- 1.4 percent fuel savings
- 6 percent noise reductions
- 5-8 percent NOx reductions
- 2)Cruise Range Fuel Savings 6 percent

#### Current Status

- Over 5000 aircrafts are retrofitted
- Standard on most new aircrafts
- Assists in direct climb to 41,000 feet, instead of step-climb from 35,000-41,000 feet.


# Aircraft Engine Emissions

#### Continuous Lower Energy, Emissions and Noise

INDUSTRY	TECHNOLOGY		GOAL IMPACT
	Ceramic Matrix		Fuel-burn
<b>.</b> .	Composite Acoustic Nozzle	**	Noise
Boeing	Adaptable Trailing Edges	×	Fuel-burn
			Noise
GE	Open Poter Engine		Fuel-burn
GE	Open Rotor Engine		Noise
Pratt &	Ultra-high Bypass Ratio		Emissions
Whitney	Geared Turbo Fan	(SUL) -	Noise

#### Aircraft Engine Emissions

Technology Group	Fuel Benefits	Time Frame
Geared Turbofans	10-15%	before 2020
Open Rotor Fan	15-20%	After 2020
Very High Bypass Ratio Fan	2-6%	Before 2020
Advanced Combustor	5-10%	Before 2020
New Engine Core concepts	25-30%	After 2030



## Auxiliary Power Units (APUs)



#### **Auxiliary Power Unit**

APU = Auxiliary Power Unit	
APU air intake door	
	Lars Ageneral State
aux.bleed	
aux. electrical	
AP from: Turbine Pilot's Flight Manual CD-ROM	©1999 Greg Brown
nom. Tarbine Pilors Pilghr Manual CD-kOM	

- 1) APU is a turbine engine
- 2) Installed in the tail section
- 3) Uses jet fuel
- 4) Provides power to start main engine
- 5) Emergency electric power to start main engine in-flight

- Provides pneumatic and electrical power to various aircraft operations
  - Flight deck and cabin lights
  - Inflight entertainment
  - Ovens, chillers
  - Preconditioned air
- Usage: 20 minutes several hours

# **APU-Emission Reductions**


Jet Bridge - for Power and Preconditioned Air



- APU's produce noxious emissions and fuel gas odor
- Approximately 550 liter/hour of fuel is used by a 747-400
- Noise levels can be as high as 80dB
- APU efficiency is about 10-12 percent
- Ground based equipment can provide <u>electrically driven</u> preconditioned air
- No fuel is used therefore zero emissions at point of use
- Noise levels are low (about 70dB)
- Oakland International Airport (OAK) has installed ground power unit and preconditioned air at its gates

# APU – Fuel Cell Replacement

- Airbus and Boeing have both researched
- Likely option PEM and SOFC
- Airbus has completed tests with small PEM units-Plans to test larger unit within next few years
- Requires jet fuel to hydrogen conversion
- Potential to cut ground APU fuel use by 75%
- Added potential to cut inflight non-propulsion fuel use by 40%, in sync with the More Electric Aircraft architecture
- Weight, volume and fuel sulfur are of concern



# Aircraft Taxiing



# Aircraft-Taxiing Emissions

#### Wheel Tug

Commercial aviation practice:

- Utilize a tug for aircraft pushback from gate
- Forward taxi using aircraft's engines

Electric Wheel Tug:

- 1) Drives the aircraft with use of APU, not jet engines.
- 2) Eliminates the use of airport tow tugs and jet engines
- 3) Allows faster flight turnarounds, increasing fuel efficiency/trip
- 4) Reduces aircraft noise and emissions at airports
- 5) Adds approx. 300lbs Impacts fuel savings for longer flights
- 6) Boeing has successfully tested it

#### Fuel Cell Wheel Tug:

- First tested by DLR Airbus A320
- ~17 percent emission reduction at airports
  - Eliminating all noise during taxiing



#### Aircraft-Taxiing Emissions

#### Electric Wheel Tug with APU Power



# Aircraft-Taxiing Emissions <u>TaxiBot</u>



- Currently TaxiBots uses <u>diesel</u> engines (~700 HP total power for narrow-body taxiing)
- A TaxiBot slides under the aircraft nose wheel. There are no motors or equipment that needs to go on the jet
- TaxiBot could cut up to 85 percent of the ground activity jet fuel burn
- Certification testing completed on B737 in Frankfurt
- Wide-body plane prototype built

# Ground Support Equipment (GSE)



# Ground Support Equipment

#### Common Types of GSE at Airports

Equipment	Function	Fuel Type(s)
Baggage Tug	Tow baggage carts	Gasoline, Electric
Aircraft Tug/Tractor	Tow and push aircraft	Diesel, Electric
Cargo Container Loader	Large container	Gasoline, Diesel, Electric
Baggage Belt Loader	Mobile conveyor	Gasoline, Diesel, Electric
Ground Power Unit	Mobile generator for parked aircraft	Diesel
Other (trucks, lifts, carts etc.)	Maintenance, power, air conditioning, etc.	Gasoline, Diesel, Electric

# Ground Support Equipment

#### **GSE - Regulations and Incentive Programs**

- Engine Standards
  - Tier 4 off-road compression ignition engine
  - Off-Road large park ignition (LSI) engine
- Fleet Rules
  - In-use Off-Road Diesel Fleet Regulation
  - LSI Engine Fleet Rule
  - Portable Air Toxic Control Measure

#### **Incentive Programs**

- Carl Moyer Program
- Voluntary Airport Low Emissions Program
- National Clean Diesel Emissions Reduction Program
- Energy Efficiency and Renewable Energy program

### **GSE-Zero Emission Alternative**

#### Some Electric Options at Los Angeles International Airport (LAX) (2013)

Type of GSE	Total at LAX	% Electric
Baggage Tug	650	46
Belt Loader	259	60
Cargo Tractor	247	65
Carts	139	94

#### **Challenges to Electrification**

- Duration of operation
- Distance
- Load
- Topography at point of use

#### <u>Future</u>

- Some diesel GSE can be retrofitted to electric
- Industry is looking into feasibility of fuel cell GSE

## **GSE-Zero Emission Alternative**

#### Fuel Cell -GSE Demonstration Project

A baggage Tow Tractor is being developed with partial funding from Department Of Energy and partnering with

- Plug Power Incorporated Development of 80V fuel cell
- Charlatte America baggage tow tractor
- Nuvera –for Hydrogen power
- FedEx Express –Client for their operations at Memphis International Airport (Tennessee)
   Oakland International Airport (CA)

# Airport Ground Transportation



## Airport Ground Transportation

#### <u>Airport Shuttle Buses</u>:

- Short Range travel between terminal and parking lots
- Often owned by airport authority (regulated under CCR Sections 2020, 2022 and 2022.1)
- Some airports contract with independent operators requiring a certain percentage of the fleet to be 'alternate fuel'
- Typical fuel used:
  - Diesel,
  - CNG



### Airport Actions to Reduce Emissions

<u>At LAX</u>

- All Shuttles owned by Los Angeles World Airports are CNG
- Plans to consolidate hotel shuttles into a single shared system

#### <u>At OAK</u>

- Alt Fuel Fleet since 1999
- Requires 50 percent of taxi cabs, shuttles, vans and buses to use alt fuel
- In the process of replacing diesel AirBART by CNG

#### <u>At SFO</u>

- Clean vehicle policy in 2000 (SFO)
- AirTrain people mover (hydro-electricity)
- BART near zero electric rail system

(Ref: http://www.marketwired.com/ (Jan 14, 2010)

#### Hybrid Electric Buses

- Airport shuttle buses operate similarly to transit buses
- Many hybrid electric transit bus demonstrations and fleet introductions since early 2000's



- Ideal for highly transient, high-power applications
- Improved fuel economy
- Emissions need to be carefully scrutinized for potentially negative impacts on NOx

### Battery Electric Buses

- Best for defined routes with many stops and starts, idle periods, and low speeds
- Fixed routes of airport shuttles with scheduled stops allow for recharging
- Quieter and less vibration than conventional diesel
- Higher initial capital cost with potential for operational savings
- Limited range
- Frequent charging time
- Schiphol Amsterdam (2013) airport shuttle demonstration
- CA transit agencies already introducing technology into fleets



#### Fuel Cell Electric Buses



- Range comparable to conventional diesel
- Zero tailpipe GHG and criteria pollutant emissions
- Costs higher than battery electric or conventional diesel
- Current hydrogen fueling infrastructure limited

#### **Airport Demonstrations**

- Munich Airport, Germany (2004)
- Centair Airport, Japan (2006)
- Haneda Airport, Japan (2011)
- Logan Airport, Boston (planned)

#### Transit Bus Demonstrations

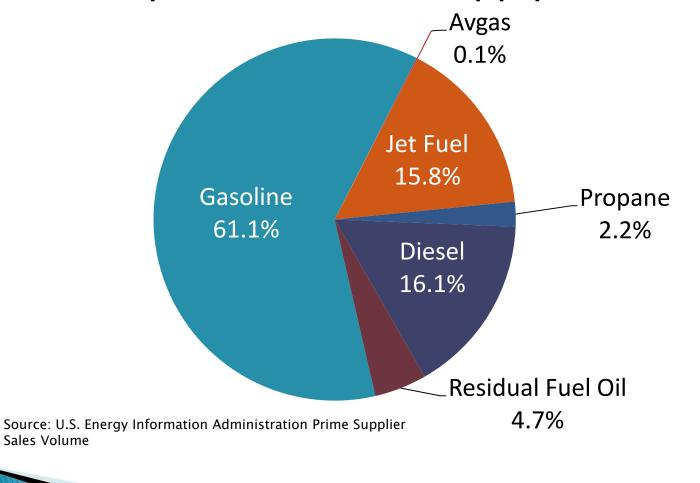
- Zero Emission Bay Area (ZEBA)
   Oakland, CA
- SunLine Transit Thousand Palms, CA

# Aircraft Fuels



#### **Aviation Fuels**

#### 2012 EIA Reported CA Fuel Supply Sales Volume



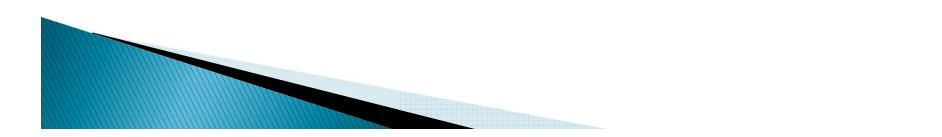
### American Society for Testing and Materials (ASTM) Alternative Fuel Approval

Drop–In Fuels Process Approved by ASTM D7566:

- Fischer-Tropsch (2009)
- Hydroprocessed Esters and Fatty Acids (2011)
- Synthesized Iso-Paraffin approved (2014)


Other Processes (under consideration):

- Alcohol to Jet Synthetic Paraffin Kerosene
- FT Synthetic Paraffinic Kerosene with Aromatics
- Hydroprocessed Depolymerized Cellulosic Jet




### Fuel Industry and Sustainability

- Boeing is actively working on renewable fuel for its engines
- Airbus has tested some renewable fuels on over 1,500 commercial flights worldwide
- Feedstock sustainability work
  - Spain has certified Biojet Fuel Feedstock
  - Aviation Sustainable Biofuels Initiative started in the Midwest
  - Brazil is developing a Biofuels Platform
- Commercial flight examples
  - United flight from Houston to Chicago in 2011
  - KLM weekly flights from New York to Amsterdam in 2013
  - Brazilian Airline (GOL) flights during 2014 World Cup



## Biojet fuel Flights Out of LAX

- United Airlines scheduled to operate flights out of LAX this year
- Purchasing 15M gallons of HEFA
- Operation to last 3 years 5M gallons/year
- AltAir Fuels is the supplier
  - Retrofitting a pre-existing refinery
  - Located in Los Angeles
  - Expected production capability: Up to 30 million gallons renewable diesel and jet fuel per year



# Airport Energy Efficiency



## Airport Building Infrastructure

Airport Authorities are taking various steps to reduce their carbon foot print and maximize the energy savings

Some Actions:

- Installing light emitting diodes (LED) taxiways
- Energy efficient heating, ventilation and air-conditioning
- Replacing fluorescent and halide lights with compact fluorescent lights or LED
- Installing voltage regulators and usage monitors on escalators and automated walkways
- Solar energy harvesting



### Airport Actions to Reduce Emissions

<u>At LAX</u>

- Implemented measures: 7%/passenger or \$150,000/year
- Green power consumed: ~ 13% or 30,000 MWh

<u>At OAK</u>


- Proposed HVAC estimated savings of \$500,000/year
- Solar panel energy generated: ~ 1,000 MWh/year
   <u>At SFO</u>
- Proposed HVAC measures: \$6.1 million/year
- Implemented measures: 12% or 11,000 MWh/year
- Solar panel energy generated: 750 MWh/year
- Electric infrastructure reductions of 6.3%

## Summary Emission Reduction Potential

Technology Group	Conclusions
Aircraft Modifications	<ul> <li>Good potential for large efficiency/emissions benefits but long time for development and fleet penetration</li> <li>National and International goals prompting research and development</li> </ul>
APU-Ground Power	<ul> <li>Technology for bridge-power is available</li> <li>Significant potential to displace fuel use and NOx emissions on ground</li> </ul>
Aircraft Taxiing	<ul> <li>Technology deployment is promising</li> <li>Significant potential to decrease jet engine emissions on ground</li> </ul>

## Summary Emission Reduction Potential


Technology Group	Conclusions
GSE & Shuttle Transportation	<ul> <li>Significant potential for GHG reductions and zero- emission technology</li> <li>Captive fleet/Low mileage makes it a promising vocation for use of clean technologies</li> </ul>
Jet Fuel/ Renewable	<ul> <li>Fuels are currently being certified and demonstrations are occurring</li> <li>Significant opportunity for emission benefits</li> </ul>
Airport Energy Efficiency	Technologies exist to increase airport efficiency



## **QUESTIONS?**



#### Thank you



#### Contacts

- Aviation Sector Manager:
  - Dave Salardino <u>dsalardi@arb.ca.gov</u> (626-575-6679)
- Aviation Sector Lead:
  - Sulekha Chattopadhyay <u>schattop@arb.ca.gov</u> (626-459-4420)
- Team Members:
  - Dinh Quach <u>dquach@arb.ca.gov</u>
  - Neva Lowery <u>nlowery@arb.ca.gov</u>
  - Rhonda Runyon <u>rrunyon@arb.ca.gov</u>
  - Thomas Lovejoy <u>tlovejoy@arb.ca.gov</u>

