DEVELOPMENT OF THE SAPRC-07 CHEMICAL MECHANISM AND UPDATED OZONE REACTIVITY SCALES

Final Report to the California Air Resources Board Contract No. 03-318

By

William P. L. Carter

August 31, 2007

Center for Environmental Research and Technology College of Engineering University of California Riverside, California 92521

ABSTRACT

A completely updated version of the SAPRC-99 chemical mechanism, designated SAPRC-07, has been developed and is documented in this report. This includes a complete update of the rate constants and reactions based on current data and evaluations, reformulated and less parameterized aromatics mechanisms, a representation of chlorine chemistry, a reformulated method to represent peroxy reactions that is more appropriate for modeling secondary organic aerosol formation, and improved representations for many types of VOCs. This mechanism was evaluated against the result of ~2400 environmental chamber experiments carried out in 11 different environmental chambers, including experiments to test mechanisms for over 120 types of VOCs. The performance of the mechanism in simulating the chamber data was comparable to SAPRC-99, with generally satisfactory results for most types of VOCs but some increases in biases in simulations of some mixture experiments. The mechanism was used to derive an update to the MIR and other ozone reactivity scales for almost 1100 types of VOCs. The average changes in relative MIR values was about 10%, with >90% of the VOCs having changes less than 30%, but with larger changes for some types of VOCs, including halogenated compounds. Recommendations are given for future mechanism development research.

The mechanism documentation includes some large tabulations that are being provided only in electronic form. Links to downloading these tabulations are available at http://www.cert.ucr.edu/~carter /SAPRC.

ACKNOWLEDGEMENTS AND DISCLAIMERS

This work was carried out at the College of Engineering Center for Environmental Research and Technology (CE-CERT) at the University of California at Riverside (UCR), with funding by the California Air Resources Board (CARB) through contract number 03-318. However, the contents of this report reflect only the opinions and conclusions of the author, and not CE-CERT, UCR, or the CARB.

The author wishes to thank Dr. Roger Atkinson of the Air Pollution Research Center at UCR for many helpful discussions concerning available kinetic and mechanistic data and atmospheric chemistry in general, and for partial support during the period of this project. The author also appreciates the patience of the staff of the Research Division of the CARB, particularly Dr. Dongmin Luo, regarding the delays in completing this project and their continuing support. Experiments for this project that were used in this mechanism evaluation were carried out primarily by Ms. Irina Malkina with assistance from Mr. Kurt Bumiller and other members of the CE-CERT Atmospheric Processes Laboratory staff, and their contributions are gratefully acknowledged. Finally, the author wishes to acknowledge the University of California Retirement System, which provided major support to the author during the completion of mechanism development and the preparation of this report.

When discussing materials whose mechanisms were evaluated, this report makes references to "Texanol", which is a trademark of Eastman Chemical Company, and "Exxol" and "Isopar", which are trademarks of ExxonMobil Chemical Company. Mention of trade names and commercial products does not constitute endorsement or recommendation for use.

TABLE OF CONTENTS

EXECUTIVE SUMMARY	
Background	
Accomplishments	
Results	
Recommendations	
INTRODUCTION	
MECHANISM DOCUMENTATION	8
Base Mechanism.	
Listing of Standard Base Mechanism and Summary of Changes	
Representation of Peroxy Radical Operators	13
Base Chlorine Mechanism	15
Representation of Organic Products	
Mechanisms for Individual VOCs	
Mechanism Generation and Estimation System	
Enhanced Capabilities for VOCs and Reactions	
Support for Chlorine Reactions	
Updates to Rate Constants and Mechanisms	
Adjusted Product Mechanisms	
Updated Aromatics Mechanisms	
Reactions of Alkylbenzenes with OH	
Representation of Unsaturated Dicarbonyl Products	
Aromatic Ring Retaining Products.	
Non-Alkylbenzene Aromatics	
Reactions with Chlorine	
Miscellaneous Assigned Mechanisms	
Lumped Molecule Representations	
Lumped Mechanisms for Airshed Models	
Âdjustable Parameter Mechanisms	
Fixed Parameter Mechanism	
Emissions Assignments	
MECHANISM EVALUATION	61
Methods	
Data Presented	
Results	
Results for Chamber Characterization Experiments	
Results for Mechanism Evaluation Experiments	
Overall Performance in Simulating Entire Dataset	
Evaluation Experiments for Individual VOCs	
Evaluation Experiments for Mixtures	
Mechanism Performance for Direct Reactivity Experiments	
UPDATED REACTIVITY SCALES	
UPDATED REACTIVITY SCALES	
Results	
Predicted Ozone Formation in the Scenarios	

TABLE OF CONTENTS (continued)

Updated Ozone Reactivity Scales	
Updated Uncertainty Estimates	95
SUMMARY AND RECOMMENDATIONS	
Summary of Project Accomplishments	
Recommendations	103
REFERENCES	
APPENDIX A. GENERAL MECHANISM LISTING TABLES	
APPENDIX B. MECHANISM AND REACTIVITY LISTINGS FOR INDIVIDUAL VOCS	165
APPENDIX C. MECHANISM EVALUATION TABULATIONS AND PLOTS	
APPENDIX D. SUPPLEMENTARY MATERIAL AVAILABLE	

LIST OF TABLES

Table 1.	Reactions where the rate constants or photolysis rates changed by more than 5% or that were added or removed in the standard base mechanism relative to SAPRC-99	11
Table 2.	Products formed in the reactions of the chemical operators used to represent peroxy radical reactions in the SAPRC-07 mechanism.	14
Table 3.	Group additivity parameters used for estimating rate constants for abstraction reactions by OH and NO ₃ radicals and by Cl atoms.	20
Table 4.	Rate constants for reactions with chlorine atoms for organic compounds used to derive parameters for group-additivity estimates	22
Table 5.	Group additivity rate constants and factors used for estimating rates of addition of Cl atoms to double bonds	24
Table 6.	Branching ratio assignments for chlorine-substituted alkoxy radicals made to generate mechanisms for the reactions of chlorine with representative alkenes	25
Table 7.	Assigned mechanisms for Crigiee Biradicals used for deriving mechanisms for reactions of O_3 with alkenes	27
Table 8.	Compounds whose Averaged Conditions MIR reactivities changed by more than 20% when adjustable product mechanisms were employed.	29
Table 9.	Measured or estimated yields of known products for benzene and methylbenzene reactions that were incorporated in the SAPRC-06 aromatics mechanisms	32
Table 10.	Rate constants and assumptions used to estimate fractions of reaction of on and off the aromatic ring for the reactions of OH with aromatic compounds or groups of compounds for which mechanistic parameters have been derived.	38
Table 11.	Model species used to represent non-nitrate products from the reactions of OH radicals at aromatic rings for various types of ring structures. Yields are normalized to OH ring addition only, excluding nitrate formation	41
Table 12.	Estimated yields for unsaturated dicarbonyl products in the OH reactions of the methylbenzenes for which α -dicarbonyl yield data are available	42
Table 13.	Mechanism estimation assignments made for representative un-saturated dicarbonyl compounds for the purpose of generating mechanisms for the aromatic fragmentation product model species AFG1-3.	43
Table 14.	Discussion of mechanisms for the non-alkylbenzene aromatic compounds that for which mechanistic assignments have been derived. The rate constants and additional documentation are given in Table B-4 and the reactions are given in Table B-2 in Appendix B.	50
Table 15.	Discussion of mechanisms for miscellaneous compounds that were not derived using the procedures discussed previously in this report. The rate constants, reactions, and additional documentation are given in Table B-2, and Table B-4 through Table B-6 in Appendix B.	53

LIST OF TABLES (continued)

Table 16.	List of model species used in the lumped mechanism for airshed models for representing the various types of emitted VOCs	57
Table 17.	Compounds and weighting factors used to derive the parameters for the ALK and ARO model species in the fixed parameter mechanism for airshed models	59
Table 18.	Compounds and weighting factors used to derive the parameters for the OLE and TERP model species in the fixed parameter mechanism for airshed models	60
Table 19.	Summary of environmental chambers whose data were used for mechanism evaluation	62
Table 20.	Summary of types of experiments used for mechanism evaluation.	64
Table 21.	HONO offgasing parameters used when modeling the chamber experiments	67
Table 22.	Summary of mechanism evaluation results using chamber experiments for individual compounds and mixtures.	75
Table 23.	Scenarios used for reactivity assessment, with updated calculated maximum O ₃ , Integrated OH, and MIR, MOIR, and EBIR NO _x inputs.	91
Table 24.	List of compounds whose reactivities in the MIR scale changed by more than 35%	96
Table A-1.	List of model species used in the standard base SAPRC-07 mechanism. The lumped model species added for the fixed parameter lumped mechanism for airshed models are also listed.	124
Table A-2.	Listing of reactions and rate parameters in the base SAPRC-07 mechanism.	128
Table A-3.	Absorption cross sections and quantum yields for the all photolysis reactions in the base mechanism. (Available in electronic form only)	152
Table A-4.	List of model species used in the base chlorine SAPRC-07 mechanism.	152
Table A-5.	Listing of reactions and rate parameters added to represent the reactions of chlorine species in the SAPRC-07 mechanism.	153
Table A-6.	Absorption cross sections and quantum yields for the all photolysis reactions added for the chlorine chemistry mechanism.	159
Table A-7.	Listing of reactions and rate parameters used for the lumped model species in the fixed parameter version of the lumped SAPRC-07 mechanism.	162
Table B-1.	Listing of detailed model species, their representation in the model, and calculated atmospheric reactivity values in various reactivity scales	166
Table B-2.	Listing of mechanisms for all VOCs for which mechanism assignments have been derived. (Available in electronic form only)	194
Table B-3.	Listing of adjusted product mechanisms for all VOCs for which such mechanisms have been derived. (Available in electronic form only)	194
Table B-4.	Listing of compounds for which mechanisms have been derived. 1. OH radical rate constants at 300°K, mechanism types, and structures used for compounds with generated mechanisms.	195

LIST OF TABLES (continued)

Table B-5.	Listing of compounds for which mechanisms have been derived. 2. Rate constants for reactions with O ₃ , NO ₃ , and O ³ P at 300°K, where applicable	214
Table B-6.	Listing of compounds for which mechanisms have been derived. 3. Absorption cross sections, quantum yields, and mechanisms for photolysis reactions, where applicable.	219
Table B-7.	Listing of compounds for which mechanisms have been derived. 4. Rate constants and mechanisms for reactions with chlorine atoms, where used.	222
Table B-8.	Absorption cross sections used for the photolysis reactions for represented photoreactive VOCs that are not in the base mechanism	229
Table B-9.	Lumped molecule representations used in the SAPRC-07 mechanism	231
Table B-10.	Assignments of explicitly represented compounds to lumped model species in the fixed parameter mechanism.	242
Table C-1.	List of environmental chamber experiments used in the mechanism evaluation (Available in electronic form only)	249

LIST OF FIGURES

Figure 1.	Effect of using the adjustable product mechanisms vs. the standard fixed product mechanisms on incremental reactivities in the "Averaged Conditions" MIR scale for those VOCs for which adjustable product mechanisms could be derived.	29
Figure 2.	Reactions of the OH - aromatic ring adduct that are assumed in the current mechanism. The example shown is for benzene, but analogous reactions are assumed for the alkylbenzenes.	35
Figure 3.	Nitrate yield factors used for estimating aromatic oxidation mechanisms	37
Figure 4.	Action spectra for photodecompositions of 2-buene-1,4-dial, 4-oxo-2-penteneal and used for the model species AFG1 and AFG2.	48
Figure 5.	Distribution of $\Delta([O_3]-[NO])$ model errors for the radical source characterization experiments.	70
Figure 6.	Distribution of O ₃ model errors for the NO _x offgasing characterization experiments	71
Figure 7.	Distributions of $\Delta([O_3]-[NO])$ model errors for all of the single VOC - NO _x and mixture - NO _x experiments used in the mechanism evaluation.	73
Figure 8.	Experimental and calculated effects of CO addition in representative toluene and m-xylene NO _x experiments carried out in the UCR EPA chamber.	80
Figure 9.	Plots of model errors in simulations of miscellaneous mixture - NO _x experiments carried out in various chambers.	82
Figure 10.	Plots of model errors in simulations of miscellaneous surrogate - NO _x experiments carried out in various UCR chambers and in the TVA chamber	83
Figure 11.	Plots of model errors in simulations of surrogate - NO_x experiments carried out in the UNC chamber.	84
Figure 12.	Plots of model errors in simulations of the standard base case surrogate - NO_x irradiations carried out in conjunction with the incremental reactivity experiments in the ETC and DTC (blacklight), and CTC and XTC (arc light) chambers	85
Figure 13.	Plots of model errors in simulations of the surrogate - NO _x experiments carried out in the UCR EPA chamber.	86
Figure 14.	Plots of model errors in simulations of 6-hour $\Delta([O_3]-[NO])$ against initial ROG surrogate /NO _x ratio.	88
Figure 15.	Model performance in simulating the direct reactivity data of Carter and Malkina (2002).	89
Figure 16.	Plots of maximum O_3 concentrations calculated for the various scenarios used for reactivity assessment against the initial ROG levels in the scenarios	93
Figure 17.	Change in maximum O ₃ concentrations in the scenarios used for reactivity assessment, calculated using SAPRC-07 compared to SAPRC-99.	94
Figure 18.	Plots of incremental reactivities in the MIR scale computed using the updated mechanism against those reported previously by Carter (2003a).	95

Figure C-1.	Plots of experimental and calculated environmental chamber reactivity results for carbon monoxide.	250
Figure C-2.	Plots of experimental and calculated environmental chamber reactivity results for ethane and propane	251
Figure C-3.	Plots of experimental and calculated environmental chamber reactivity results for n- butane	252
Figure C-4.	Plots of experimental and calculated environmental chamber reactivity results for n-hexane and the Surg-3 MIR1 experiments for n-octane.	253
Figure C-5.	Plots of experimental and calculated environmental chamber reactivity results for n- octane (excluding the Surg-3 MIR1 experiments, which are on Figure C-4).	254
Figure C-6.	Plots of experimental and calculated environmental chamber reactivity results for n-dodecane	255
Figure C-7.	Plots of experimental and calculated environmental chamber reactivity results for n-tetradecane	256
Figure C-8.	Plots of experimental and calculated environmental chamber reactivity results for n- pentadecane and n-hexadecane.	257
Figure C-9.	Plots of experimental and calculated environmental chamber reactivity results for isobutane, 2,2,4-trimethyl pentane, and 2,6-dimethyl octane.	258
Figure C-10	Plots of experimental and calculated environmental chamber reactivity results for 2- methyl nonane and 3,4-diethyl hexane	259
Figure C-11.	Plots of experimental and calculated environmental chamber reactivity results for cyclohexane and hexyl cyclohexane.	260
Figure C-12.	Plots of experimental and calculated environmental chamber reactivity results for octyl cyclohexane.	261
Figure C-13	Plots of model errors in simulations of the ethene - NO_x environmental chamber experiments.	262
Figure C-14	Plots of experimental and calculated environmental chamber reactivity results for ethene.	263
Figure C-15.	Plots of model errors in simulations of the propene - NO _x environmental chamber experiments.	264
Figure C-16	Plots of experimental and calculated environmental chamber reactivity results for propene.	265
Figure C-17.	Plots of model errors in simulations of the 1-buteme and 1-hexene - NO _x environmental chamber experiments.	266
Figure C-18	Plots of model errors in simulations of the trans-2-butene and isobutene - NO_x environmental chamber experiments.	
Figure C-19	Plots of experimental and calculated environmental chamber reactivity results for isobutene and trans-2-butene.	

Figure C-20.	Plots of model errors in simulations of the isoprene - NO _x environmental chamber experiments.	269
Figure C-21	Plots of experimental and calculated environmental chamber reactivity results for isoprene	270
Figure C-22	Plots of model errors in simulations of the terpene - NO _x environmental chamber experiments.	271
Figure C-23	Plots of experimental and calculated environmental chamber reactivity results for α - and β -pinene	272
Figure C-24	Plots of experimental and calculated environmental chamber reactivity results for cyclohexene	272
Figure C-25	Plots of experimental and calculated environmental chamber reactivity results for styrene.	273
Figure C-26	Plots of model errors in simulations of the benzene and benzene $+$ CO $-$ NO _x environmental chamber experiments.	274
Figure C-27.	Plots of experimental and calculated environmental chamber reactivity results for benzene	275
Figure C-28	Plots of model errors in simulations of the toluene and toluene + $CO - NO_x$ environmental chamber experiments.	276
Figure C-29	Plots of model errors in simulations of the ethylbenzene - NO _x environmental chamber experiments.	277
Figure C-30	Plots of experimental and calculated environmental chamber reactivity results for toluene and ethylbenzene.	278
Figure C-31	Plots of model errors in simulations of the m-xylene and m-xylene + $CO - NO_x$ environmental chamber experiments.	279
Figure C-32.	Plots of model errors in simulations of the o-xylene - NO _x environmental chamber experiments.	280
Figure C-33	Plots of model errors in simulations of the p-xylene - NO _x environmental chamber experiments.	281
Figure C-34	Plots of experimental and calculated environmental chamber reactivity results for m- xylene (additional experiments shown on Figure C-35).	282
Figure C-35	Plots of experimental and calculated environmental chamber reactivity results for m- xylene (with variable surrogate conditions), o-xylene, and p-xylene.	283
Figure C-36	Plots of model errors in simulations of the 1,2,3-trimethylbenzene - NO _x environmental chamber experiments.	284
Figure C-37	Plots of model errors in simulations of the 1,2,4-trimethylbenzene - NO _x environmental chamber experiments.	285
Figure C-38.	Plots of model errors in simulations of the 1,3,5-trimethylbenzene and 1,3,5-trimethylbenzene + $CO - NO_x$ environmental chamber experiments	286
Figure C-39	Plots of experimental and calculated environmental chamber reactivity results for 1,2,3-, 1,2,4- and 1,3,4-trimethylbenzenes.	

Figure C-40.	Plots of model errors in simulations of the naphthalene, 2,3-dimethylnaphthalene, and tetralin - NO_x environmental chamber experiments.	288
Figure C-41.	Plots of model errors in simulations of the acetylene - NO_x environmental chamber experiments.	289
Figure C-42.	Plots of experimental and calculated environmental chamber reactivity results for acetylene.	290
Figure C-43.	Plots of experimental and calculated environmental chamber reactivity results for methanol and ethanol.	. 291
Figure C-44.	Plots of experimental and calculated environmental chamber reactivity results for isopropyl alcohol.	292
Figure C-45.	Plots of experimental and calculated environmental chamber reactivity results for t- butyl alcohol.	293
Figure C-46.	Plots of experimental and calculated environmental chamber reactivity results for 1-, 2-, and 3-octanol.	294
Figure C-47.	Plots of experimental and calculated environmental chamber reactivity results for ethylene glycol.	295
Figure C-48.	Plots of experimental and calculated environmental chamber reactivity results for propylene glycol	296
Figure C-49.	Plots of experimental and calculated environmental chamber reactivity results for dimethyl ether and diethyl ether.	. 297
Figure C-50.	Plots of experimental and calculated environmental chamber reactivity results for methyl t-butyl ether.	298
Figure C-51.	Plots of experimental and calculated environmental chamber reactivity results for 1- methoxy-2-propanol	299
Figure C-52.	Plots of experimental and calculated environmental chamber reactivity results for 2- ethoxyethanol and 2-(2-ethoxyethoxy) ethanol (DGEE).	300
Figure C-53.	Plots of experimental and calculated environmental chamber reactivity results for 2- butoxyethanol.	301
Figure C-54.	Plots of experimental and calculated environmental chamber reactivity results for 2- (2-butoxyethoxy)-ethanol	302
Figure C-55.	Plots of experimental and calculated environmental chamber reactivity results for methyl acetate.	303
Figure C-56.	Plots of experimental and calculated environmental chamber reactivity results for ethyl acetate	304
Figure C-57.	Plots of experimental and calculated environmental chamber reactivity results for isopropyl and t-butyl acetates	305
Figure C-58.	Plots of experimental and calculated environmental chamber reactivity results for methyl isobutyrate	
Figure C-59.	Plots of experimental and calculated environmental chamber reactivity results for methyl pivalate.	

Figure C-60. Plots of experimental and calculated environmental chamber reactivity results for n- butyl acetate.	308
Figure C-61. Plots of experimental and calculated environmental chamber reactivity results for dimethyl carbonate and methyl isopropyl carbonate	309
Figure C-62. Plots of experimental and calculated environmental chamber reactivity results for propylene carbonate.	310
Figure C-63. Plots of experimental and calculated environmental chamber reactivity results for 1- methoxy-2-propyl acetate	311
Figure C-64. Plots of experimental and calculated environmental chamber reactivity results for dimethyl succinate and dimethyl glutarate	312
Figure C-65. Plots of experimental and calculated environmental chamber reactivity results for the Texanol® isomers.	313
Figure C-66. Plots of model errors in simulations of the furan - NO _x environmental chamber experiments.	314
Figure C-67. Plots of model errors in simulations of the methylfuran - NO _x environmental chamber experiments.	315
Figure C-68. Plots of model errors in simulations of the benzyl alcohol and benzyl alcohol + CO - NO _x environmental chamber experiments.	316
Figure C-69. Plots of experimental and calculated environmental chamber reactivity results for benzyl alcohol.	317
Figure C-70. Plots of model errors in simulations of the formaldehyde - NO _x environmental chamber experiments.	318
Figure C-71. Plots of experimental and calculated environmental chamber reactivity results for formaldehyde.	319
Figure C-72. Plots of model errors in simulations of the acetaldehyde - NO _x environmental chamber experiments.	320
Figure C-73. Plots of experimental and calculated environmental chamber reactivity results for acetaldehyde.	321
Figure C-74. Plots of model errors in simulations of the acrolein and methacrolein (MA) - NO _x environmental chamber experiments.	322
Figure C-75. Plots of experimental and calculated environmental chamber reactivity results for benzaldehyde	323
Figure C-76. Plots of model errors in simulations of the acetone - NO _x environmental chamber experiments.	324
Figure C-77. Plots of experimental and calculated environmental chamber reactivity results for acetone.	325
Figure C-78. Plots of model errors in simulations of the methyl ethyl ketone (MEK), 2-pentanone (MPK) and 2-heptanone - NO _x environmental chamber experiments.	326
Figure C-79. Plots of experimental and calculated environmental chamber reactivity results for methyl ethyl ketone.	

Figure C-80	Plots of experimental and calculated environmental chamber reactivity results for 2-pentanone.	328
Figure C-81	Plots of experimental and calculated environmental chamber reactivity results for 4- methyl-2-pentanone and 2-heptanone.	329
Figure C-82	Plots of experimental and calculated environmental chamber reactivity results for cyclohexanone	330
Figure C-83	Plots of model errors in simulations of the methyl vinyl ketone - NO _x environmental chamber experiments.	331
Figure C-84	Plots of experimental and calculated $\Delta([O_3]-[NO])$, cresol, and PAN concentrations in the cresol - NO _x environmental chamber experiments	332
Figure C-85	Plots of experimental and calculated environmental chamber reactivity results for m- cresol.	332
Figure C-86	Plots of experimental and calculated environmental chamber reactivity results for para toluene isocyanate.	333
Figure C-87.	Plots of experimental and calculated environmental chamber reactivity results for 2,4-toluene diisocyanate (TDI1) and 2,6-toluene diisocyanate (TDI2).	334
Figure C-88	Plots of experimental and calculated environmental chamber reactivity results for n- methyl-2-pyrrolidone.	335
Figure C-89	Plots of experimental and calculated environmental chamber reactivity results for n- propyl bromide and n-butyl bromide.	336
Figure C-90	Plots of experimental and calculated environmental chamber reactivity results for trichloroethylene.	337
Figure C-91	Plots of model errors in simulations of the 1,3-dichloropropene and 1,3- dichloropropene + n-butane - NO_x environmental chamber experiments	338
Figure C-92.	Plots of experimental and calculated environmental chamber reactivity results for the 1,3-dichloropropenes.	339
Figure C-93	Plots of experimental and calculated environmental chamber reactivity results for 2- (chloromethyl)-3-chloro-propene	339
Figure C-94	Plots of model errors in simulations of the chloropicrin (CP) – alkane - NO_x and the chlorine + alkane - NO_x experiments.	340
Figure C-95	Plots of experimental and calculated environmental chamber reactivity results for chloropicrin.	341
Figure C-96	Plots of experimental and calculated environmental chamber reactivity results for chlorine. Note that chlorine was added to the "base case" experiment after four hours of irradiation.	341
Figure C-97.	Plots of experimental and calculated environmental chamber reactivity results for hexamethyldisiloxane, d4 cyclosiloxane, and hydroxymethyldisiloxane.	342
Figure C-98	Plots of experimental and calculated environmental chamber reactivity results for carbon disulfide and methyl isothiocyanate.	343

Figure C-99. Plots of experimental and calculated O ₃ , NO, DMSO and formaldehyde in the dimethyl sulfoxide - NO _x environmental chamber experiments	344
Figure C-100. Plots of experimental and calculated environmental chamber reactivity results for dimethyl sulfoxide	344
Figure C-101. Plots of experimental and calculated environmental chamber reactivity results for s-ethyl dipropylthiocarbamate (EPTC)	345
Figure C-102. Plots of experimental and calculated environmental chamber reactivity results for the mineral spirits samples studied for Safetey-Kleen (Carter et al, 1997e)	346
Figure C-103. Plots of experimental and calculated environmental chamber reactivity results for Exxon Exxol® D95 Fluid and Exxon Isopar® M Fluid studied for ExxonMobil (Carter et al, 2000e)	347
Figure C-104. Plots of experimental and calculated environmental chamber reactivity results for oxo-decyl Acetate fluid studied for ExxonMobil (Carter et al, 2000e)	348
Figure C-105. Plots of experimental and calculated environmental chamber reactivity results for VMP Naphtha sample studied by Carter and Malkina (2005) and the Kerosene sample studied by Carter and Malkina (2007)	349
 Figure C-106. Plots of experimental and calculated environmental chamber reactivity results for the dearomatized alkanes mixed, predominately C₁₀-C₁₂ (ASTM-1C), synthetic isoparaffinic alkane mixture, predominately C₁₀-C₁₂ (ASTM-3C1), Reduced Aromatics Mineral Spirits (ASTM-1B), and Regular mineral spirits (ASTM-1A) solvents studied by Carter and Malkina (2005). 	350
Figure C-107. Plots of experimental and calculated environmental chamber reactivity results for the aromatic-100 solvent studied by Carter and Malkina (2005)	351

EXECUTIVE SUMMARY

Background

Airshed models are essential for the development of effective control strategies for reducing photochemical air pollution because they provide the only available scientific basis for making quantitative estimates of changes in air quality resulting from changes in emissions. The chemical mechanism is an important component of the model that represents the processes by which emitted volatile organic compound (VOC) pollutants and oxides of nitrogen (NO_x) react to form secondary pollutants such as ozone (O₃) and other oxidants. If the mechanism is incorrect or incomplete in significant respects, then the model's predictions of secondary pollutant formation may also be incorrect, and its use might result in implementation of inappropriate or even counter-productive air pollution control strategies.

One airshed model application where the accuracy of the chemical mechanism is important is the calculation of reactivity scales that measure relative impacts of different types of VOCs on ozone formation. VOCs differ significantly in their impacts on O_3 formation, and regulations that take this into account are potentially much more cost-effective than those that regulate all VOCs equally. In view of this, several VOC regulations implemented (or being considered) in California take reactivity into account. The current California regulations use the Maximum Incremental Reactivity (MIR) scale calculated using the SAPRC-99 chemical mechanism.

The SAPRC-99 mechanism includes representations of atmospheric reactions of almost 780 types of VOCs for reactivity assessment, and is widely used in other airshed modeling applications for research and regulatory applications. Although this represented the state of the art at the time it was developed, since then there has been continued progress in basic atmospheric chemistry, and new information has become available concerning the reactions and O₃ impacts of many individual VOCs. In addition, the California Air Resources Board (CARB) is obligated to update the reactivity scales used in its regulations approximately every three years so they reflect the current state of the science. Since the mechanism was developed in 1999, updates to the mechanism and the reactivity scale are now due.

Another reason for updating the SAPRC mechanism is to make it more suitable for prediction of secondary particulate matter (PM), which is another air quality issue of concern. SAPRC-99, like most other mechanisms used in current airshed models, incorporates simplifications and approximations that may be appropriate for O_3 modeling, but that restricts its capability to represent how secondary organic aerosol (SOA) formation is affected by chemical conditions. This needs to be addressed.

In view of this, the CARB funded us to provide an update to the SAPRC-99 mechanism used for modeling and VOC reactivity assessment, and to provide some needed improvements and enhancements. This report documents this mechanism, its evaluation against available environmental chamber data, and the updated reactivity scales that were developed.

Accomplishments

The major accomplishment of this project is the development of the SAPRC-07 chemical mechanism and its associated reactivity scales, which are documented in this report. Specific accomplishments are summarized as follows.

<u>Base mechanism updated</u>. All the reactions and rate constants in the mechanism have been reviewed based on results of current evaluations, and updated as needed. Most of the rate constant changes were relatively small, but a few errors were found and corrected and some potentially significant changes occurred. These have been assessed in the evaluations against chamber data.

<u>Aromatics mechanisms reformulated</u>. The mechanisms for the aromatic ring fragmentation reactions were reformulated to be more consistent with estimated explicit mechanisms, and to give predictions that are somewhat more consistent with available data. However, although an improvement over that used in SAPRC-99, the updated mechanism is still simplified in many respects, and is still not completely consistent with all of the available data

<u>Chlorine chemistry added</u>. A representation of chlorine chemistry has been added to the mechanism as an optional capability. In addition to improving the ability of airshed models to simulate air quality in regions impacted by chlorine emissions, the representation of chlorine chemistry has resulted in reduced uncertainties in reactivity estimates for chlorinated VOCs.

<u>Capability for adaptation to SOA predictions improved</u>. The method that the mechanism used to represent the reactions of peroxy radicals was reformulated so that effects of changes in NO_x conditions on organic product formation can be more accurately represented. Because development of SOA mechanisms was beyond the scope of this project, the current mechanism does not fully take advantage of this capability, but it provides a framework upon which improved SOA mechanisms can be developed.

<u>Mechanisms for many types of VOCs added or improved</u>. The number of types of VOCs for which reactivity estimates have been made has been increased by over 20%, and the methods used to estimate mechanisms for a number of compounds were improved. This has involved enhancements of the capabilities of the mechanism estimation and generation system that is used to derive many of the mechanisms, and deriving estimated mechanisms for new classes of VOCs. A few errors found in the SAPRC-99 mechanism for some VOCs were corrected.

<u>Updated mechanism evaluated against chamber experiments</u>. The updated mechanism was comprehensively evaluated by comparing predictions with results of all environmental chamber experiments used for SAPRC-99 evaluation, plus the results of more recent UCR experiments, and experiments in other chambers. The results are summarized below.

<u>Reactivity scales updated</u>. The updated mechanism used to calculate MIR and other reactivity scales for all the \sim 1100 types of VOCs that are currently represented. Uncertainty classifications were also updated as part of this work. It is recommended that these be used to supercede the reactivity values distributed previously.

The mechanism developed in this project was implemented for the box model calculations used for reactivity scale calculations, and the data files used in this implementation can serve as the basis for implementing in more comprehensive airshed models such as CMAQ or CAMx. The data files are being made available at the project web site at http://www.cert.ucr.edu/~carter/SAPRC.

Results

<u>Evaluation Results</u>. In general, the performance of the updated mechanism in simulating the available environmental chamber data for individual compounds was comparable to SAPRC-99, though there were some differences. Some uncertain parameters for some compounds that were adjusted to fit the data for SAPRC-99 had to be re-adjusted for this mechanism. The updated aromatic mechanism simulated most of the experiments about as well as SAPRC-99, but some discrepancies observed with the previous

version were reduced. Model performance was improved in simulating data for some compounds whose mechanisms were not changed, but biases were slightly increased with others. This is attributed to changes in the base mechanism, but the specific causes have not been determined.

One area of potential concern is that the mechanism update caused a slight increase in overall biases in model simulations of experiments with mixtures of VOCs. These changes are small compared to the $\pm 30\%$ variability of the fits overall – which is less than the average biases – but because of the large number of such experiments (>1500 total) it may be statistically significant. The mechanism update also did not solve the problem, noted previously for other mechanisms, of underpredicting O₃ formation and NO oxidation in ambient surrogate - NO_x experiments carried out at relatively low NO_x levels in the new UCR EPA chamber. These biases cannot be attributed to problems with individual VOCs, whose experiments are generally reasonably well simulated.

<u>Preliminary assessment of impacts of updates on predictions of ambient ozone</u>. Results of box model simulations of 1-day urban scenarios used for the reactivity scales indicate that the mechanism update caused changes in maximum ozone concentrations ranging from a ~10% decrease to a ~5% increase, with the predicted O₃ decreasing by about 5% on average. The largest increase appears at the lower ROG/NO_x ratios, but other factors appear to be equally important. However, the scenarios used in the reactivity assessment calculations are highly simplified representations of ambient conditions, and comprehensive models are needed to fully assess the impacts of this update on ambient ozone and control strategy predictions.

<u>Reactivity Scale Update</u>. For most VOCs, the reactivity scale update did significantly affect the reactivity values, with the average change in relative MIR values for the VOCs on the previous scales, being on the order of 10%. However, the MIR value changed by more than 5% for 56% of the VOCs given in the previous tabulation. The MIR change was less than 30% for approximately 93% of these VOCs, but 35 VOCs had changes greater than 35% and 5 VOCs had changes greater than a factor of 2. The latter consisted of halogenated compounds and one compound where a rate constant error was corrected.

Recommendations

Although the accomplishments of this project were significant, there were some objectives of this project that could not be met within the available time and resource, and there are other areas where additional work is recommended. These are summarized below.

<u>Aromatics Mechanisms</u>. Although the aromatics mechanisms developed in this work represent an improvement, problems remain and additional work is needed. Work was begun during this project in developing a more explicit aromatics mechanism, and new environmental chamber data useful for this effort was obtained. Work in this area needs to continue.

<u>Chlorine and Halogen Mechanisms</u>. Uncertainties remain in the mechanisms of halogenated compounds. Estimation methods need to be developed for reactions of halogen-containing radicals, and reactivities of halogenated oxidation products need to be assessed. Reactivity data are available for only a limited number of such compounds, and the available data indicates problems that need to be addressed. Mechanisms for bromine chemistry need to be developed.

<u>Mechanism Generation System</u>. An important component of the current mechanism is the mechanism generation and estimation system that is used to derive the mechanisms for most of the non-aromatic VOCs that are represented. However, because of time constraints we were unable to update most of the estimation methods incorporated in the system, except for the initial VOC rate constants and those

related to chlorine chemistry. This needs to be done. The capability of the system needs to be enhanced to more reliably estimate mechanisms for additional classes of VOCs and intermediates, such as halogenated radicals, aromatics, and aromatic products. This will make it valuable for future mechanism improvements and reactivity scale updates. Finally, the system needs to be undergo peer review and be documented in the peer-reviewed literature.

Adaptation to SOA Predictions. Although the capability of the mechanism for improved SOA predictions has been enhanced, the potential of this capability has not been exploited. Recommendations in this regard include adding new species to the mechanism to represent low volatility products, implementing methods in the mechanism generation system to estimate volatility and incorporate them in the mechanisms so derived, and evaluating the predictions against SOA formation measured in chamber experiments.

<u>Mechanism Performance Issues</u>. The reason that the mechanism has biases in simulations of mixture experiments, while simulating single compound experiments reasonably well, needs to be investigated. This is necessary to assess the implications on ambient simulations of the biases in the simulations of the mixture experiments that were found, and for developing methods to reduce these biases. The reason for the relatively poor performance of the mechanisms in simulating the University of North Carolina outdoor chamber database also needs to be investigated. Although existing tools involved in sensitivity, uncertainty, and process analysis may be useful, new analysis methods probably need to be developed. This is an area where original research is needed.

<u>Mechanism Evaluation Database</u>. Although the database of chamber experiments useful for mechanism evaluation is very extensive and comprehensive in some respects, there are gaps and problems that need to be addressed. There are a number of classes of compounds, such as amines, where reactivity chamber data are needed to reduce mechanism uncertainties. Incremental reactivity experiments need to be developed that are more sensitive to reactions of organic oxidation products, which affect predicted reactivities in ambient scenarios much more than in chamber experiments. The current chamber dataset is not adequate for evaluating effects of temperature on mechanism performance. Experiments are needed for testing mechanisms for predictions of SOA formation, particularly under lower pollutant conditions more representative of ambient conditions than are most PM chamber data.

<u>Mechanism Condensation</u>. One of the objectives of this project that was not accomplished was to develop a condensed version of the mechanism to serve as an alternative to CB4/CB05 for modeling applications where computer speed is more important than chemical detail. This still needs to be done.

<u>Reactivity Scenarios</u>. The scenarios used for deriving the reactivity scales developed in this work are poorly documented, oversimplified, and do not represent current ambient conditions. Evaluations carried out by the Reactivity Research Working Group (RRWG) indicate that this methodology could be improved in a number of respects, particularly the scenarios and modeling methods. This update is way overdue, and may result in changes in relative reactivity values that are greater than those resulting from updates to the mechanism.

<u>Next Mechanism Update</u>. The CARB is still committed to updating its regulatory reactivity scale on a periodic basis. This will obviously need to include updated reactivity scenarios, as indicated above. Another problem is that the developer of the SAPRC mechanisms and the MIR scale is now semi-retired, and may be completely retired by the time the next update is needed, and it is unclear who will be carrying out this work in the future. Funding agencies need to show an interest in providing support for this type of mechanism development on a sufficiently consistent basis that it will attract younger researchers into this field. As it is now, support for mechanism development is relatively limited, and not of the type needed for the long-term commitment that this type or research requires.

INTRODUCTION

Airshed models are essential for the development of effective control strategies for reducing photochemical air pollution because they provide the only available scientific basis for making quantitative estimates of changes in air quality resulting from changes in emissions. The chemical mechanism is the portion of the model that represents the processes by which emitted primary pollutants, such as volatile organic compounds (VOCs) and oxides of nitrogen (NO_x), interact in the gas phase to form secondary pollutants such as ozone (O_3) and other oxidants. This is an important component of airshed models because if the mechanism is incorrect or incomplete in significant respects, then the model's predictions of secondary pollutant formation may also be incorrect, and its use might result in implementation of inappropriate or even counter-productive air pollution control strategies.

One airshed model application where the accuracy of the chemical mechanism is particularly important is the assessment or implementation of control strategies to encourage use of VOCs that have lower impacts on ozone or other secondary pollutant formation than VOCs that are currently emitted. Such strategies require a means to quantify the impacts, or "reactivities" of the VOCs with respect to O₃ or other measures of air quality. There are several examples of control strategies where accurate O₃ reactivity estimates are important. In the California Air Resources Board (CARB)'s "Low Emissions Vehicle/Clean Fuels" regulations, "reactivity adjustment factors" are used to place exhaust emissions standards for alternatively-fueled vehicles on an equal ozone impact basis as those for vehicles using conventional gasoline (CARB, 1993). More recently, the CARB implemented reactivity-based regulations for aerosol coatings (CARB, 2000), and is considering expanding such regulations to other types of stationary sources (e.g., CARB, 2006, 2007). In addition, the EPA has used O₃ impacts of VOCs calculated for various environments among the factors they consider when evaluating proposals to exempt various compounds from controls as ozone precursors (Dimitriades, 1999).

The MIR scale initially adopted in the CARB vehicle regulation was calculated using the SAPRC-90 chemical mechanism (Carter, 1990), but it has since been recalculated using an updated version of this mechanism, designated SAPRC-99 (Carter, 2000, 2003a). This mechanism has assigned or estimated mechanisms for over 500 types of VOCs. Although other state-of-the-art mechanisms are available for airshed model applications (e.g., Stockwell et al, 1997; Yarwood et al, 2005, Jenkin et al, 2003; Saunders et al, 2003), the SAPRC mechanisms were used for this purpose because they are the only mechanisms that represent a large number of VOCs that was comprehensively evaluated against environmental chamber data. However, although the SAPRC-99 mechanism represented the state of the art at the time it was developed, since then there has been continued progress in basic atmospheric chemistry, and new information has become available concerning the reactions and O₃ impacts of many individual VOCs. In addition, the CARB is obligated to update the reactivity scales used in its regulations approximately every three years so they reflect the current state of the science. Since the last update was made in 2003 (Carter, 2003a), updates to the scale are now due.

In addition to calculation of reactivity scales for regulatory applications, a condensed version of the SAPRC-99 mechanism (Carter, 2000b) is widely used in comprehensive airshed models for prediction of effects of emissions on secondary pollutant formation in regional and urban atmospheres. Such regional models are required for many research and regulatory applications, so they should represent the current state of the science. In the United States, the two alternative mechanisms most generally used in comprehensive airshed models are the Carbon Bond 4 (CB4) (Gery et al, 1988) and the SAPRC-99 mechanism, and the two mechanisms have been found to give quite different predictions in some cases. The use of CB4 is preferred for many model applications because of it compact nature and because it is more computationally efficient, but SAPRC-99 is preferred in applications where chemical accuracy is a

priority because it is more chemically detailed and more comprehensively evaluated against available environmental chamber data. CB4 has recently been updated to "Carbon Bond 05" (CB05) (Yarwood et al, 2005; Sarwar et al, 2007), and this is now being implemented in such models. Therefore, SAPRC-99 needs to be updated so it can continue to be a viable alternative to the Carbon Bond mechanisms for applications where chemical accuracy is a priority.

Another reason for updating the SAPRC mechanism is to make it more suitable for prediction of secondary particulate matter (PM). Fine particulate matter pollution an important issue because of the major health impacts it is believed to cause, and secondary PM is a major contribution to this problem. The formation of secondary PM is even more complex and incompletely understood than the formation of ozone. Models for prediction of secondary PM have appended aerosol models to gas-phase mechanisms such as SAPRC-99 and CB4, but the treatment is necessarily parameterized and approximate because of the condensation approaches incorporated in these mechanisms. These approaches may be appropriate for ozone modeling, but are not necessarily appropriate for prediction of secondary organic aerosol. For example, such mechanism use lumped species to represent oxidation products based on their gas-phase reactivity, but without considerations of volatility, which is the major factor in secondary organic aerosol (SOA) formation. In addition, SAPRC-99, like CB4 and CB05, uses a condensed method to represent the many peroxy + peroxy radical reactions that does not readily permit models to represent how organic product distributions may change under very low NO_x conditions where these reactions are important. Recent data (e.g., Song et al, 2005) indicate that, at least for aromatics, secondary PM formation may be much more dependent on NO_x conditions than represented in current models. The condensation methods used in current mechanisms need to be modified to be more suitably adapted for models for PM prediction

Based on these considerations, the California Air Resources Board funded us to develop and document an updated version of the SAPRC mechanism, and use it to derive updated MIR and other VOC ozone reactivity scales. The specific objectives of the project were as follows:

- Update rate constants and reactions to current state of science.
- Improve mechanisms for aromatics to incorporate new data and improve performance in simulating available chamber data.
- Conduct environmental chamber experiments as appropriate to support this effort.
- Add chlorine chemistry, to support modeling areas impacted by chlorine emissions and also calculating reactivities of chlorinated organics.
- Update and enhance the mechanism generation system used to derive the mechanisms for most of the VOCs (Carter, 2000a). This includes updating the estimation methods and assignments as needed, and also enhancing the capabilities of the system, e.g., to support generating explicit mechanisms for aromatics and chlorine atom reactions;
- Improve capability of the mechanism to be adapted to secondary PM models
- Increase the number of VOC mechanisms to include more compounds present in emissions inventories or otherwise of interest to the CARB.
- Develop new condensed mechanisms from the detailed version (including a highly condensed version as an alternative to CB4).
- Make the mechanism available for implementation in airshed models
- Calculate updated reactivity scales and update associated uncertainty classifications.

The major accomplishments of this project are the development of a completely updated version of SAPRC-99, which is designated SAPRC-07¹, and the update of the associated MIR and other reactivity scales, and their uncertainty classifications. The bulk of this report consists of the documentation of this mechanism and its evaluation, and the reactivity scales. The final section of this report includes a summary of the accomplishments of this project, the objectives that were not fully addressed, recommendations for future research.

¹ SAPRC stands for "Statewide Air Pollution Research Center", which is the unit at the University of California at Riverside where the SAPRC mechanisms were initially developed. This unit has since been renamed to "Air Pollution Research Center" (APRC), so strictly speaking this acronym is no longer meaningful. However, this designation for these mechanisms is retained for continuity.

MECHANISM DOCUMENTATION

The major components of the SAPRC mechanisms are the <u>base mechanism</u> used to represent the reactions of the inorganic reactants and the common organic oxidation products and radicals, the <u>representation of the reactions of the individual VOCs</u>, the <u>lumped mechanism</u> used for complex mixtures in airshed models, and the <u>emissions assignments</u> necessary for implementing the mechanism in airshed models. The general structure of this mechanism is essentially the same as that for SAPRC-99 mechanism documented by Carter (2000a), except that in this case chlorine chemistry is added and can be incorporated in the base and lumped mechanisms as an option, and is incorporated in representations and reactivity calculations for halogenated VOCs as needed. Each of these components, and their updates relative to SAPRC-99 are discussed in this section of this report.

Reference is made to the comprehensive documentation of the SAPRC-99 mechanism (Carter, 2000a) for documentation of the features of the mechanism that were retained in this version, so that document must be considered an integral part of the documentation of this mechanism. Appendices to the report include the tabulations or data plots that are too large to include in the main body of the text, and additional information, such as complete listings of the mechanisms of the over 700 types of VOCs that are explicitly represented, is available in electronic form at the SAPRC mechanism website at http://www.cert.ucr.edu/~carter/SAPRC.

Base Mechanism

The base mechanism is the portion of the mechanism that represents the reactions of the inorganic species, the common organic products, and the intermediate radicals leading to these products, including those formed from the initial reactions of the represented VOCs not in the base mechanism. Most of the VOCs that can be separately represented are not in the base mechanism, but can be added to the mechanism, either as explicit reactions for individual VOCs or as lumped model species whose parameters are derived from the mixture of detailed model species they represent, as needed in the model application. However, a few VOCs are represented explicitly and incorporated in the base mechanism, either because they are also common organic oxidation products that are represented explicitly, or are sufficiently important in emissions inventories and have sufficiently different mechanisms than most other VOCs that representation with lumped model species is inappropriate. These include formaldehyde, acetaldehyde, acetone, ethylene, isoprene, and (new to this version) benzene and acetylene. This portion of the mechanism is discussed in this section.

Listing of Standard Base Mechanism and Summary of Changes

The "Standard Base Mechanism" is the portion of the base mechanism excluding the optional additional reactions used to represent chlorine chemistry, and is the portion that is directly comparable to the SAPRC-99 base mechanism. Table A-1 in Appendix A gives the list of model species used in the standard base SAPRC-07 mechanism. These include the inorganic reactants, common reactive organic product species, chemical operators used to represent peroxy radical reactions (discussed below), and explicitly represented primary organics. Except as discussed below, the species used are the same as in the base SAPRC-99, though some model species have been renamed to be more compatible with some airshed model software systems. The changes, and additions, are as follows:

• The set of lumped peroxy radical species and chemical operators was changed because as discussed in the "Project Summary" section, above, a different method was used to represent peroxy radical reactions. SAPRC-99 used three active chemical operators (RO2-R., RO2-N., and

R2O2.) to represent the effects of peroxy radical reactions on NO_x and organic nitrates. The updated mechanism uses two active chemical operators (RO2C and RO2XC) to represent the effects of peroxy radical reactions on NO_x and 34 steady-state operators to represent the effects on formation of organic products (not counting the 3 used in the added chlorine mechanism).

Two additional model species were added to represent the reactions of the higher hydroperoxides that were previously lumped with one generic hydroperoxide species in SAPRC-99. These higher hydroperoxides are expected to have different reactivities and SOA formation potentials than propyl hydroperoxide, which was used as the basis for the single generic hydroperoxide in SAPRC-99.

- Although three active model species are still used to represent the reactions of the unsaturated aromatic ring fragmentation products, the types of compounds they represent have been changed. This is discussed in conjunction with the discussion of the revised aromatic mechanisms, below.
- The reactions of formic acid, acetic acid, and the lumped higher organic acids were added to the mechanism. These species were in SAPRC-99 as inert tracers, but their reactions with OH radicals were added to this mechanism because they may be non-negligible loss processes in some regional modeling applications.
- Acetylene and benzene are now represented explicitly in this mechanism. This is because both compounds are relatively important in emissions inventories, their reactivities are quite different than the other compounds with which they previously were lumped (monoalkylbenzenes and low reactivity alkanes, respectively), and are not well represented by other species used in the lumped mechanism. In addition, explicit simulations of benzene are of interest for toxics modeling, and acetylene can provide a useful tracer for vehicle emissions.

Although the objective of this update was to provide a mechanism with similar or, if appropriate, greater level of detail as SAPRC-99, a few SAPRC-99 model species were judged to be unnecessary and were removed from this version. These are as follows.

- Phenol was removed from the mechanism because it is important only in the oxidation of benzene, and representing it by the lumped cresol species (CRES) did not significantly affect results of simulations of benzene, whose mechanism is very uncertain in any case.
- The SAPRC-99 model species BZNO2-O, used in the mechanism for the reaction of NO₃ with lumped nitrophenols, was removed. It was found that representing it with the phenoxy model species used in the cresol mechanism gave model simulations that were essentially the same, especially considering the large uncertainty in the nitrophenol and cresol mechanisms.
- The SAPRC-99 model species CCO-OOH and RCO-OOH, used to represent various peroxy acids formed in the reactions of acyl peroxy radicals with HO₂, were removed. These are represented by the reactions of the corresponding acid model species. It was judged that separate representation of these species was not necessary, though this could be changed in future versions of the mechanism if desired.

The reactions and rate parameters used in the base mechanism are given in Table A-2 in Appendix A, and Table A-3 gives the absorption cross sections and quantum yields used for the photolysis reactions listed in this table. Footnotes to Table A-2 indicate the source of the rate constants and mechanisms used. As indicated there, most of the updated rate constants are based on results of the IUPAC (2006) and NASA (2006) evaluations, though a number of other sources were also used as the basis for the updates. The major changes to the inorganic and common organic radical and product mechanisms are discussed further below. The changes to the mechanisms for the explicitly represented species are discussed later in conjunction with the mechanisms for the other individual VOCs.

Table 1 shows the changes in rate constants or atmospheric photolysis rates for this version of the base mechanism compared to SAPRC-99, for the cases where the rate constants or photolysis rates were changed by more than 5%. Reactions used to represent unsaturated aromatic ring fragmentation products, or reactions of chemical operators used to represent peroxy radical reactions are not shown because the representations are not comparable on a reaction-by-reaction basis; these are discussed below or later in this report. Specific changes of potential interest are as follows.

- The most important single change to the base mechanism may be the ~14% increase in the rate constant for the OH + NO₂ reaction, based on the results of the recent NASA (2006) evaluation. This affected the mechanism evaluation against the chamber experiments because it required rederiving some chamber effects parameters and also some uncertain mechanistic parameters derived to fit chamber data. It is also expected to result in somewhat lower O₃ predictions in ambient simulations, though this may be offset somewhat by the changes in the parameters adjusted to fit chamber data.
- The ~7% increase in the NO₂ photolysis rate under atmospheric conditions has no effect on NO₂ photolysis rates used in chamber simulations because all photolysis rates are normalized to measured NO₂ photolysis rates. However, rates of other photolysis reactions in chamber simulations will decrease accordingly.
- There was a relatively large increase in the calculated atmospheric photolysis rates for the αdicarbonyl aromatic ring fragmentation products. However, this will not result in increases in calculated reactivities of aromatics because of changes that were made to the representation of the other reactive aromatic fragmentation products, discussed later in this report.
- The ~30% increase in the calculated photolysis rates for methacrolein and the model species used to represent C₅ aldehyde products formed from isoprene did not seem to have a significant effect on simulations of isoprene chamber experiments or calculations of the atmospheric reactivity of this important biogenic compound. Despite the relatively large decrease in the peroxy + HO₂ rate constant, this reaction is still calculated to be the major loss process for peroxy radicals competing with reaction with NO under low NO_x conditions.
- The photolysis of PAN was added to the mechanism at the request of Deborah Luecken of the EPA. Although not important in urban simulations, this reaction may be important under low temperature conditions such as occur at higher altitudes.
- New information available concerning the reactions of nitrophenols indicates that the major atmospheric loss processes are photolysis and reactions with OH (see footnotes for these reactions on Table A-2). The speculative reaction of nitrophenols with NO₃ was deleted, though it may still occur to some extent.
- As discussed below, the mechanism for PROD2 is based on mechanism for various C₅-C₉ ketones. The updated mechanism gives better simulations of incremental reactivity environmental chamber experiments for higher ketones if lower photolysis rates for higher ketones are assumed (see discussion of mechanisms of individual VOCs and the evaluation against chamber experiments later in this report). The overall quantum yield for photolyses of C₇₊ ketones are set to a sufficiently low value that photolysis is unimportant. This is reflected in the average overall quantum yield used for PROD2.
- As indicated above, several model species were removed and the base mechanism now explicitly represents the reactions of some additional compounds. These changes should have relatively small effects on most simulations except that atmospheric simulations will now simulate these species explicitly, rather than ignoring their reactions (as with the acids) or lumping them with other compounds. Note that this change does not, by itself, affect reactivity calculations for these compounds because the compound of interest (or the compound used to represent them if the "lumped molecule" approach is used) is always represented explicitly in reactivity calculations.

Rate constan SAPRC-07	nt or photolysi SAPRC-99	is rate [a] Change	Reaction [b]	Notes [c]
7.23e-1	6.69e-1	8%	NO2 + HV = NO + O3P	1
1.64e-12	2.45e-12	-33%	O3P + NO = NO2	
1.03e-11	9.70e-12	6%	O3P + NO2 = NO + O2	
3.24e-12	1.79e-12	81%	O3P + NO2 = NO3	2
2.02e-14	1.87e-14	8%	O3 + NO = NO2 + O2	
1.24e-12	1.53e-12	-19%	NO2 + NO3 = N2O5	
5.69e-2	6.74e-2	-16%	N2O5 = NO2 + NO3	
1.80e-39			N2O5 + H2O + H2O = #2 HNO3 + H2O	3
1.91e+0	1.59e+0	20%	NO3 + HV = NO + O2	
1.99e-10	2.20e-10	-10%	O1D + H2O = #2 OH	
3.28e-11	2.87e-11	14%	O1D + M = O3P + M	
1.14e-1	1.27e-1	-10%	HONO + HV = OH + NO	
-	1.60e-2		HONO + HV = HO2 + NO2	
5.95e-12	6.42e-12	-7%	OH + HONO = H2O + NO2	
1.05e-11	8.81e-12	19%	OH + NO2 = HNO3	1
2.28e-13	2.08e-13	10%	OH + CO = HO2 + CO2	
7.41e-14	6.78e-14	9%	OH + O3 = HO2 + O2	
8.85e-12	8.36e-12	6%	HO2 + NO = OH + NO2	
1.12e-12	1.36e-12	-18%	HO2 + NO2 = HNO4	
1.07e-1	9.61e-2	11%	HNO4 = HO2 + NO2	
5.42e-4	4.69e-4	16%	HNO4 + HV = Products	
4.61e-12	4.98e-12	-7%	HNO4 + OH = H2O + NO2 + O2	
1.69e-15	1.89e-15	-11%	HO2 + O3 = OH + #2 O2	
1.80e-12	1.70e-12	6%	HO2H + OH = HO2 + H2O	
4.65e-12 4.50e-13	5.12e-12	-9%	MEO2 + HO2 = COOH + O2 $MEO2 + HO2 = HCHO + O2 + H2O$	
4.30e-13 2.16e-13	2.61e-13	-17%	MEO2 + MEO2 = MEOH + HCHO + O2 $MEO2 + MEO2 = MEOH + HCHO + O2$	
1.31e-13	1.08e-13	-17/0 21%	$MEO2 + MEO2 = MEOH + HCHO + O2$ $MEO2 + MEO2 = #2 \{HCHO + HO2\}$	
7.63e-12	1.45e-11	-47%	Peroxy + HO2 = Products	4
9.37e-12	1.43 c- 11 1.04 e- 11	-10%	MECO3 + NO2 = PAN	4
6.27e-4	7.04e-4	-11%	PAN = MECO3 + NO2	
6.12e-5	7.010	11/0	PAN + HV = Products	1
1.97e-11	2.12e-11	-7%	MECO3 + NO = MEO2 + CO2 + NO2	I
2.30e-12	4.00e-12	-43%	MECO3 + NO3 = Products	2,5
1.06e-11	9.53e-12	11%	MECO3 + MEO2 = Products	5
1.56e-11	7.50e-12	108%	MECO3 + Peroxy = Products	2,4,5
5.48e-4	5.90e-4	-7%	PAN2 = RCO3 + NO2	_, .,-
2.08e-11	2.78e-11	-25%	RCO3 + NO = Products	
7.63e-12	1.45e-11	-47%	BZO + HO2 = CRES	
	3.80e-11		BZNO2-O. + NO2 = inert products	6
	1.49e-11		BZNO2-O. + HO2 = NPHE	6
	1.00e-3		BZNO2-O. = NPHE	6
2.76e-3	2.32e-3	19%	HCHO + HV = #2 HO2 + CO	č
8.47e-12	9.19e-12	-8%	HCHO + OH = HO2 + CO + H2O	

Table 1.	Reactions where the rate constants or photolysis rates changed by more than 5% or that
	were added or removed in the standard base mechanism relative to SAPRC-99.

Table 1 (continued)

Rate constan SAPRC-07	nt or photolysi SAPRC-99	s rate [a] Change	Reaction [b]	Notes [c]
1.49e-11	1.57e-11	-6%	CCHO + OH = MECO3 + H2O	
6.74e-15	3.82e-15	76%	RCHO + NO3 = HNO3 + RCO3	
3.24e-5	4.16e-5	-22%	ACET + HV = Products	
1.69e-4	1.42e-4	19%	MEK + HV = Products	
6.78e-12	1.10e-11	-38%	ROOH + OH = Products	
3.18e-3	1.08e-3	193%	GLY + HV = HCHO + CO	
1.56e-2	1.10e-2	42%	MGLY + HV = HO2 + CO + MECO3	
2.67e-2	1.90e-2	41%	BACL + HV = #2 MECO3	
	2.63e-11		PHEN + OH = products	6
	3.78e-12		PHEN + NO3 = products	6
3.50e-12	-		NPHE + OH = BZO + XN	1
	3.78e-12		NPHE + NO3 = products	1
1.08e-3			NPHE + $HV = HONO + \#6 XC$	1
1.08e-2			NPHE + $HV = #6 XC + XN$	1
1.20e-11	1.29e-11	-7%	BALD + OH = BZCO3	
2.84e-11	3.35e-11	-15%	MACR + OH = Products	
1.28e-18	1.19e-18	8%	MACR + O3 = Products	
3.54e-15	4.76e-15	-26%	MACR + NO3 = Products	
1.97e-4	1.36e-4	45%	MACR + HV = Products	
1.99e-11	1.87e-11	6%	MVK + OH = Products	
5.36e-18	4.74e-18	13%	MVK + O3 = Products	
7.50e-5	6.97e-5	8%	MVK + HV = Products	
1.97e-4	1.36e-4	45%	IPRD + HV = Products	
4.69e-6	1.90e-5	-75%	PROD2 + HV = Products	1
7.20e-12	7.80e-12	-8%	RNO3 + OH = Products	
4.50e-13			HCOOH + OH = HO2 + CO2	7
7.26e-13			CCOOH + OH = products	7
1.20e-12			RCOOH + OH = products	7
1.64e-11	-		R6OOH + OH = products	7
3.94e-4	-		R6OOH + HV = products	7
1.08e-10	-		RAOOH + OH = products	7
3.94e-4			RAOOH + HV = products	7
7.56e-13			ACETYLEN + OH = products	7
1.16e-20			ACETYLEN + O3 = products	7
1.22e-12			BENZENE + OH = products	7

[a] Rate constants are for T=300°K and are in molecule, cm³ sec⁻¹ units. Photolysis rates are calculated for direct overhead sunlight based on the actinic fluxes used in the reactivity scale calculations (Carter, 1994a,b).

- [b] Reactions used to represent unsaturated aromatic ring fragmentation products, and reactions of chemical operators used to represent peroxy radical reactions, are not directly comparable in the two mechanisms. They are discussed separately later in this report.
- [c] Notes concerning changes for reaction. See also text and footnotes to Table A-2
 - 1 See text for a discussion of this change.
 - 2 This is a relatively minor process under most conditions of interest, so the change should not have a significant effect on most model predictions.

Table 1 (continued)

- 3 This reaction is added to represent the expected humidity dependence of this process.
- 4 "Peroxy" refers to the various model species used to represent various types of peroxy radicals or peroxy radical operators.
- 5 The same rate constants are used for all the higher acyl peroxy radical model species.
- 6 This model species was deleted. See text.
- 7 The reactions of these compounds were added to the base mechanism. See text.

Note that the discussion given above of expected effects of these changes on model simulations is based on expectations that have not, in most cases, been verified by actual model sensitivity calculations. Such sensitivity calculations would be useful to assess the effects of various changes, and help focus on areas where basic research may be useful.

Representation of Peroxy Radical Operators

Because of the large number of peroxy radicals that are involved even in condensed atmospheric chemistry mechanisms, it is generally not practical to represent the many possible peroxy + peroxy reactions explicitly, especially considering that under most conditions, especially conditions favorable for O_3 formation, most of these reactions are relatively unimportant. Even highly explicit mechanisms such as the MCM (Jenkin et al, 2003; Saunders et al, 2003) use an approximate method to represent the many peroxy + peroxy cross reactions involving a chemical operator representing the total peroxy radical concentration. The RADM-2 and RACM mechanisms (Stockwell et al, 1990, 1997) have separate peroxy radical species for each VOC or VOC product model species whose reactions form peroxy radicals, but neglect peroxy + peroxy reactions and model species involved even with the more approximate RADM-2 representation, SAPRC-99 represents methyl peroxy radicals explicitly, but uses a limited number of "chemical operators" to represent effects of peroxy radicals reactions on NO_x and radicals, and represents the organic products formed when higher peroxy radicals react with other peroxy radicals by those formed when they react with NO_x. The CB4/05 mechanisms use a similar, though somewhat more condensed approach.

Use of these condensed representations of peroxy radical reactions has been shown to have relatively little effects on predictions of O_3 formation and overall gas-phase reactivity because they involve no approximation when the major fate of peroxy radicals is reaction with NO₂ as is the case when O_3 formation occurs, and because they give reasonably good representations of how NO to NO_2 conversions, organic nitrate formation, and regeneration of radicals change when NO_x levels are reduced to the point where the competing peroxy + peroxy become non-negligible. However the representations incorporated in SAPRC-99 and CB4/05 do not represent the changes in organic oxidation products that occur when these peroxy + peroxy reactions become non-negligible, since they use the set of products formed in the peroxy + NO reaction as the surrogate for the generally different products formed in the competing reactions. The inability of this representation to represent the formation of hydroperoxides formed in the peroxy + HO₂ reaction is of particular concern, because these are predicted to be the major competing products formed under low NO_x conditions (e.g., see Carter, 2004), and as discussed above are believed to be important precursors to secondary organic aerosol (SOA) formation.

Therefore, the peroxy radical representation used in SAPRC-99 is not satisfactory for use of the mechanism for prediction of SOA formation, and for this reason was changed as part of this update. The peroxy radical operator method implemented in SAPRC-99 is described in the SAPRC-99 documentation (Carter, 2000a). Briefly, it involves the operator RO2-R. to represent the reactions converting NO to NO₂

forming HO₂, RO2-N. to represent reactions with NO forming organic nitrates, and R2O2. to represent extra NO to NO₂ conversions involved in multi-step peroxy radical reactions. Since it uses the set of products formed in the NO reaction to represent the products in the competing peroxy + peroxy reactions, it uses no additional model species for this purpose except for the inclusion of a generic "ROOH" species to represent reactions at the hydroperoxide group formed in the peroxy + HO₂ reaction (with the set of products formed in the NO reaction also being formed in the HO₂ reaction.)

The SAPRC-07 representation is similar in that operators are also used to represent the effects of peroxy radicals on NO_x , with "RO2C" representing NO to NO_2 conversions and "RO2XC" representing NO consumption that occurs in conjunction with nitrate formation, but uses separate chemical operator model species to represent the formation of radicals and oxidation products, and how they depend on which peroxy radical reactions are occurring. Three sets of chemical operators are used for this purpose: "xPROD" species are used to represent the formation of the alkoxy radical products resulting when the peroxy radical react with NO, NO_3 , and (in part) RO_2 ; "yPROD" species are used to represent the formation of organic nitrates with HO_2 or H-shift disproportion products formed when peroxy radicals react with acyl peroxy radicals or (in part) with RO_2 ; and "zRNO3" species are used to represent the formation of organic nitrates when peroxy radicals react with NO or the alkoxy radical formed (in part) in $RO_2 + RO_2$ reactions. The products formed in the reactions of these operators are summarized on Table 2. Table A-2 and footnotes to Table A-2 indicate how they are implemented in the model.

Table 2.				operators used to re-	present peroxy
	radical reactions in	the SAPRC-07	mechanism.		
-					

Reaction	<u>RO2C</u>	<u>RO2XC</u>	<u>xPROD</u>	<u>yROOH</u>	<u>zRNO3</u>
NO	- NO + NO ₂ [a]	- NO [a]	PROD		RNO3
NO ₃	- NO ₃ + NO ₂ [a]		PROD		
HO ₂				ROOH	
$RO_2 \rightarrow RO$			PROD		PROD2 + HO2 [b]
$\mathrm{RO}_2 \cdot \rightarrow \mathrm{prods}.$				MEK or PROD2 [c]	
$RC(O)O_2$ ·				MEK or PROD2 [c]	

[a] "-NO" or "-NO₃" means that the reaction consumes these reactions. If this is not shown, it means that the reaction should not consume any reactant other than the peroxy radical operator. For example, the reaction of RO2C with HO2 would be simulated as "RO2C + HO2 \rightarrow HO2".

- [b] This represents products formed from alkoxy radicals formed in the absence of NO_x that are not represented by xPROD model species because they are not used for the portions of the reactions that form organic nitrates in the presence of NO_x . The present version of the mechanism has only a single zRNO3 species, and uses PROD2 for this purpose. HO₂ is used to represent the radicals formed.
- [c] The model species used to represents the H-shift disproportion products depends on the size of molecules being represented by yROOH. For the operators forming the ROOH model species used for 4 or fewer carbons, MEK is used for these processes. For operators forming larger hydroperoxides (R6OOH or RAOOH), PROD2 is used.

Note that in this representation the total yield of RO2C or RO2C + RO2XC may be greater than unity in multi-step processes involving formation of secondary peroxy radicals that cause additional NO to NO₂ conversions or nitrate formation. However, radical conservation requires that the sum of RO2XC and all xPROD operators where PROD is a radical be equal to 1 in VOC + radical (e.g., VOC + OH) reactions, and the sum of all yROOH species must be equal to the total yield of all peroxy radicals formed in the initial reaction.

The main approximation involved in this representation concerns the treatment of the cases of multi-step mechanisms where the peroxy radicals undergo reactions to form other peroxy radicals, which can react with NO or other peroxy radicals, etc. This would result in different (generally intermediate) branching ratios in the competitions of the peroxy radical reactions in terms of the overall products. In this representation it is assumed that the overall branching ratios, e.g., the extent to which hydroperoxides are formed from peroxy + HO₂ reactions, are the same in multi-step as in single step mechanism. Removing this approximation would require a much more complex mechanism, with more operators or model species, than is appropriate given its level of importance. Note that this approximation is incorporated in all mechanisms that use the more approximate peroxy radical representations, such as SAPRC-99 or CB4/05.

Although this representation can otherwise potentially give the same predictions as fully explicit mechanisms, it is not particularly intuitive from a chemical perspective. It involves using separate model species for each type of product that is formed, and its "reactions" do not have a straightforward correspondence to explicit reactions. An alternative method, that is more straightforward to understand in terms of actual chemical processes (and gives the same predictions), is to use separate model species for each group of peroxy radicals formed from the reactions of each of the various VOCs, and represent the competing overall reactions of these lumped groups of peroxy radicals with NO, NO₃, HO₂, RCO₃, and other peroxy radicals. Chemical operators would still be needed to represent NO to NO₂ conversions in multi-step processes and to determine a total RO₂ concentration for calculating peroxy + peroxy rates, but the result would be closer to the actual chemical processes that occur. This is the approach used in the RADM2/RACM mechanisms (Stockwell et al, 1990, 1997), with the problem of representing peroxy + peroxy reactions dealt with by ignoring all but reactions with methyl peroxy; which is not a bad approximation (Carter and Lurmann, 1990).

Although we considered use of the RADM2 approach for this mechanism, we had to abandon it because it was incompatible with the "lumped parameter" approach incorporated in the SAPRC mechanisms for flexible representation of the hundreds of individual VOCs or deriving parameters for lumped model species based on the specific compounds they represent. This representation involves having a numerical parameter represent each of the product or radical model species involved in their overall reactions, including NO to NO₂ conversions and NO consumptions. This is not readily adaptable to the RADM2 peroxy radical representation because the overall products are not associated directly with the reacting VOCs but with their peroxy radicals, and the yield of peroxy radicals from VOCs can vary. On the other hand, it is readily adaptable to the peroxy radical representation incorporated in SAPRC-07, where each overall product is still directly related to each reacting VOC.

Base Chlorine Mechanism

The model species added to the base mechanism to represent the atmospheric reactions of chlorine species are listed on Table A-4 in Appendix A. These include 8 model species to represent active inorganic reactants and radicals, 2 to represent chlorine-containing oxidation products, 3 steady state chemical operators to represent formation of chlorine species in peroxy radical reactions, and 2 chlorine-containing inert tracer species. Table A-5 gives the reactions and rate parameters used in the base chlorine mechanism, and Table A-6 gives the absorption cross sections and quantum yields for the photolysis

reactions listed in this table. Footnotes to Table A-5 and indicate the source of the rate constants and mechanisms used. As indicated there, most of the rate constants are based on results of the IUPAC (2006) and NASA (2006) evaluations, though several other sources were also used in some cases.

Except for the updated rate constants and photolysis data, the base inorganic chlorine mechanism is very similar to that developed previously by Carter et al (1996a, 1997b). The major difference is the addition of separate model species to represent the reactions of chlorinated aldehydes and ketones that may be formed in the reactions of chlorinated VOCs. Carter and Malkina (2007a) found that the reactivities of the 1,3-dichloropropenes are significantly underpredicted if the standard aldehyde model species are used to represent the reactions of the chloroacetaldehyde predicted to be formed, but satisfactory simulations are obtained if a separate model species is used, using the NASA (2006)recommended absorption cross sections and quantum yields for this compound. This is because this compound is calculated to photolyze ~ 15 times faster than acetaldehyde and ~ 4.5 times faster than the lumped higher aldehyde model species used in the standard base mechanism. This model species (CLCCHO) is also used to represent the reactions of other α -chloroaldehydes, which are assumed to be similarly photoreactive. Because chloroacetone is calculated to photolyze ~7 times faster than MEK and even more for higher ketones, a chloroacetone (CLACET) model species is added to represent the reactions of α -chloroketones. However, β -chloro- aldehydes and ketones and other chlorinated aldehydes are still represented by the generic higher aldehyde or ketone species (RCHO, MEK, or PROD2) in the standard mechanism.

Chlorine atoms react rapidly with most reactive VOCs and any complete chlorine mechanism must include a representation of their reactions, at least for the VOCs present in the chamber experiments with chlorine-containing species, and for the explicit and lumped VOC species used in atmospheric models. The mechanisms for these reactions are discussed in conjunction with the mechanisms for individual VOCs and lumped mechanisms for airshed models, below.

Representation of Organic Products

The set of model species to represent the reactions of the organic oxidation products are given in Table A-1 in Appendix A. Some of these are compounds represented explicitly (e.g. formaldehyde) and some are lumped species whose mechanisms are derived based on that for a compound or group of compounds chosen as representative. In the latter case, the compound or compounds used to derive the mechanisms for the lumped species are given in Table A-1 and in applicable footnotes to Table A-2. Except for the additional species added to represent higher hydroperoxides and the removal of phenol and the organic peroxyacids (now lumped with cresols or organic acids, respectively), this mechanism uses essentially the same set of model species to represent the organic products, and the same set of compounds to derive their mechanisms in the case of lumped species, as does SAPRC-99. Therefore the discussion of these species, and the choice of representative compounds used to derive the mechanisms of the lumped species, given in the SAPRC-99 documentation (Carter, 2000a) are still applicable. However, the rate constants and in some cases the products used for the reactions of these species or representative compounds were updated, and the reactions of these species with chlorine atoms were added and incorporated in the base chlorine mechanism discussed above.

The optional added chlorine mechanism given in Table A-5 includes the reactions of Cl atoms with most of the model species used reactive organic products in the base mechanism. Although reactions of Cl with some organic product species have been omitted¹, the processes represented should be sufficient for most ambient and chamber simulations, where the major sinks for the chlorine atoms or the

¹ The reactions of Cl atoms with the following model species have been omitted: HCOOH, CCOOH, RCOOH, COOH, BACL, NPHE, AFG1, AFG2, and AFG3.

product species are other reactions. As indicated above the added chlorine mechanism also includes model species for chlorinated aldehydes and ketones that may be formed from the reactions of chlorinated VOCs. The mechanism also includes the reactions of chlorine atoms with these compounds.

Mechanisms for Individual VOCs

An important distinguishing feature of the current SAPRC mechanisms is their ability to optionally include separate representations of the atmospheric reactions of many hundreds of different types of VOCs. Generally these are not all included in the airshed model at the same time, but selected individual compounds can be represented explicitly for the purpose of calculating reactivity scales or for toxics modeling, or mechanisms for groups of compounds can be used for deriving parameters for lumped model species used for representing complex mixtures such as ambient emissions. The current mechanism has separate explicit representations for 734 types of VOCs, making it the most comprehensive in terms of types of VOCs than any current gas-phase atmospheric mechanism. In addition, for deriving reactivity scales or representations of complex mixtures, 304 additional types of VOCs are represented using the "lumped molecule approach", where their impacts are estimated by assuming they are the same, on a per molecule basis, of an explicitly represented VOC. This yields a total of 1038 types of VOCs that are represented by a "detailed model species" in the mechanism.

A listing of all of the detailed model species in the SAPRC-07 in the mechanism, their molecular weights and general representation method (explicit or lumped molecule) is given in Table B-1 in Appendix B. That table also gives codes for availability of mechanism evaluation data, calculated ozone reactivity values, and reactivity uncertainty classifications. Table B-2 and Table B-4 through Table B-6 give the reactions and rate parameters for all the explicitly represented VOCs, Table B-3 gives the mechanisms for those VOCs where "adjusted product" mechanisms (discussed below) were used in the reactivity calculations, Table B-7 gives the mechanisms for the reactions of chlorine with the VOCs that were used in developing the fixed parameter lumped mechanism discussed in the following section. In addition to giving the OH radical rate constants and references for all VOCs that are explicitly represented in the mechanism, Table B-4 gives codes indicating the general type of mechanism used for each, and gives the structures used for compounds whose mechanisms were derived using the mechanism generation system. Footnotes to Table B-2 and Table B-4 through Table B-7 document the sources of the rate constants used, and Table B-8 gives the absorption cross sections and quantum yields for those that are photoreactive and have different absorption cross sections and quantum yields than those used in the base mechanism. Table B-9 gives the lumped molecule assignments used for the types of VOCs that are represented using this approximation. The derivations of these mechanisms are discussed further in the remainder of this section.

Mechanism Generation and Estimation System

A major tool used in the derivation of the SAPRC-99 mechanisms for individual VOCs was the automated mechanism generation and estimation software system that is described in the SAPRC-99 documentation (Carter, 2000a). Given the structure of the molecule, available information concerning applicable rate constants and branching ratios, and various estimation methods, this system can derive fully explicit mechanisms for the atmospheric reactions of many classes of VOCs in the presence of NO_x , and then use these mechanisms to derive the appropriate representations of the VOCs in terms of the model species in the base mechanism. This was used to derive the SAPRC-99 mechanisms for the acyclic and monocyclic alkanes, acyclic and monocyclic monoalkenes, many classes of oxygenates including alcohols, ethers, glycols, esters, aldehydes, ketones, glycol ethers, carbonates, etc, and the organic nitrates. Although many of the estimated rate constants and rate constant ratios are highly uncertain, this procedure provided a consistent basis for deriving "best estimate" mechanisms for chemical systems which are too complex to be examined in detail in a reasonable amount of time. The system allows for assigning or

adjusting rate constants or branching ratios in cases where data are available, or where adjustments are necessary for model simulations to fit chamber data. Therefore, it could be used for deriving fully detailed mechanisms for VOCs that fully incorporate whatever relevant data are available, relying on various estimation methods only when information is not otherwise available. The program also outputs documentation for the generated mechanism, indicating the source of the estimates or assumptions or explicit assignments that were used.

This SAPRC-99 mechanism generation system, with some enhancements and updates as described below, was also used for deriving mechanisms for many of the VOCs in the SAPRC-07 mechanism. Since this system is comprehensively documented by Carter (2000a) and most of the estimation methods were not updated as part of this project, in this section we will restrict our discussion to the changes, updates, and enhancements that were made as part of this project and utilized when deriving the updated mechanisms for the individual VOCs. These are described below

Enhanced Capabilities for VOCs and Reactions

During the period of this project, the capabilities of the mechanism generation system were enhanced to support generating mechanisms for VOCs and radicals that could not previously be processed. These are briefly summarized below. These enhancements, and the associated estimates and branching ratio assignments, will be described in more detail in a future report when the current system is more comprehensively documented.

- Reactions of VOCs with chlorine atoms can now be generated. This is discussed in the following subsection.
- The ability to represent compounds with more than one ring has been added. This required revising the way structures were identified. Because of this, mechanisms for terpenes can now be generated. This is also useful in generating estimated mechanisms for aromatics, discussed below.
- The ability to represent compounds with more than one double bond has been added. This also required revising the way structures were identified. However, estimation methods for reactions of compounds with conjugated or cumulated double bonds were not developed, and automatically generated rate constants and branching ratios for OH and NO₃ reactions of such compounds are not necessarily chemically reasonable, and reactions of O₃ with compounds with more than one double bond are still not supported. Explicit assignments have to be made for such reactions, as was the case with, for example, isoprene and 1,3-butadiene.
- The ability to estimate reactions of unsaturated radicals has been added. The system recognizes allylic resonance and the probability of reaction at various positions of alkyl radicals with allylic resonance is estimated by assuming that the probability of reaction at a particular structure is proportional to exp(H_f/RT), where H_f is the estimated heat of formation of the structure, R is the gas constant, and T is the temperature. If the heat of formation cannot be estimated, equal probability for reaction at all positions (or the positions with the most conjugated double bonds if there are more than one double bond) is assumed.
- Reactions involving H-atom abstractions are now considered when generating mechanisms for reactions of OH, NO₃, and Cl with alkenes. These previously had to be assumed to be negligible because of lack of support for generating mechanisms for unsaturated radicals. These are still neglected if they are estimated to occur less than 1% of the time, as is generally the case in OH and NO₃ reactions. However, abstraction reactions are generally not negligible in chlorine + alkene reactions, as discussed below.
- The ability to represent alkynes was added. The mechanisms for OH reactions were assumed to be analogous to that derived for acetylene (Carter et al, 1997c, Carter, 2000a).

• The ability to represent alkylbenzenes and their initial reactions has also been added. However, our ability to estimate these reactions has not evolved to the point where this can be used to generate reliable mechanisms useful for modeling, and this has been used primarily as a research tool in working towards eventually developing more explicit mechanisms for aromatics. This work, which is still underway, was useful in deriving the updated condensed mechanisms for aromatics discussed later in this section.

The enhanced capabilities required group additivity estimates deriving rate constants for additional types of abstraction reactions that were not previously supported, such as abstractions from compounds with double bonds, abstractions from aromatics, and abstraction reactions by NO₃ radicals and Cl atoms. As discussed previously (e.g., see Kwok and Atkinson, 1995 or Carter, 2000a), rate constants for abstraction processes can be estimated using

Total Rate Constant =
$$\sum_{\text{Groups}} \text{Group Rate Constant} \times \prod_{\text{Substituen ts on Group}} \text{Correction Factor}$$

where "group" refers to various parts of the molecule for which group additivity assignments are made. Group additivity parameters used for estimating abstraction reactions are given in Table 3. The assignments for abstractions by OH are the same as used previously (Carter, 2000a), with assignments for reactions of aromatics or amines added as indicated by footnotes to the table. The assignments for the NO₃ reactions are primarily from Atkinson (1991). The assignments for abstractions by chlorine atoms are discussed in the following section.

Support for Chlorine Reactions

As indicated above, in order to support the extension of the mechanism to represent chlorine chemistry, the mechanism generation system was enhanced to generate mechanisms for chlorine + VOC reactions. Since the reactions of Cl radicals with VOCs are similar to those of OH. This general procedure can be readily adapted to generate mechanisms for Cl + VOC reactions. This requires (1) making group-additivity estimates for all the possible initial reactions of Cl with VOCs, (2) generating mechanisms for the Cl-containing radicals that can be formed when Cl adds to double bonds, and (3) generating mechanisms for the radicals formed. The general procedures are discussed in detail by Carter (2000a). The specific adaptations to chlorine atom reactions are discussed below.

Chlorine can react with VOCs either by abstracting a hydrogen atom to form HCl and the corresponding alkyl radical, or by adding to a double bond. For abstraction reactions, the rate constants can be estimated using group additivity methods, with the rate constant being determined by the sum of the abstraction rate constant assigned to the group, multiplied by substituent correction factors for each non-hydrogen substituent on the group, summed over all groups with hydrogen atoms (e.g., see Kwok and Atkinson, 1995 or Carter, 2000a). Note that the correction factor for methyl substitution is arbitrarily set at unity, with the factors for the other substituents being determined based on differences in rate constants at groups that are only methyl substituted.

For addition to double bonds, we assume that the rate constant is determined only by the number of non-hydrogen substituents about the double bond, with correction factors used for some non-alkyl substituents such as halogens. Although this doesn't affect the rate constant, for the purpose of estimating mechanisms it is also necessary to assign factors for the fractions that react at each position around the double bond. This has to be estimated because we are aware of no data available concerning this.

The organic + Cl atom rate constants that were used as the basis for deriving group-additivity estimates for the mechanism generation system are given in Table 4, with footnotes indicating the sources of the rate constants used. (Note that the rate constants in Table 4 are restricted to those used for deriving

Table 3.Group additivity parameters used for estimating rate constants for abstraction reactions
by OH and NO3 radicals and by Cl atoms.

						-	•		
Crown	OH [a]				NO_3		Cl		
Group	k(300)	А	В	D	Notes [b]	k(300)	Notes	k(300)	Notes
CH ₃	1.39e-13	4.49e-18	2	320	1,2	7.00e-19	9	3.43e-11	13
CH_2	9.41e-13	4.50e-18	2	-253	1,2	1.50e-17	9	6.77e-11	13
СН	1.94e-12	2.12e-18	2	-696	1,2	8.20e-17	9	4.46e-11	13
OH	1.42e-13	2.10e-18	2	85	1,2	0	10	0	10
СНО	1.56e-11	5.55e-12	0	-311	1,3	2.84e-15 [c]	11	6.64e-11	13
HCO(O)	0				1,4	0	10	0	12
OH(O)	9.99e-13	1.47e-17	2	85	5	0	10	0	10
$CH_3(Bz) [d]$	4.92e-13				6	7.00e-19	12	3.43e-11	12
$CH_2(Bz)[d]$	1.88e-12				7	1.50e-17	12	6.77e-11	12
CH(Bz) [d]	1.33e-12				8	8.20e-17	12	4.46e-11	12

Table 3a. Abstraction rate constants assigned to groups

[a] Temperature dependences for OH rate constants given by $k(T) = A B^T \exp(-D/T)$, where T is in ^oK.

[b] Notes for derivations of the group rate constants and substituent correction factors are given below.

[c] The temperature dependence of this group rate constant is given by 1.40e-12 x exp(-1860/T).

[d] "Bz" refers to any aromatic carbon.

	Substitutent Correction Factor								
Group	С	Н	NO	\mathcal{D}_3	Cl				
	Factor	Note [a]	Factor	Note	Factor	Note			
CH ₃	1	1,2,14	1	17	0	14			
CH_x (x<3)	1.23	1,2	1.34	11	0.95	13			
$CH_x(CO)$	3.90	1,2	1.34	17	0.95	17			
CH _x (CO-O)	1.23	1,2	1.34	17	0.95	17			
$CH_x(Cl)$	0.36	1,2	1.34	17	0.19	19			
CH _x (Br)	0.46	1,2	1.34	17	0.95	17			
$CH_x(F)$	0.61	1,2	1.34	17	0.95	17			
OH	3.50	1,2	0	18	1.07	13			
СНО	0.75	1,2	0.18	11	0.40	13			
CO	0.75	1,2	0.89	11	0.04	13			
CO(O)	0.31	15	0	12	0.04	17			
CO(OH)	0.74	1,2	0	12	0.04	17			
0	8.40	1,2	0	18	1.07	20			
O(CO)	1.60	1,2	0	18	1.07	17			
O(HCO)	0.90	1,15	0	18	1.07	17			
O(NO2)	0.04	1,2	0	18	1.07	17			
O(OH)	3.90	5	1	18	1.07	17			
NO2	0.00	1,2	0	12	n/a				
F	0.09	1,2	0	12	0.01	21			
Cl	0.38	1,2	0	12	0.01	13			
Br	0.28	1,2	0	12	n/a				

Table 3b. Group correction factors for abstraction reactions

Table 3 (continued)

	Substitutent Correction Factor								
Group	Ol	Н	NC	\mathcal{D}_3	C	Cl			
	Factor	Note [a]	Factor	Note	Factor	Note			
Ι	0.53	1,2	0	12	n/a				
C=C	1.00	1,2	1	17	0.95	13			
ONO ₂	0.04	1,2	0	12	0.12				
Bz	1	14	1	17	2.03	13			

Table 3b. <u>Substituent Correction Factors</u> (continued)

[a] Notes for derivations of the group rate constants and group correction factors are as follows:

- 1 Same as used in SAPRC-99
- 2 Kwok and Atkinson (1995)
- 3 Based on IUPAC (1997) recommendations for acetaldehyde and propionaldehyde
- 4 Reaction at formate group assumed to be negligible based on tabulated formate rate constants.
- 5 Derived to fit IUPAC (2006) recommended rate constant and branching ratio for reaction of OH with methyl hydroperoxide.
- 6 Average of estimated rate constants per methyl group for the alkylbenzenes for which aromatic aldehyde yields have been derived. Reaction at the methyl group is estimated based on the aromatic aldehyde yield and the total rate constant.
- 7 Derived from the difference for the total rate constants for ethylbenzene and toluene, assuming the same rate constant for addition to the aromatic ring and the estimated rate constant at the methyl group in ethylbenene.
- 8 Derived from the difference for the total rate constants for isopropylbenzene and toluene, and pcymene and p-xylene, assuming the same rate constant for addition to the aromatic ring and the estimated rate constants for reactions at the methyl groups in isopropylbenzene and p-cymene.
- 9 From Atkinson (1991). Derived from the correlation between NO₃ and OH radical rate constants.
- 10 Assumed to be negligible.
- 11 Derived from the IUPAC (1997) recommended rate constant for acetaldehyde.
- 12 No explicit assignment made. By default, the system uses the same assignment as for standard CH₃, CH₂, or CH groups.
- 13 Derived in this work from measured chlorine + VOC rate constants. See text and Table 4
- 14 Assigned.
- 15 From Kwok et al (1996).
- 16 Adjusted to fit OH + ethyl and propyl formate rate constants (Wallington et al, 1988b)
- 17 No assignment made. This is the default value used by the mechanism generation system, and may not be appropriate.
- 18 This is the assignment incorporated into the current system. It may not be appropriate. It is not used as the basis for estimating NO₃ rate constants for any detailed model species.
- 19 Based on chloroacetaldehyde only
- 20 Estimated to be approximately the same as the factor for OH.
- 21 Estimated to be approximately the same as the factor for Cl.

Compound	Rate Co k(298)	nstant Assi A	gnment [a] Ea (deg K)	Note [b]	Est'n Error [c
Methane	1.03e-13	6.60e-12	1240	1	2.1.01 [0
Ethane	5.93e-11	8.30e-11	1240	1	15%
	1.37e-10	1.20e-10	-40	2	-3%
Propane n-Butane	2.05e-10	2.05e-10	-40	1	-3% -5%
n-Pentane	2.03e-10 2.80e-10	2.036-10	0	2	-3%
	2.80e-10 3.40e-10			$\frac{2}{2}$	-0% -6%
n-Hexane				2	
n-Heptane	3.90e-10				-3%
n-Octane	4.60e-10			2 2	-4%
n-Nonane	4.80e-10				5%
n-Decane	5.50e-10			2	3%
Isobutane	1.43e-10	1 1 1 1 0	0	2	0%
Neopentane	1.11e-10	1.11e-10	0	2	18%
Iso-Pentane	2.20e-10			2	-7%
2,3-Dimethyl Butane	2.30e-10			2	-6%
2-Methyl Pentane	2.90e-10			2	-8%
3-Methylpentane	2.80e-10			2	-4%
2,2,3-Trimethyl Butane	2.90e-10			2	-29%
2,4-Dimethyl Pentane	2.90e-10			2	-4%
2-Methyl Hexane	3.50e-10			2	-6%
2,2,3,3-Tetramethyl Butane	1.75e-10			2	12%
2,2,4-Trimethyl Pentane	2.60e-10			2	3%
Cyclohexane	3.50e-10			2	6%
Methylcyclohexane	3.90e-10			2	-2%
Propene	2.67e-10			4	-1%
1-Butene	3.39e-10			5	-3%
1-Pentene	4.05e-10			5	-4%
3-Methyl-1-Butene	3.52e-10			6	-4%
3-Methyl-1-Pentene	3.78e-10			6	6%
Isobutene	3.25e-10			6	9%
2-Methyl-1-Butene	3.82e-10			6	10%
cis-2-Butene	3.88e-10			6	-15%
trans-2-Butene	3.55e-10			4	-7%
2-Methyl-2-Butene	3.23e-10			6	7%
Cis 4-Methyl-2-Pentene	4.04e-10			6	0%
Toluene	6.20e-11			7	12%
m-Xylene	1.35e-10			7	3%
o-Xylene	1.40e-10			7	-1%
p-Xylene	1.44e-10			7	-4%
1,3,5-Trimethyl Benzene	2.42e-10			8	-14%
Methanol	5.50e-11	5.50e-11	0	1	-34%
Ethanol	1.00e-10	8.60e-11	-45	1	5%
Isopropyl Alcohol	8.60e-11	0.000	10	1	31%
n-Propyl Alcohol	1.62e-10	2.50e-10	130	1	3%
Acetic Acid	2.65e-14	2.000 10	150	1	0%
Acetaldehyde	8.00e-11	8.00e-11	0	1	0%
Propionaldehyde	1.23e-10	0.000-11	U	9	0%
Acetone	2.69e-12	7.70e-11	1000	9 10	0%
		1.100-11	1000	10	0% 2%
Methyl Ethyl Ketone Methyl Chlorida	3.60e-11	2 170 11	1120	10	
Methyl Chloride	4.89e-13	2.17e-11	1130		-7%
Dichloromethane	3.49e-13	7.40e-12	910	10	11%

Table 4.Rate constants for reactions with chlorine atoms for organic compounds used to derive
parameters for group-additivity estimates.

Compound	Rate Co k(298)	nstant Assi A	gnment [a] Ea (deg K)	Note [b]	Est'n Error [c]
Chloroform	1.19e-13	3.30e-12	990	10	-7%
Vinyl Chloride	1.27e-10			11	4%
1,1-Dichloroethene	1.40e-10			11	-19%
Trans-1,2-Dichloroethene	9.58e-11			11	8%
Cis-1,2-Dichloroethene	9.65e-11			11	7%
Trichloroethylene	8.08e-11			11	-18%
Perchloroethylene	4.13e-11			11	9%
3-Chloropropene	1.30e-10			12	0%
Chloroacetaldehyde	1.29e-11			13	0%

[a] Rate constants and A factors in units of cm³ molec⁻¹ s⁻¹. If no A factor or activation energy is given, rate constant is given only for 298K. Otherwise, 298K rate constant is calculated from A factor and activation energy.

- [b] Notes:
 - 1 IUPAC (2006) recommendation.
 - 2 Atkinson (1997) recommendation.
 - 3 This reaction is in the pressure falloff region under atmospheric conditions.
 - 4 Average of values tabulated by Wang et al (2002). Value of Wang et al (2002) placed on an absolute basis using the Atkinson (1997)-recommended rate constant for n-heptane.
 - 5 Average of value of Coquet et al (2000), placed on an absolute basis using the Atkinson (1997)-recommended n-hexane rate constant, and the value of Wang et al (2002), placed on an absolute basis using the Atkinson (1997)-recommended rate constant for n-heptane.
 - 6 Value of Wang et al (2002), placed on an absolute basis using the Atkinson (1997)-recommended rate constant for n-heptane.
 - 7 Average of values tabulated by Wang et al (2005).
 - 8 Wang et al (2005).
 - 9 Average of values listed by Le Crane et al (2005)
 - 10 NASA (2006) recommendation.
 - 11 From rate constants relative to n-butane from Atkinson and Aschmann (1987), placed on an absolute basis using the n-butane rate constant recommended by IUPAC (2006).
 - 12 Average of values tabulated by Albaladejo et al (2003).
 - 13 Average of values tabulated by Scollard et al (1993)
- [c] (Estimated rate constant measured rate constant) / measured rate constant.

the group-additivity methods, and does not include compounds for which the estimation method was not developed to support. See Table B-7 for the chlorine atom rate constants for all the VOCs in the mechanism.) Group additivity parameters found to give the best fits to the data on Table 4 are shown on Table 3, above, for the abstraction reactions, and on Table 5 for reactions at double bonds. The "Est'n error" column on Table 4 shows the extent to which the estimated rate constant agrees with the measured value, with positive numbers indicating overprediction, and vise-versa. If there is no entry in this column it means that the current estimation method is not applicable to those compounds. The group additivity parameters were determined by minimizing the sum-of-square relative errors in for the compounds listed on Table 4. In most cases the estimated rate constants agree with the measured values to better than 25%.

Group	k(add)	Add'n to most substituted end	Note	Group	Substituent Correction	Note
CH2=CH-	2.30e-10	35%	1,2	Alkyl	1	3
CH2=C<	2.89e-10	25%	1,4	-Cl	0.58	1
-CH=CH-	2.63e-10	50%	1,5	2 -Cl's	0.68	1
-CH=C<	2.47e-10	25%	1,4	-CH ₂ Cl	0.56	1,6
>C=C<	2.47e-10	50%	1,5			

Table 5.Group additivity rate constants and factors used for estimating rates of addition of Cl
atoms to double bonds.

1 Addition rate constant and substituent correction factor derived to minimize sum of squares error in predictions of Cl + alkene rate constants. (Optimization for group additivity parameters for abstraction reaction carried out at the same time.)

2 Assume same terminal bond addition fraction as used for the reaction of OH with propene (Carter, 2000a).

- 3 All alkyl substituents assumed to have the same factor. Unit factor assigned.
- 4 No information available concerning relative addition rates at the different positions. Assume addition at terminal position occurs about 25% of the time
- 5 Assume equal probability of addition, regardless of substituents.
- 6. Based on rate constant for 3-chloropropene.

However, cases with prefect agreement usually indicate that a parameter was determined only by the data for a single compound, so perfect agreement is not always evidence for the success of the method.

The Cl abstraction reactions form the same radicals as the corresponding reactions with OH, so the procedures for generating the subsequent reactions of those radicals formed have already been developed and described (Carter, 2000a). Therefore, for VOCs for which only the abstraction reaction is important, which include all saturated VOCs and also simple aldehydes, ketones, and esters, the derived mechanisms for the chlorine reactions are the same as those for the reaction with OH, except for the different branching ratios for the initial reactions because of the differences in the group additivity parameters, discussed above.

Although in principle the system could also derive mechanisms for the reactions of chlorine atoms with alkenes, in practice this proved difficult because at present the system does not contain the necessary thermochemical or kinetic assignments to estimate reaction rates for many of the chlorine-substituted alkoxy radicals predicted to be formed. The only way to deal with this is to make explicit assignments of branching ratios for the Cl-substituted radicals that cannot presently be handled by the system, which can be time consuming for large molecules because of the number of radicals that can be formed. For that reason, assignments were made only to permit the generation of mechanisms for the explicitly represented alkenes (ethylene and isoprene), those chosen as representative of the lumped model species used in airshed models (discussed later in this report), or those present in the chamber experiments relevant to evaluating mechanisms for the chlorine-containing compounds for which chamber data are available.

The alkoxy radical branching ratio assignments used to generate the chlorine + alkene mechanisms that were derived for this project are summarized on Table 6, with footnotes giving a brief

Used for	Reaction	Fract.	Notes
Propene	$CH_3CH(O)CH_2Cl + O_2 \rightarrow CH_3C(O)CH_2Cl + HO_2$	100%	1
	$CH_3CH(CH_2O)Cl + O_2 \rightarrow CH_3CH(CHO)Cl + HO_2$	100%	2
2-Butenes	$CH_3CH(O)CH(CH_3)Cl + O_2 \rightarrow CH_3C(O)CH(CH_3)Cl + HO_2$	100%	3
1-Pentene	$CH_{3}CH_{2}CH_{2}CH(O)CH_{2}Cl \rightarrow CH_{2}CH_{2}CH_{2}CH(OH)CH_{2}Cl$	100%	4
	$CH_{3}CH_{2}CH_{2}CH(CH_{2}O)Cl \rightarrow CH_{3}CH(\cdot)CH_{2}CH(Cl)CH_{2}OH$	100%	4
	$CH_3CH(O)CH_2CH(Cl)CH_2OH \rightarrow CH_3CH(OH)CH_2CH(Cl)CH(\cdot)OH$	100%	4
2-Pentenes	$CH_{3}CH_{2}CH(O \cdot)CH(CH_{3})Cl \rightarrow CH_{3}CH_{2}CHO + CH_{3}CH(\cdot)Cl$	100%	5
	$CH_3CH_2CH(Cl)CH(O \cdot)CH_3 \rightarrow CH_3CHO + CH_3CH_2CH(\cdot)Cl$	100%	5
Isoprene	$CH_2 = C(CH_3)CH(\cdot)CH_2Cl + O_2 \rightarrow CH_2 = C(CH_3)CH(OO \cdot)CH_2Cl$	60%	6
	\rightarrow CH ₃ C(CH ₂ OO·)=CHCH ₂ Cl	41%	
	$CH_2=CH-C(\cdot)(CH_3)CH_2Cl + O_2 \rightarrow CH_2=CH-C(OO\cdot)(CH_3)CH_2Cl$	44%	6
	\rightarrow CH ₃ C(=CH-CH ₂ OO·)CH ₂ Cl	56%	
	$CH_2 = C(CH_3)CH(O)CH_2Cl + O_2 \rightarrow CH_2 = C(CH_3)C(O)CH_2Cl + HO_2$	100%	7
	$CH_{3}C(=CH-CH_{2}O \cdot)CH_{2}Cl + O_{2} \rightarrow CH_{3}C(CH_{2}Cl) = CHCHO + HO_{2} \cdot$	100%	8
	$CH_{3}C(CH_{2}O) = CH-CH_{2}Cl + O_{2} \rightarrow CH_{3}C(CHO) = CHCH_{2}Cl + HO_{2}$	50%	9
	\rightarrow CH ₃ C(CH ₂ OH)=CH-CH(·)Cl	50%	
	$CH_2 = CH - C(O \cdot)(CH_3)CH_2Cl \rightarrow CH_2 = CHC(O)CH_3 + .CH_2Cl$	100%	5
	$CH_2 = C(CHO)CH_2O + O_2 \rightarrow CH_2 = C(CHO)CHO + HO_2 - O_2 -$	100%	10
	$CH_2 = C(CH_3)CH(CH_2O)Cl + O_2 \rightarrow CH_2 = C(CH_3)CH(CHO)Cl + HO_2$	50%	9
	\rightarrow CH ₂ =C(CH ₂ ·)CH(Cl)CH ₂ OH	50%	
	$CH_2 = C(CH_2O)CH(Cl)CH_2OH \rightarrow CH_2 = C(CH_2OH)CH(Cl)CH(\cdot)OH$	50%	9
	$+ O_2 \rightarrow CH_2 = C(CHO)CH(Cl)CH_2OH + HO_2$.	50%	
	$CH_2 = CH - C(CH_3)(CH_2O \cdot)Cl + O_2 \rightarrow CH_2 = CH - C(CH_3)(CHO)Cl + HO_2 \cdot$	100%	10
α-Pinene	$CH_{3}C(O \cdot)^{*1}CH(Cl)CH_{2}CH^{*2}CH_{2}CH^{*1}C^{*2}(CH_{3})CH_{3} \rightarrow CH_{3}C(O)CH(Cl)-CH_{2}CH^{*1}CH_{2}CH(\cdot)C^{*1}(CH_{3})CH_{3}$	100%	4,11
	$CH_{3}C(O)CH(Cl)CH_{2}CH(O)CH_{2}CHO \rightarrow HCOCH_{2}CHO + CH_{3}C(O)-CH(CH_{2})Cl$	100%	5
	$CH_3C(O)CH(CH_2O)Cl \rightarrow CH_2C(O)CH(Cl)CH_2OH$	100%	4
	$OCH_2C(O)CH(Cl)CH_2OH \rightarrow HOCH_2C(O)CH(Cl)CH(\cdot)OH$	100%	4
	$CH_{3}C^{*1}(Cl)CH(O^{\cdot})CH_{2}CH^{*2}CH_{2}CH^{*1}C^{*2}(CH_{3})CH_{3} \rightarrow CH_{3}C(\cdot)(Cl)CH^{*1}-$	100%	4,11
. ($CH_2CH(CH_2CHO)C^{*1}(CH_3)CH_3$		
2-(Chlorom	hethyl)-3-chlororopene	1000/	10
	$ClCH_2C(O \cdot)(CH_2Cl)CH_2Cl \rightarrow ClCH_2C(O)CH_2Cl + .CH_2Cl$	100%	12
1 2 D' 11	$\cdot \text{OCH}_2\text{C}(\text{Cl})(\text{CH}_2\text{Cl})\text{CH}_2\text{Cl} + \text{O}_2 \rightarrow \text{HCOC}(\text{Cl})(\text{CH}_2\text{Cl})\text{CH}_2\text{Cl} + \text{HO}_2 \cdot$	100%	10
1,3-Dichlor	$ClCH_2CH(O)CH(Cl)Cl + O_2 \rightarrow Cl-CH_2C(O)CH(Cl)Cl + HO_2$	100%	13
	ed to be favored over decomposition on the basis of estimates for $CH_3C(O)CH$ ation that Cl-substitution makes radicals less stable	I_3 and the	e
	ed to be favored over decomposition on the basis of estimates for CH ₃ CH ₂ CH ₂ attion that Cl-substitution makes radicals less stable	O∙ and th	ne

Table 6.Branching ratio assignments for chlorine-substituted alkoxy radicals made to generate
mechanisms for the reactions of chlorine with representative alkenes.

3 Assumed to be favored over decomposition on the basis of estimates for the radical where H- replaces Cl- and the expectation that Cl-substitution makes radicals less stable

4. Isomerization is assumed to dominate over competing processes for this radical.

Table 6 (continued)

- 5 This decomposition is assumed to dominate based on estimates for similar radicals.
- 6 Branching ratios based on the mechanism of Fan and Zhang (2004)
- 7 Assumed to be fast on the basis of observation of this compound as a product in the isoprene chlorine reactions.
- 8 Although isomerizations might be expected to be more important than O2 reaction, this is assumed to dominate to account for the observed formation of CMBA as a product in the isoprene + chlorine reactions.
- 9 Reaction with O_2 is assumed to be the dominant product when the radical is in the trans configuration, and isomerization is assumed to be the dominant process when it is in the cis configuration. Equal possibility of cis and trans configuration is assumed.
- 10 It is expected that the competing decomposition isn't favorable, so the reaction with O_2 is assumed to dominate. However, this is uncertain.
- 11 The "*¹" and "*²" symbols indicate join points for these cyclic radicals.
- 12 This appears to be the only available reaction.
- 13 Assumed to be favored over decomposition on the basis of estimates for $CH_3C(O \cdot)CH_3$ and the expectation that Cl-substitution makes radicals less stable

indication of the basis of the assignments. In addition, except as indicated on Table 6, it is assumed that α -chloro-alkoxy radicals predominantly decompose to form chlorine atoms, e.g.,

 $\begin{array}{c} ClCH_2O\cdot \rightarrow HCHO + Cl\cdot\\ RCH(Cl)O\cdot \rightarrow RCHO + Cl\cdot\\ RC(R')(Cl)O\cdot \rightarrow RC(O)R' + Cl\cdot\end{array}$

These assignments, and therefore the mechanisms derived for the chlorine + alkene reactions that are based on them, are uncertain. However, reactions of alkenes with chlorine atoms are generally not major sinks either for chlorine or alkenes under most conditions, so these assumptions are probably not major sources of uncertainty in terms of overall model predictions.

Updates to Rate Constants and Mechanisms

Because of time and resource limitations, we were not able to update most of the estimation methods incorporated in the SAPRC-99 mechanism generation system used for this project, so most of the various estimation assignments given by Carter (2000a) are still applicable for this version. However, we did update the assignments for the rate constants for the initial reactions of the individual VOCs in those cases where rate constant measurement data are available, and these were used when generating the mechanisms for the applicable VOCs. Table B-2, and Table B-4 through Table B-6 and their footnotes indicate the rate constants used and the sources of those rate constants, where applicable.

Based on results of recent evaluations and also results the evaluation against chamber data, some updates were also made to assigned reactions of excited Criegee radicals involved in the ozone + alkene reactions. The current assignments for Criegee biradical reactions are summarized on Table 7. Note that the amount of radical formation in the decomposition of the primary biradicals, that was adjusted based on simulations of chamber data, is somewhat higher than used in the SAPRC-99 mechanism, but still lower than currently recommended radical yields for these reactions. This inconsistency, which is also seen in evaluations of the MCM, is discussed further by Pinho et al (2006).

Reaction	Fraction	Discussion
$\begin{array}{c} H_2COO[excited] \rightarrow \\ H_2COO[stab] \\ HCO + OH \\ CO_2 + H_2 \\ CO + H_2O \end{array}$	37% 16% 12% 35%	Branching ratios based on recommendations by Atkinson (1997a), modified to be consistent with the OH yield in the IUPAC (2006) recommendations
$\begin{array}{c} \mathrm{CH_3CHOO}[\mathrm{excited}] \rightarrow \\ \mathrm{CH_3CHOO}[\mathrm{stab}] \\ \mathrm{CH_3} \cdot + \mathrm{CO} + \mathrm{OH} \\ \mathrm{CH_3} \cdot + \mathrm{CO_2} + \mathrm{H} \\ \mathrm{CH_4} + \mathrm{CO_2} \end{array}$	15% 54% 17% 14%	Atkinson (1997) recommendation.
$\begin{array}{c} \text{RCX}(X')\text{CXOO}[\text{excited}] \rightarrow \\ \text{RCX}(X')\text{CXOO}[\text{stab}] \\ \text{RCX}(X') \cdot + \text{CO} + \text{OH} \\ \text{RCX}(X') \cdot + \text{CO}_2 + \text{H} \\ \text{RCHXX'} + \text{CO}_2 \end{array}$	85% 9.5% 3.0% 2.5%	(R=Alkyl other than CH3; X, X' = H or alkyl): Available data concerning stabilization and decompositions of RCHOO Criegee biradicals are limited and inconsistent. In order to fit chamber data to fit results of 1-butene and 1-hexene experiments, it is necessary to assume that stabilization occurs ~85% of the time for 4+-carbon Criegee biradicals.
XCX'H-COO[excited]-R → ·CXX'-CO-R + OH	100%	(X, X' = H or alkyl; R = alkyl): OH formation after hydroperoxide rearrangement assumed to be dominant process for disubstituted Criegee biradicals based on high OH yields, as discussed by Atkinson (1997). Relative importance of competing rearrangements estimated to be approximately proportional to estimated OH abstracting rate constant from H- donating group. (Unchanged from SAPRC-99)
Rt-COO[excited]-Rt' → Rt-COO[stab]-Rt' Rt· + Rt' + CO ₂	90% 10%	(Rt = tertiary alkyl): Most reasonable decomposition mode is formation of CO2 and radicals. No informatio about reactions of disubstituted Criegee biradicals that cannot undergo the hydroperoxide rearrangement. Roughly estimate that most is stabilized. The decomposition fraction is a guess. It probably depends on size of the molecule, but this is not taken into account. (Unchanged from SAPRC-99)

Table 7.Assigned mechanisms for Crigiee Biradicals used for deriving mechanisms for reactions
of O3 with alkenes.

Additional updates or modifications were made for mechanisms of some individual VOCs, based primarily on results of model simulations of chamber experiments. For example, the mechanism for the reaction of $O^{3}P$ with ethene was updated based on the Calvert et al. (2000) recommendation, but it was still necessary to assume lower fragmentation yields than recommended in order to simulate the chamber data, as was the case for the reactions of $O^{3}P$ with other alkenes (Carter, 2000a; Pinho et al, 2006). Overall nitrate yields that were derived based on simulations of chamber data had to be readjusted for a number of compounds because changes to the base mechanism apparently caused the values of the nitrate yields that best fit the data to change somewhat. Assignments are made to the mechanism generation system to implement these adjustments where applicable.

Adjusted Product Mechanisms

Although the mechanism generation system derives fully explicit mechanisms, by default it lumps all the reactive products predicted to be formed into the set of organic product model species in the base mechanism, as indicated on Table A-1 in Appendix A. The mechanisms so derived are given in Table B-3 in Appendix B. Because the mechanisms used for the product species are fixed regardless of what VOC is being represented, these are referred to as "fixed product" mechanisms in the subsequent discussion. However, lumping the many types of reactive products into a few model species is an approximation, and some VOCs may form products that are not particularly well represented by any of the generic product model species. This could introduce inaccuracies to calculations of atmospheric reactivity scales. For this reason the mechanism generation system is also capable of deriving mechanisms for the major reactive products of the VOCs that could be used "adjustable product" mechanisms where the more reactive product species are represented by lumped (or explicit) product species whose mechanisms were derived based on the distribution of products they are being used to represent. Note that these adjustable mechanism products are only used on the mechanism for the particular VOC in the reactivity calculations, not for mechanisms of other VOCs in the base mechanism. The derivation and implementation of these adjustable product mechanisms is discussed by Carter et al (2000a). Since the same procedures were used for deriving the adjustable product mechanisms in this work, they are not discussed further here.

Adjustable product mechanisms were derived for all VOCs whose reactions and product reactions could be completely generated using the mechanism generation system. To assess the effects of using adjustable product mechanisms on calculated atmospheric incremental reactivities, Figure 1 shows a comparison of incremental reactivities calculated for the "averaged conditions MIR scale" calculated using the two methods for all VOCs for which adjustable product mechanisms could be derived. [Incremental reactivity scales are discussed in the "Updated Reactivity Scales" section, below. Briefly, the Averaged Conditions MIR scale gives a good approximation of the MIR scale used in CARB regulations (CARB 1993, 2000) using a single scenario rather than the average of 39 MIR scenarios.] It can be seen that for most VOCs the adjustable mechanism reactivities are very close to the fixed mechanism values, with the average bias being -1% and the average error being 6%¹. However, there were a number of compounds with non-negligible differences where use of the adjustable product mechanisms for reactivity calculations is appropriate. The compounds where the magnitude of the change was greater than 20% are listed in Table 8, with the reasons for the differences indicated for the top three compounds.

For the purpose of calculating reactivity scales, we used the adjustable product mechanism if the calculated reactivity difference in the averaged conditions MIR scale was greater than 8%, and the fixed product mechanism otherwise. The use of 8% is somewhat arbitrary, but given the uncertainties in mechanisms in general, and product mechanisms derived using the mechanism generation

¹ The average bias is calculated as the average relative difference, while the average error is the average of the absolute magnitude of the relative difference.

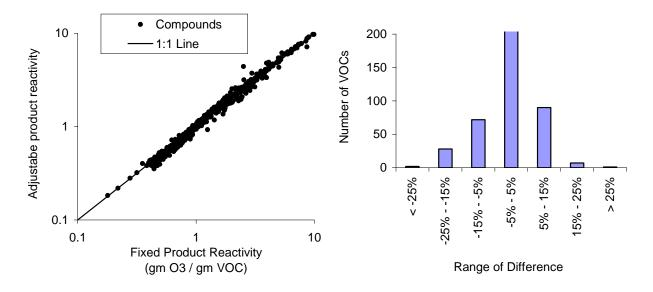


Figure 1. Effect of using the adjustable product mechanisms vs. the standard fixed product mechanisms on incremental reactivities in the "Averaged Conditions" MIR scale for those VOCs for which adjustable product mechanisms could be derived.

Table 8.	Compounds whose Averaged Conditions MIR reactivities changed by more than 20%
	when adjustable product mechanisms were employed.

Compound	U	d Conditio O3 / gm V		Discussion
	Fixed	Adj'd	Diff	
2,3-Butanediol	2.51	4.41	75%	High yield product reacts to form biacetyl
1,2-Dihydroxy hexane	2.01	2.54	26%	Products react to form methyl glyoxal
Dimethoxy methane	1.25	0.93	-26%	Product represented by PROD2 has a relatively low rate constant for this group
cis-5-Decene	2.96	3.73	26%	
Glycerol	2.53	3.17	25%	
4-Methyl-2-pentanol	2.15	2.61	21%	
cis-4-Octene	3.94	4.79	22%	

system in particular, we did not consider the added complexity to be appropriate if the effect of less than approximately this amount. Table B-3 in Appendix B gives the adjustable product mechanisms that were employed in the reactivity scale calculations as determined by this criterion. Note that the primary VOC rate constants and methods for deriving the mechanisms are the same as indicated in Table B-2 for the fixed parameter mechanism, so this documentation is not duplicated on this table. If the mechanism for a VOC is not given in Table B-3, the mechanism used in Table B-2 was used to calculate its reactivity. The reactivity listings on Table B-1 in Appendix B indicate those cases where adjustable products mechanisms were used.

Updated Aromatics Mechanisms

Although significant progress has been made in recent years concerning the atmospheric reactions of aromatics and their reactive products (e.g., Calvert et al, 2002, Barnes, 2006, and references therein), the aromatics continue to represent the major class of compounds for which insufficient information exists for deriving predictive and explicit mechanisms based on mechanistic considerations alone. The most important uncertainties concern the reactions of the aromatic ring fragmentation products, which include highly photoreactive compounds that make significant contributions to overall aromatic reactivity. SAPRC-99 mechanism incorporates a highly simplified and parameterized set of model species to represent these products, whose yields and photolysis rates are adjusted to fit chamber data. In addition, the mechanisms for the reactions of ring-retaining products such as phenols, cresols, and nitrophenols are also highly uncertain, and SAPRC-99 uses simplified and parameterized representations for these reactions as well. Other mechanisms currently used in airshed models (Gery et al, 1988, Yarwood et al, 2005; Stockwell et al, 1990, 1997) also incorporate simplified and parameterized representations of aromatics, and although the MCM incorporates an attempt at a more explicit aromatics representation, its performance in simulating available environmental chamber data is so poor that it is not suitable for airshed modeling (Bloss et al, 2005).

The uncertain parameters in the SAPRC-99 aromatics mechanisms were optimized to give reasonably good simulations of results of aromatics - NO_x and environmental chamber experiments, and the mechanisms so derived also gave generally satisfactory results of incremental reactivity experiments with aromatics (Carter, 2000a), including some experiments carried out after the SAPRC-99 mechanism was developed at lower NO_x concentrations in the new UCR EPA chamber (Carter, 2004). However, Carter (2004) also found that the SAPRC-99 mechanism consistently underpredicts the extent of ozone enhancement caused by adding CO to aromatics - NO_x irradiations, Carter and Malkina (2002) found that the mechanism overpredicts "direct reactivity" in experiments designed to be sensitive to the direct effects of the primary reactions of aromatics on NO to NO_2 conversions. This suggests that there may be compensating errors in the SAPRC-99 aromatics mechanisms. In addition Carter (2004) found that SAPRC-99 (and also CB4) tends to underpredict ozone formation in at low ROG/NO_x ratios and low NO_x concentrations in Surrogate - NO_x experiments when the surrogate contains aromatics, but this is not seen in surrogates where the aromatics have been removed (unpublished results from this laboratory – also see "Mechanism Evaluation" section, below). Because of these problems, updating and improving the aromatics mechanisms was an important priority for this project.

The approach that was initially attempted to derive updated aromatics mechanisms was to derive fully (or at least nearly) explicit mechanisms for representative aromatic hydrocarbons and their oxidation products, and use these as a basis for deriving more condensed mechanisms that can be used for representing aromatics in general. However, this turned out to be unworkable in practice, at least within the time and resource constraints for this project. Developing fully explicit mechanisms that are entirely consistent with available data as given by Calvert et al (2002) is not possible because the low and inconsistent measured product yields can not account for complete reaction pathways, and mechanisms based on some of the data could not be made to give predictions that were consistent with the available

environmental chamber reactivity data. This was found to be the case both for the initial aromatic ringopening reactions, where yields of the expected unsaturated dicarbonyl ring-opening products were found to be low, and the photolysis reactions of the unsaturated dicarbonyl products, where assuming relatively high yields of non-radical products gave mechanisms that significantly underpredicted aromatic reactivities in chamber experiments. Also, mechanism incorporating new product data for phenols and cresols (Barnes, 2006; Berndt and Boge, 2003, Olariu et al, 2002) gave predictions that were inconsistent with the limited chamber data and therefore could not be used.

The approach that was therefore adopted for this version of the mechanism is to use a simplified but consistent and chemically reasonable model for the initial ring fragmentation reactions that give improved simulations of the direct reactivity data of Carter and Malkina (2002), and derive new mechanisms for the model species used to represent the unknown or uncertain aromatic ring fragmentation products based on estimated mechanisms for representatives of the unsaturated 1,4- and 1,6-dicarbonyls expected to be formed. The only adjustable parameters employed concerned the ratio of photoreactive to un-photoreactive model species representing the unsaturated 1,4-dicarbonyls, which were adjusted to fit the data for the aromatics - NO_x experiments for the individual compounds. This yielded mechanisms that performed as well as SAPRC-99 in simulating aromatics - NO_x and aromatics incremental reactivity experiments, and that performed somewhat better in simulating the direct reactivity results of Carter and Malkina (2002). However, the problem of underpredicting the effects of adding CO to aromatics - NO_x irradiations and underpredicting O₃ formation in surrogate - NO_x experiments at low NO_x and low ROG/NO_x conditions remained. Therefore, although the updated mechanisms are probably more chemically reasonable and consistent with somewhat more of the available data than was the case previously, not all of the problems could be resolved.

Reactions of Alkylbenzenes with OH

The major initial atmospheric reaction of aromatics is with OH radicals. Table 9 gives the measured or estimated product yields for the known products for the OH radical reaction that are used as the bases for the aromatics mechanisms developed in this work, with footnotes indicating the sources of these yields. The initial reactions can either be abstraction of H from side groups off the ring, or OH addition to the aromatic ring. The fractions reacted at the various positions, and their subsequent mechanisms, are derived as described below.

<u>Reactions off the Aromatic Ring</u>. The reactions following abstraction from the groups off the ring are exactly analogous to those in the alkane photo-oxidation system, and are assumed to proceed as shown below for toluene

$BzCH_3 + OH \rightarrow H_2O + BzCH_2$.	
$BzCH_2 \cdot + O_2 \rightarrow BzCH_2OO \cdot$	
$BzCH_2OO \cdot + NO \rightarrow NO_2 + BzCH_2O \cdot$	(Fraction = n7)
\rightarrow BzCH ₂ ONO ₂	(Fraction $= 1 - n7$)
$BzCH_2O + O_2 \rightarrow BzCHO + HO_2$	

or ethylbenzene

$BzCH_2CH_3 + OH \rightarrow H_2O + BzCH(\cdot)CH_3$	
$BzCH(\cdot)CH_3 + O_2 \rightarrow BzCH(OO \cdot)CH_3$	
$BzCH(OO)CH_3 + NO \rightarrow NO_2 + BzCH(O)CH_3$	(Fraction = n8)
\rightarrow BzCH(ONO ₂)CH ₃	(Fraction = 1-n8)
$BzCH(O)CH_3 + O_2 \rightarrow BzC(O)CH_3 + HO_2$	

			Yields and N	otes [a]		
Compound	Aromatic Aldehyde	Givoyal		Methyl Glyoxal	Biacetyl	Nitrate yield [b]
Benzene		57% [1]	29% [2]			7.7% [3]
Toluene	6.5% [4]	18% [5]	24% [6]	15% [7]		10.6% [8]
Xylenes						13.6% [3]
0-	4.7% [9]	16% [10]	8.4% [11]	24% [11]	19% [12]	
m-	4.1% [13]	16% [14]	10% [15]	38% [16]		
p-	8.8% [17]	16% [18]	29% [19]	11% [20]		
Trimethylbenz	zenes					16.2% [3]
1,2,3-	4.5% [21]	3.1% [22]	7.2% [23]	18% [23]	45% [24]	
1,2,4-	3.6% [25]	2.2% [26]	7.4% [27]	41% [28]	11% [29]	
1,3,5-	3.0% [30]	4.0% [31]		64% [34]		

Table 9.	Measured	or	estimated	yields	of	known	products	for	benzene	and	methylbenzene
	reactions the	hat	were incorp	oorated	in t	he SAPR	C-06 aror	natic	s mechan	isms	

[a] Footnotes giving the sources of the assignments are as follows. *Italic* indicates estimated values.

1 Average of values of Berndt and Boge (2006) and Volkammer et al (2002).

2 The yields of Berndt and Boge (2006), which are reasonably consistent with previous studies (Calvert et al, 2002), are used.

- 3 Estimated based on carbon number and the nitrate yield derived for toluene as discussed in the text and shown on Figure 3.
- 4 Yields tabulated by Calvert et al (2002) range from 5-12%. Value used is average of data from studies published since 1989, which tend to be reasonably consistent as a group. This is lower than the 8.5% used in SAPRC-99
- 5 Total of yields for individual isomers from Calvert et al (2002)
- 6 Data tabulated by Calvert et al (2002) indicate a range of yields, from 4-24%, with Volkamer and co-workers (Volkamer, personal communication) reporting 35%. We tentatively use the value of Smith et al (1998), which is the highest tabulated by Calvert et al (2002) but still lower than the Volkamer value. The methyl glyoxal yield reported by Smith et al (1998) are in good agreement with the value used, which tends to support use of their data. Also, the mechanism estimation system estimates higher yields of glyoxal than methyl glyoxal will be formed from toluene.
- 7 Data tabulated by Calvert et al (2002) indicate a range of yields, but a number of recent studies are reasonably consistent in indicating yields of \sim 15%. The average of the data from the studies with the higher yields is used.
- 8 Derived from the ratio of the benzyl nitrate to the benzaldehyde yield as discussed in the text. Assumed that the same ratio is applicable to the other peroxy radicals in the toluene photooxidation system.
- 9 Most of the recent *o*-tolualdehyde yield data tabulated by Calvert et al (2002) are around 5%, and the value used is the average of those studies. A few studies indicate higher yields, but these are not used in computing the average.
- 10 The total dimethylphenol yields of Atkinson et al (1991) are used because they were conducted at the lowest NOx levels.
- 11 The data of Bandow and Washida (1985a) and Tuazon et al (1986) are in good agreement, and the average is used. The low value of Shepson et al (1984) is not used.
- 12 The low NO_x limit value of Atkinson and Aschmann (1994) is used. It is reasonably consistent with data from other studies at lower NO_x levels tabulated by Calvert et al (2002).

Table 9 (continued)

- 13 Most of the recent *o*-tolualdehyde yield data tabulated by Calvert et al (2002) are around 5%, and the value used is the average of those studies. A few studies indicate higher yields, but these are not used in computing the average.
- 14 Average of the total dimethylphenol data reported by Atkinson et al (1991) and Smith et al (1999). However, these two studies are not in particularly good agreement on yields for the individual isomers. The total is consistent with the value used for *o*-xylene.
- 15 Average of the data tabulated by Calvert et al (2002). There is not particularly agreement among the studies, but there are no obvious outliers.
- 16 Average of the data tabulated by Calvert et al (2002), excluding the low value of Tuazon and coworkers which is superceded by a more recent measurement from the same group.
- 17 Average of the various measurements tabulated by Calvert et al (2002). There is not particularly good agreement, but no obvious outliers to exclude from the average.
- 18 Average of 2,5-dimethylphenol yields of Atkinson et al (1991) and Smith et al (1999). Yields reported by Becker et al (1997) are lower and not used.
- 19 Average of yields reported by Bandow and Washida (1985a), Tuazon et al (1986) and Smith et al (1999).
- 20 The data tabulated by Calvert et al (2002) show some variation, but three studies give good agreement and indicate yields of about 10%. The value used is the average from those studies.
- 21 No data available. Estimated from the average rate constant per methyl group for the other methylbenzenes and the total OH rate constant.
- 22 No data available. The average of the assigned phenolic product yield for the other trimethylbenzenes is used.
- 23 The yields determined by Bandow and Washida (1985b) are used for consistency with assignment for biacetyl.
- 24 Average of Bandow and Washida (1985b) and Atkinson and Aschmann (1994). The slightly lower yield of Tuazon et al (1986) not used but may not be outside of range of uncertainty.
- 25 Sum of yields of 2,4-, 2,5-, and 3,4-dimethylbenzaldehyde from Smith et al (1999)
- 26 Sum of 2,4,5-, 2,3,5-, and 2,3,6-trimethylphenol from Smith et al (1999)
- Average of glyoxal yields of Bandow and Washida (1985b) and Smith et al (1999) and 3-methyl-3-hexene-2,5-dione of Smith et al (1999). The lower value of Tuazon et al (1986) is not used.
 Yields of glyoxal and 3-methyl-3-hexene-2,5-dione are assumed to be equal.
- 28 Average of Bandow and Washida (1985b) and Smith et al (1999). The value of Tuazon et al (1986) is not used because of the higher NO_x levels and for consistency with other assignments.
- 29 Average of Bandow and Washida (1985b) and Atkinson and Aschmann (1994). The lower yield of Tuazon et al (1986) is not used but may not be outside of range of uncertainty.
- 30 The 3,5-dimethylbenzaldehyde yield from Smith et al (1999) is used.
- 31 The 2,4,6-trimethylphenol yield from Smith et al (1999) is used.
- 34 The yield from Bandow and Washide (1985b) is used. The data of Smith et al (1999) appear to be high and the data from Tuazon et al (1986) was not used for consistency with assignments for the other trimethylbenzenes.
- [b] Nitrate yield for each peroxy reaction. Total nitrate yield is less because not all pathways involve peroxy reactions.

Here, "Bz" refers to the aromatic ring, and n7 and n8 refer to the nitrate yields assumed for aromatics with 7 or 8 carbons, which are derived as discussed below. In terms of SAPRC-07 model species, these overall processes are represented as

TOLUENE + OH \rightarrow (1-n7) {RO2C + xBALD} + (n7) zRNO3 + yR6OOH C2-BENZ + OH \rightarrow (1-n8) {RO2C + PROD2} + (n8) Zrno3 + yR6OOH

In general, the model species "BALD" is used to represent aromatic aldehydes such as benzaldehyde and tolualdehyde, PROD2 is used to represent aromatic ketones such as methyl phenyl ketone and methyl benzyl ketone, RNO3 is used to represent the organic nitrates formed from peroxy + NO reactions in the aromatic and other systems, and R6OOH is used to represent the hydroperoxides formed in the reactions off the aromatic ring.

<u>Reactions on the Aromatic Ring.</u> The major uncertainty concerning the reactions of aromatics with OH radicals concern the subsequent reactions after OH adds to the aromatic ring. Information and data concerning what is known about these processes is discussed by Calvert et al (2002), and that discussion is not duplicated here. The general model we assume for these reactions, which is probably an oversimplification of what really happens, is shown on Figure 2, using benzene as an example. The processes are assumed to be analogous for the substituted benzenes such as toluene, xylenes, etc., except that the number of reactions and products are much greater because of various possible positions of the substituents on the intermediates and the products.

The products that are known to be formed and whose yields have been quantified include the phenols and cresols, and the α -dicarbonyls (phenol and glyoxal in the case or benzene). The formation of phenols is generally assumed to occur by OH abstraction of the initial OH - aromatic adduct, as shown on Figure 2 as "A". The observed yields of these phenolic products are then used to derive the branching ratio (a)/(1-a) as shown on the figure. The co-product is HO₂, formed without the intermediacy of any peroxy radicals and without any NO to NO₂ conversions.

The processes forming the α -dicarbonyls are more uncertain, but the most chemically reasonably process involves O₂ addition to form a peroxy radical that then internally adds to the double bonds to form an allylic-stabilized bicyclic radical, which subsequently reacts to form the α -dicarbonyl(s) as shown on Figure 2 as the processes leading to product set "B". The predicted co-products are the monounsatured 1,4-dicarbonyls, such as the 2-butene 1,4-dial predicted for the benzene system. These products are indeed observed (Calvert et al, 2002, and references therein), though the total yields are generally much less than the total α -dicarbonyl yields. This could be due to other, unknown, processes leading to the α -dicarbonyls, or with problems with quantifying the unsaturated 1,4-dicarbonyls, which are highly reactive. In any case, because of lack of available information and chemically reasonable alternatives to explain the products that are observed, we assume that the processes leading to "B" as indicated on Figure 2 are the only processes in the forming the α -dicarbonyls in the primary OH + aromatic reactions, and that the unsaturated 1,4-dicarbonyls are the corresponding co-products. The yields of the model species used to represent the unsaturated 1,4-dicarbonyls (discussed below) are then set as the total yields of the measured α -dicarbonyl products. The total α -dicarbonyl and phenolic product yields are used to determine the branching ratio indicated as (b)/(1-b) on Figure 2.

Note that this process that are assumed to account for the α -dicarbonyl formation involve the intermediacy of a peroxy radical that converts NO to NO₂ in the processes of forming these products, but that can also react with NO to form an alkyl nitrate ("C" on Figure 2), react with HO₂ to form a highly oxygenated bicyclic hydroperoxide ("D" on Figure 2), or react with other peroxy radicals to form other products (not shown on the figure). The hydroperoxides formed in the HO₂ reaction (e.g., "D") are represented by a separate model species RAOOH because they are expected to have higher PM formation

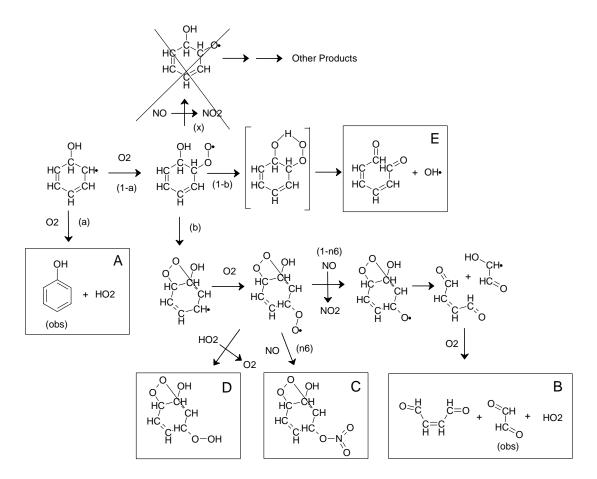


Figure 2. Reactions of the OH - aromatic ring adduct that are assumed in the current mechanism. The example shown is for benzene, but analogous reactions are assumed for the alkylbenzenes.

potential than other hydroperoxides, though they could be lumped with R6OOH if SOA predictions are not important. The general procedures used for representing products formed from peroxy reactions in this mechanism have been discussed previously, and these procedures are employed for these α dicarbonyl and mono-unsaturated 1,4-dicarbonyl products.

The sum of the measured yields of the phenolic and α -dicarbonyl products from the OH addition reactions, the aromatic aldehydes from the abstraction reactions off the aromatic ring, and estimated nitrate yields from the peroxy + NO reactions (discussed below) is not sufficient to account for all the processes involved in the OH reactions of toluene, xylene, and trimethylbenzenes (Calvert et al, 2002), so additional processes must also occur. The results of aromatic - NO_x environmental chamber experiments at various NO_x levels cannot be simulated by mechanisms that assume that yields of the photoreactive aromatic products such as α -dicarbonyls or the monounsaturated 1,4-dicarbonyls are affected by total NO_x levels, and most of the available product data for the α -dicarbonyls from methylbenzenes do not indicate a NO_x -dependence on α -dicarbonyl yields at the NO_x levels relevant to the atmosphere and the chamber experiments used for mechanism evaluation. This rules out mechanisms involving competitions between unimolecular reactions of peroxy radicals and reactions of peroxy radicals with NO, such as between (b) and (x) shown on Figure 2.

An additional consideration concerning potential competing processes is the fact that the direct reactivity experiments of Carter and Malkina (2002) indicate that the SAPRC-99 mechanism has too many NO to NO₂ conversions in the reactions of aromatics with OH. We were unable to come up with chemically reasonable mechanisms for α -dicarbonyl, phenol or cresol, or aromatic aldehyde formation that involved fewer NO to NO₂ conversions, which leaves only the remaining process(es) forming the remaining products. Because of this, and also to avoid introducing competitions between unimolecular and peroxy + NO reactions, we assume that the additional process involves a 6-member ring H-shift of the aromatic - OH - O₂ adduct, giving rise to formation of a di-unsaturated 1,6-dicarbonyl and OH radicals, shown as process (1-b) and "E" on Figure 2. This is a competition between two unimolecular reactions and thus the photoreactive product yields are predicted to be independent of NO_x, and the direct formation of OH radicals in this set of reactions involves two fewer NO to NO₂ conversions than assumed for these unknown processes in the SAPRC-99 mechanism. Therefore, this is used in the current mechanism to represent all the processes that are not otherwise accounted for by the observed formation of aromatic aldehyde, phenolic, and α -dicarbonyl products and the estimated formation of organic nitrates. The model species used to represent these di-unsaturated 1,6-dicarbonyls is discussed below.

Estimation of Nitrate Formation Reactions. The mechanisms involving OH abstractions off the aromatic ring, and also the mechanism involving the formation of the α -dicarbonyls and the monounsaturated 1,4-dicarbonyls all involve the intermediacy of peroxy radicals that can react with NO to form the corresponding nitrate. The only data available concerning nitrate formation from peroxy + NO reactions in alkylbenzene systems concerns the observed formation of benzyl nitrate in the toluene system, for which the average of the yields tabulated by Calvert et al (2002) is ~0.8%. This is attributed to the reaction of benzyl peroxy radicals with NO (shown above), for which the competing process is formation of the alkoxy radical that reacts with O_2 to form benzaldehyde. Based on this and the benzaldehyde yield used in our toluene mechanism (discussed below), we derive an overall nitrate yield for the benzyl peroxy radical to be 10.6%. This can be compared with the 13.5% nitrate yield predicted by the mechanism generation system for 7 carbons for standard secondary alkylperoxy radicals formed in the alkane photooxidation system (Carter, 2000a). Based on this, we assume that nitrate yields for all peroxy radicals in aromatic systems, whether resulting from abstractions by OH off the ring or formation of α dicarbonyls following OH + aromatic ring additions, are 78.5% those estimated for secondary alkyl peroxy radicals. Figure 3 shows the dependence of the nitrate yields on carbon number that is used when deriving aromatic mechanisms for SAPRC-07. The nitrate yields are assumed to range from $\sim 8\%$ for benzene (n6) to $\sim 21\%$ for aromatics with carbon numbers greater than ~ 13 (n13+).

Assignments of Branching Ratios and Product Yields. Table 9 gives the measured or estimated yields from the known products from benzene, toluene, the xylenes, and the trimethylbenzenes that are used as the basis for the aromatic mechanisms derived for this work. Footnotes to the table indicate the basis for the assignments or estimates used. These were used, in conjunction with the nitrate yield estimates derived above, as the basis for deriving the branching ratios for all the reactions in the mechanisms for these aromatics. Note that, as discussed above, the total yields of the model species used for the mono-unsaturated 1,4-dicarbonyls were set to the sum of the glyoxal, methyl glyoxal, and biacetyl yields shown on Table 9, and the yields of the model species representing the di-unsaturated 1,6-dicarbonyls was set at 1 - the sum of the aromatic aldehyde, phenol or cresol, α -dicarbonyl, and estimated nitrate yields.

For the other alkylbenzenes or model species used to represent groups of alkylbenzenes with similar structures and carbon numbers, the mechanisms were derived based on estimates for reactions at various positions on the molecule and other estimates, as follows. The total rate constants for abstraction reactions off the aromatic ring were derived using structure-reactivity estimates, using the OH abstraction rate parameters given on Table 3, above. These total non-ring rate constants are given for the various aromatic model species on Table 10, along with the substituents assumed for the various model

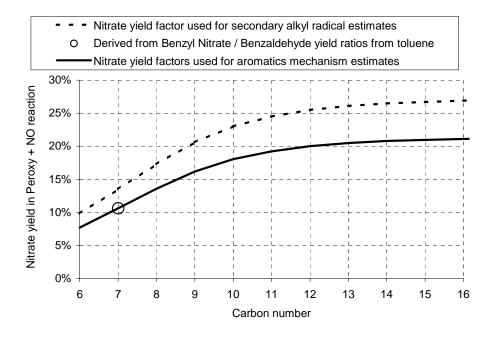


Figure 3. Nitrate yield factors used for estimating aromatic oxidation mechanisms

species used to represent groups of compounds. The total rates for additions to the aromatic ring were estimated by assuming they were the same as to those derived for the methylbenzene with the most similar structure, as indicated on Table 10. The ring addition reactions for those compounds were derived from the total rate constant and the estimated extent of abstraction off the aromatic ring derived from the aromatic aldehyde and estimated off-ring abstraction rate constant derived from the aromatic aldehyde and estimated off-ring abstraction rate constant derived from the aromatic aldehyde and estimated on Table 9. The fractions of ring additions vs. off-ring abstractions were derived from the ratio of the estimated rate constants for the two processes, and are shown on Table 10. Note that for the compounds listed on Table 9 the mechanisms used the values derived based on the measured or estimated product yields shown on that table, not based on the estimated rate constants shown on Table 10. Table 10 shows the differences between the off-ring abstraction fractions derived using these two methods for these compounds.

The products formed from the off-ring abstraction reactions are represented by the organic nitrate model species RNO3 and either the aromatic aldehyde model species BALD or the reactive ketone model species PROD2, depending on the substituent. The RNO3 yield was derived from the carbon number as discussed above. If the substituent is a methyl group the reaction was expected to form an aromatic aldehyde and the product was represented by the benzaldehyde model species BALD. Otherwise, the products are assumed to be primarily ketones and are represented by PROD2.

The products used to represent those formed from the reactions following the addition to the aromatic ring were derived based on those derived for the corresponding reactions of ethylbenzene, a xylene, or a trimethylbenzene, depending on the structure of the compound or group of compounds being represented. The ring-reaction products for ethylbenzene were used for the ring reactions products for the monoalkylbenzenes, the ring-reaction products for o-xylene were used for all 1,2-disubstituted benzenes, those for 1,2,3-trimethylbenzene were used for all the 1,2,3-trisubstituted benzenes, and similarly for the other isomers. The ring-reaction products for ethylbenzene were derived from those derived for toluene,

Table 10.Rate constants and assumptions used to estimate fractions of reaction of on and off the aromatic ring for the reactions of OH with
aromatic compounds or groups of compounds for which mechanistic parameters have been derived.

Compound or detailed model	Ra	te Constant	[a]	Ring k	Non-Rin	g Rxn.	Substituents [c]
species group	Total	Non-Ring	Ring	Based on	Expt [b]	Est'd	Substituents [c]
Toluene	5.58e-12	4.92e-13	5.18e-12	Toluene	7%	9%	methyl
o-Xylene	1.36e-11	9.85e-13	1.29e-11		5%	7%	dimethyl
m-Xylene	2.31e-11	9.85e-13	2.20e-11		5%	4%	dimethyl
p-Xylene	1.43e-11	9.85e-13	1.28e-11	p-Xyl.	10%	7%	dimethyl
1,2,3-Trimethyl benzene	3.27e-11	1.48e-12	3.11e-11	124-TMB		5%	trimethyl
1,2,4-Trimethyl benzene	3.25e-11	1.48e-12	3.11e-11	124-TMB	4%	5%	trimethyl
1,3,5-Trimethyl benzene	5.67e-11	1.48e-12	5.47e-11	135-TMB	4%	3%	trimethyl
Ethylbenzene	7.00e-12	2.05e-12	5.18e-12	Toluene		28%	ethyl
n-Propyl benzene	5.80e-12	3.64e-12	5.18e-12	Toluene		41%	1-propyl
o-Ethyl toluene	1.19e-11	2.54e-12	1.29e-11	o-Xyl.		16%	methyl ethyl
m-Ethyl toluene	1.86e-11	2.54e-12	2.20e-11	m-Xyl.		10%	methyl ethyl
p-Ethyl toluene	1.18e-11	2.54e-12	1.28e-11	p-Xyl.		17%	methyl ethyl
Isopropyl benzene	6.30e-12	1.68e-12	5.18e-12			24%	2-propyl
1-Methyl-4-isopropylbenzene	1.45e-11	2.17e-12	1.28e-11	p-Xyl.		14%	methyl 2-propyl
t-Butyl benzene	4.50e-12	5.13e-13	5.18e-12			9%	t-butyl
C10 monosubstituted benzenes	9.58e-12	4.40e-12	5.18e-12	Toluene		46%	0.33 n-butyl + 0.33 2-methyl-1-propyl + 0.34 1-methyl-1-propyl
C11 monosubstituted benzenes	1.10e-11	5.82e-12	5.18e-12			53%	0.33 n-pentyl + 0.33 3-methyl-1-butyl + 0.34 1-methyl-1-butyl
C12 monosubstituted benzenes	1.24e-11	7.25e-12	5.18e-12	Toluene		58%	
C13 monosubstituted benzenes	1.38e-11	8.67e-12	5.18e-12	Toluene		63%	
C14 monosubstituted benzenes	1.53e-11	1.01e-11	5.18e-12	Toluene		66%	As above, but with -CH2- added
C15 monosubstituted benzenes	1.67e-11	1.15e-11	5.18e-12	Toluene		69%	
C16 monosubstituted benzenes	1.81e-11	1.29e-11	5.18e-12	Toluene		71%	
o-C10 disubstituted benzenes	1.64e-11		1.29e-11	o-Xyl.		21%	
m-C10 disubstituted benzenes	2.55e-11	3.51e-12	2.20e-11	m-Xyl.		14%	0.25 methyl n-propyl + 0.25 methyl isopropyl + 0.5 diethyl
p-C10 disubstituted benzenes	1.64e-11		1.28e-11	p-Xyl.		21%	
o-C11 disubstituted benzenes	1.82e-11		1.29e-11	o-Xyl.		30%	0.24 mothed (2 motel 1 moned) + 0.22 othed is a more d + 0.22
m-C11 disubstituted benzenes	2.74e-11	5.40e-12	2.20e-11	m-Xyl.		20%	0.34 methyl (2-metyl-1-propyl) + 0.33 ethyl isopropyl + 0.33
p-C11 disubstituted benzenes	1.82e-11		1.28e-11	p-Xyl.		30%	ethyl n-propyl
o-C12 disubstituted benzenes	1.90e-11		1.29e-11	o-Xyl.		32%	0.25 methyl (3-methyl-1-butyl) + 0.25 ethyl (1-methyl-1-propyl)
m-C12 disubstituted benzenes	2.82e-11	6.14e-12	2.20e-11	m-Xyl.		22%	
p-C12 disubstituted benzenes	1.90e-11		1.28e-11	p-Xyl.		32%	+ 0.25 propyl isopropyl + 0.25 ethyl n-butyl
o-C13 disubstituted benzenes	2.05e-11		1.29e-11			37%	0.25 other (2 mother 1 here 1) + 0.25 mound (1 mother 1 1 mound)
m-C13 disubstituted benzenes	2.96e-11	7.63e-12				26%	0.25 ethyl (3-methyl-1-butyl) + 0.25 propyl (1-methyl-1-propyl)
p-C13 disubstituted benzenes	2.05e-11		1.28e-11			37%	+ 0.25 (2-methyl-1-propyl) isopropyl + 0.25 ethyl n-pentyl

Table 10 (continued)

Compound or detailed model	Ra	ate Constant	[a]	Ring k	Non-Ring	, Rxn.	Substituents [c]
species group	Total	Non-Ring	Ring	Based on	Expt [b] I	Est'd	Substituents [c]
o-C14 disubstituted benzenes	2.19e-11		1.29e-11	o-Xvl.	4	41%	
m-C14 disubstituted benzenes	3.11e-11	9.05e-12	2.20e-11			29%	
p-C14 disubstituted benzenes	2.19e-11		1.28e-11		2	41%	
o-C15 disubstituted benzenes	2.33e-11		1.29e-11	o-Xyl.	2	45%	_
m-C15 disubstituted benzenes	3.25e-11	1.05e-11	2.20e-11	m-Xyl.		32%	As above, but with -CH2- added
p-C15 disubstituted benzenes	2.33e-11		1.28e-11	p-Xyl.	4	45%	
o-C16 disubstituted benzenes	2.48e-11		1.29e-11	o-Xyl.	2	48%	
m-C16 disubstituted benzenes	3.39e-11	1.19e-11	2.20e-11	m-Xyl.	-	35%	
p-C16 disubstituted benzenes	2.47e-11		1.28e-11	p-Xyl.		48%	
1,2,3-C10 trisubstituted benzenes	3.41e-11		3.11e-11	124-TMB		9%	
1,2,4-C10 trisubstituted benzenes	3.41e-11	3.03e-12	3.11e-11	124-TMB		9%	Dimethyl ethyl
1,3,5-C10 trisubstituted benzenes	5.77e-11		5.47e-11	135-TMB		5%	
1,2,3-C11 trisubstituted benzenes	3.57e-11			124-TMB	-	13%	
1,2,4-C11 trisubstituted benzenes	3.57e-11	4.60e-12		124-TMB		13%	0.5 dimethyl propyl + 0.5 methyl diethyl
1,3,5-C11 trisubstituted benzenes	5.93e-11			135-TMB		8%	
1,2,3-C12 trisubstituted benzenes	3.66e-11		3.11e-11	124-TMB		15%	0.34 dimethyl 2-methyl-1-propyl + 0.33 methyl ethyl isopropyl
1,2,4-C12 trisubstituted benzenes	3.66e-11	5.47e-12		124-TMB		15%	+ 0.33 methyl ethyl n-propyl
1,3,5-C12 trisubstituted benzenes	6.01e-11			135-TMB		9%	
1,2,3-C13 trisubstituted benzenes	3.81e-11			124-TMB		18%	0.34 methyl ethyl 2-methyl-1-propyl + 0.33 methyl ethyl n-butyl
1,2,4-C13 trisubstituted benzenes	3.81e-11	7.00e-12		124-TMB		18%	+ 0.33 methyl propyl isobutyl
1,3,5-C13 trisubstituted benzenes	6.17e-11			135-TMB		11%	
1,2,3-C14 trisubstituted benzenes	3.93e-11		3.11e-11	124-TMB		21%	0.25 methyl ethyl 3-methyl-1-butyl + 0.25 methyl n-propyl n-
1,2,4-C14 trisubstituted benzenes	3.93e-11	8.16e-12		124-TMB		21%	butyl + 0.25 ethyl isopropyl n-propyl
1,3,5-C14 trisubstituted benzenes	6.28e-11		5.47e-11	135-TMB	-	13%	
1,2,3-C15 trisubstituted benzenes	4.04e-11		3.11e-11	124-TMB		23%	
1,2,4-C15 trisubstituted benzenes	4.04e-11	9.31e-12		124-TMB		23%	methyl-1-propyl + methyl propyl 1-methyl-1-butyl + ethyl
1,3,5-C15 trisubstituted benzenes	6.40e-11		5.47e-11	135-TMB		15%	isopropyl 2-methyl-1-propyl
1,2,3-C16 trisubstituted benzenes	4.17e-11			124-TMB			0.25 ethyl propyl 3-methyl-1-butyl + 0.25 ethyl propyl 1-
1,2,4-C16 trisubstituted benzenes	4.17e-11	1.06e-11	3.11e-11	124-TMB			methyl-1-butyl + methyl propyl 1,3-dimethyl-1-butyl + 0.25
1,3,5-C16 trisubstituted benzenes	6.52e-11		5.47e-11	135-TMB	-	16%	propyl isopropyl 2-methyl-1-propyl

[a] Rate constant in cm³ molec⁻¹ s⁻¹. "Total" is total rate constant is rate constant used in the mechanism, either experimental or estimated. "Non-Ring" is total rate constant for abstraction at various positions off the aromatic ring, estimated using the group additivity factors shown in Table 4. "Ring" is estimated rate constant for addition to the aromatic ring, derived by assuming the same aromatic ring addition rate constant as the indicated compound.

[b] Derived from the measured yields of the expected non-ring abstraction product, corrected for estimated nitrate formation, relative to the total rate constant. These can be compared with the estimated ratios of non-ring reaction, derived from the estimated ring and non-ring rate constants.

[c] Substituents assumed when estimating rate constants for abstraction reactions off the aromatic ring.

taking into account estimated differences in off-ring reactions and nitrate yields, and with the ratio of the photoreactive and non-photoreactive model species used for the mono-unsaturated 1,4-dicarbonyls adjusted to fit the chamber data for ethylbenzene (see discussion of these products, below). The ring reaction products for the xylene and trimethylbenzene isomers were derived from the product data for those compounds as shown on Table 9, ratio of the photoreactive and non-photoreactive model species used for the mono-unsaturated 1,4-dicarbonyls adjusted to fit the chamber data for those compounds. These are summarized on Table 11.

The mechanistic assignments shown on Table 9, Table 10, Table 11 and Figure 3 were used to derive overall mechanisms for the individual aromatics or groups or aromatics as listed on Table 10. The resulting overall rate constants are given on Table B-4 and the mechanisms are given in Table B-2 in Appendix B. Footnotes to Table B-4 indicate the sources of the rate constants that were used.

Representation of Unsaturated Dicarbonyl Products

As discussed above, the co-products assumed to be formed with the α -dicarbonyls in the ring opening products are the monounsaturated 1,4-dicarbonyls, and the ring opening reactions not involving these products are assumed to be di-unsaturated 1,6-dicarbonyls. For the benzene system, these consist of 2-butene-1,4-dial and 2,4-hexadienedial as shown on Figure 2, while for the methylbenzenes various methyl substituted isomers can be formed, with relative yields depending on the position of OH addition to the double bond, and also where the O₂ adds to the OH - aromatic adduct. Estimated distributions of these products for the various methylbenzene isomers are shown on Table 12. These estimates were derived based on estimated fractions of reaction of OH radicals at various positions of the molecules and estimated branching ratios for O₂ addition at the various positions of the OH + aromatic adducts, adjusted to be consistent with the observed yields of the α -dicarbonyl co-products¹.

This product distribution can serve as the basis for deriving explicit or semi-explicit mechanisms for the OH reactions of these aromatics. However, for airshed and reactivity simulations a more generalized mechanism, with a more limited number of model species, is needed. The model species used to represent these products in this version of the mechanism is indicated on Table 12. The reasoning behind this representation, and the derivations of their mechanisms, are discussed below. Note that this is the same number of model species used to represent uncharacterized ring fragmentation products in SAPRC-99, but in this case the mechanisms are derived based on estimations for actual compounds.

Available data and theories concerning the atmospheric reactions of these unsaturated dicarbonyl ring-opening products are discussed by Calvert et al (2002). These compounds react at significant rates with OH radicals and O_3 and information is available concerning the rate constants for representative compounds. These compounds can also photolyze at significant rates under atmospheric conditions, and absorption cross section data are also available for representative compounds. The quantum yields are more uncertain but measurements of photolysis consumption rates have been made in the Euphore outdoor chamber that can serve as a basis for estimating overall quantum yields for consumption by photolysis. The extent to which these photolysis reactions form radicals is a very important factor affecting the contribution of these products to the overall reactivity of the aromatic starting material. The limited product and environmental chamber reactivity data indicate that photolysis to form radicals is important for the mono-unsaturated 1,4-dialdehydes and aldehyde-ketones, but that the photolysis of the mono-unsaturated 1,4-diketones and the di-unsaturated 1,6-dicarbonyls is much less

¹ These estimates were made as part of the initial effort to derive explicit aromatics mechanisms, which is beyond the scope of the present report.

Table 11.Model species used to represent non-nitrate products from the reactions of OH radicals at
aromatic rings for various types of ring structures. Yields are normalized to OH ring
addition only, excluding nitrate formation.

	A [a]			В	[b]			B, C, D	Е
Ring structure	CRES + HO2	xGLY	xMGLY	xBACL	xAFG1+2 [c]	AFG1/2 [d]	xAFG3 [e]	Peroxy Total [f]	AFG3 + OH [e]
Benzene	12%	31%			31%	0.11		31%	31%
Toluene	34%	29%	18%		47%	1.00		29%	29%
Ethylbenzene [g]		(ba	used on tolu	iene)		0.39	(sa	me as tolu	ene)
o-Xylene	21%	10%	29%	23%	62%	1.00		10%	10%
m-Xylene	25%	12%	46%		58%	2.33		12%	12%
p-Xylene	31%	37%	14%		14%	0.67	37%	37%	37%
1,2,3-Trimethylbenzene	9%	9%	23%	56%	88%	1.00		9%	9%
1,2,4-Trimethylbenzene	24%	9%	50%	14%	55%	0.25	19%	9%	9%
1,3,5-Trimethylbenzene	17%		79%		79%	1.00			

[a] Pathway on Figure 2 that these model species are being used to represent.

[b] Yields depend on nitrate yield in peroxy + NO reactions, and are shown for nitrate yields of zero. Actual yields are (tabulated yields) x (1-nx), where "nx" refers to the nitrate yield for carbon number "x", determined as shown on Figure 3. The prefix "x" is used to indicate that they are formed following reactions of peroxy radicals with NO (see discussion of the base mechanism).

- [c] This is the total yield of monounsaturated 1,4 dialdehydes or aldehyde-ketones, represented by xAFG1 + xAFG2.
- [d] This is the ratio of the xAFG1 to xAFG2 yield, which is adjusted to aromatic NO_x chamber data for the indicated compound
- [e] AFG3 is the model species used to represent both monounsaturated 1,4-diketones and di-unsaturated 1,6-dicarbonyls.
- [f] This is the total level of peroxy radicals in the reaction, and also the total NO to NO₂ conversion + nitrate formation. The yield of RO2C, representing NO to NO₂ conversion, is given by the tabulated value x (1-nx), and the nitrate yield, represented by RO2XC + zRNO3, is given by the tabulated value x (nx), where "nx" is the nitrate yield factor as indicated in Footnote [b]. The tabulated values also give the yields of yRAOOH, which is used to represent the
- [g] The yields are based on those derived for toluene, but are slightly different because of differences between the estimated and total rate constants. However, the AFG1/AFG2 yields (AFG1/2) were adjusted separately to fit the chamber experiments for ethylbenzene.

efficient, or forms primarily non-radical products. Calvert et al (2002), and references therein, should be consulted for details.

Based on this information, we use two model species, designated AFG1 and AFG2, to represent the highly photoreactive mono-unsaturated dialdehydes and aldehyde-ketones, and a separate model species, AFG3, to represent the less photoreactive unsaturated diketones and di-unsaturated dicarbonyls. Because the overall quantum yields for photolyses of the mono-unsaturated dialdehydes and aldehyde-ketones to form radicals are very important in affecting overall reactivity but are uncertain and may vary from compound to compound, these are treated as adjustable parameters in the mechanism. This is implemented by using two model species for these compounds that have exactly the same mechanisms, except that one (AFG1) photolyzes to form radicals, while the other (AFG2) photolyzes at the same rate but forms non-radical products. The total yields of these model species are set at the total estimated monounsaturated aldehyde yield as indicated on Table 12, while the yield of one relative to the other are

Ding fragmentation product	Methylbenzene Reactant						
Ring fragmentation product compound or type of compound	Toluene	Xylenes			Trimethylbenzenes		
compound of type of compound	Toluelle	0-	m-	p-	1,2,3-	1,2,4-	1,3,5-
Aldehydes and aldehyde-ketones (Re	epresented b	y AFG1 ar	nd AFG2)				
2-Butene-1,4-dial	0.15	0.19					
2-Methyl-2-butene-1,4-dial	0.12		0.19	0.11		0.11	
2,3-Dimethyl-2-butene-1,4-dial		0.03				0.12	
4-Oxo-2-penteneal	0.11	0.24	0.19		0.45		
2-Methyl-4-oxo-2-penteneal			0.10			0.10	0.64
3-Methyl-4-oxo-2-penteneal		0.05			0.18	0.11	
2,3-Dimethyl-4-oxo-2-penteneal					0.07		
Diketones (Represented by AFG3)							
3-Methyl-3-hexene-2,5-dione				0.29		0.08	
Diunsaturated dicarbonyls (Represent	ted by AFG	3)					
Methyl-substituted 1,4-	0.22	0.09	0.09	0.12	0.03	0.05	
hexadienedials	0.22	0.07	0.07	0.12	0.05	0.05	
6-Oxo-2,4-hepadienedial and	0.09	0.08	0.15	0.15	0.03	0.15	0.16
methyl substituted isomers	0.07	0.00	0.15	0.15	0.05	0.15	0.10
3,5-Octadiene-2,7-dione and methyl substituted isomers		0.03			0.03	0.03	

Table 12. Estimated yields for unsaturated dicarbonyl products in the OH reactions of the methylbenzenes for which α -dicarbonyl yield data are available.

adjusted to predict overall reactivities that are consistent with results of environmental chamber experiments with the various aromatics. This is equivalent to adjusting separately the overall quantum yields for formation of radical vs. non-radical products for photoreactive dicarbonyls for each compound without having to use a separate model species for each compound.

As indicated in footnotes to Table A-2 in Appendix A, the mechanisms for AFG1 and AFG2 was derived based on those estimated for the representative dialdehydes and diketones 2-butene 1,4-dial 2-methyl-2-butene-1,4-dial, 4-oxo-2-petenal, and 2-methyl-4-oxo-2-pentenal, and the mechanism for AFG3 was derived based on those estimated for the represented di-unsaturated dicarbonyl products 3-methyl 2,4-hexene-1,6-dial, 6-oxo-2,4-heptadienal, and 3,5-octadien-2,7-dione. The relative contributions of each are based on relative yields of these and similar products from the methylbenzenes, as indicated on Table 12. Use of a separate model species, based on mechanisms for 3-methyl-3-hexene-2,5-dione, to represent the mono-unsaturated diketones was examined in an initial version of this mechanism. However, but it was found that lumping it with the model species used for the di-unsaturated dicarbonyls gave essentially the same reactivity predictions for p-xylene and 1,2,4-trimethylbenzene, the only compounds for which reactivity data are available where these products are predicted to be formed. Therefore, it was determined that use of a separate model species to represent these mono-unsaturated diketones was not necessary.

The mechanisms for the reactions of these model species with OH and O_3 were derived using the enhanced mechanism generation system, using assignments for the specific compounds that are given on Table 13. The reactions of these species with NO₃ and O³P were assumed to be negligible compared to the other processes and are not included in the mechanism. The mechanism for the photolysis of AFG1 to form radicals is based on the assignments for the initial reactions that are also given on Table 13. Specific mechanisms were not generated for the photolyses of AFG2 to form stable Table 13.Mechanism estimation assignments made for representative un-saturated dicarbonyl
compounds for the purpose of generating mechanisms for the aromatic fragmentation
product model species AFG1-3.

Compou	nd, reaction, and rate parameters	Fraction
2-Butene	-1,4-dial	
ОН	Rate Constant = 5.29e-11 cm ³ molec ⁻¹ s ⁻¹ HCOCH=CHCHO + OH \rightarrow HCOCH(·)CH(CHO)OH HCOCH=CHCHO + OH \rightarrow H ₂ O + HCOCH=CHC(O)· Rate constant from Bierbach et al (1994). Branching ratios estimated by assuming that abstraction from CHO has a rate constant per CHO group as estimated acrolein.	44% 56%
O ₃	Rate Constant = $1.60e-18 \text{ cm}^3 \text{ molec}^{-1} \text{ s}^{-1}$ HCOCH=CHCHO + $O_3 \rightarrow$ HCOCHOO[excited] + HCOCHO Rate constant from Liu et al (1999).	
hν	Photolysis Set = BUTEDIAL, Quantum Yield = 0.723 HCOCH=CHCHO + $hv \rightarrow$ HCOCH=CHC(O)· + H. HCOCH=CHCHO + $hv \rightarrow$ HCO· + HCOCH=CH. The absorption coefficients are from Liu et al (1999) (file provided by Ken Sexton, University of North Carolina), normalized as discussed by Calvert et al (2002). The quantum yield is set to give the photolysis rate, relative to NO ₂ , of 0.18, based on data of Sorensen and Barnes (1998). Only the radical formation pathways (used for AFG1) are shown on this table stable compounds formed by AFG2 are represented by PROD2 regardless of the compounds used to derive the mechanisms. The radical- producing processes are uncertain, and the two shown are assumed to be most likely and to be equally important.	50% 50%
2-Methy OH	I-2-butene-1,4-dial Rate Constant = 9.63e-11 cm ³ molec ⁻¹ s ⁻¹ CH ₃ C(CHO)=CHCHO + OH → CH ₃ C(·)(CHO)CH(CHO)OH CH ₃ C(CHO)=CHCHO + OH → CH ₃ C(CHO)(OH)CH(·)CHO CH ₃ C(CHO)=CHCHO + OH → H ₂ O + CH ₃ C(CHO)=CHC(O)· The rate constant and branching ratios derived from estimated rate constants for reactions at various locations. Reaction by abstraction from CHO assumed to have same rate constant per CHO as assumed for acrolein. Addition to the double bond is calculated from OH addition rate constants for 1,4-butanedial x methacrolein / acrolein. The relative rates of addition at the various positions are assumed to be the same as used by the mechanism generation system for alkenes with 3 substituents about the double bond.	52% 17% 31%
O ₃	Rate Constant = 6.66e-18 cm ³ molec ⁻¹ s ⁻¹ CH ₃ C(CHO)=CHCHO + O ₃ \rightarrow CH ₃ COO[excited]CHO + HCOCHO CH ₃ C(CHO)=CHCHO + O ₃ \rightarrow HCOCHOO[excited] + CH ₃ C(O)CHO The rate constant is estimated from the O ₃ rate constants for 1,4-butanedial x methacrolein / acrolein. The branching ratios were derived by the mechanism generation system based on assignments for trisubstituted alkenes.	70% 30%
hν	Photolysis Set = BUTEDIAL, Quantum Yield = 0.723 CH ₃ C(CHO)=CHCHO + $h\nu \rightarrow$ H. + CH ₃ C(CHO)=CHC(O)· CH ₃ C(CHO)=CHCHO + $h\nu \rightarrow$ H. + CH ₃ CH=C(CHO)C(O)· CH ₃ C(CHO)=CHCHO + $h\nu \rightarrow$ HCO· + CH ₃ C(CHO)=CH.	25% 25% 25%

Compour	nd, reaction, and rate parameters	Fraction
	CH ₃ C(CHO)=CHCHO + $h\nu \rightarrow$ HCO· + CH ₃ C(·)=CHCHO The photolysis reaction is assumed to have the same absorption cross section and overall quantum yield as used for 2-butene-1,4-dial. The radical formation reactions shown above are assumed to have equal probability.	25%
4-Oxo-2-	penteneal	
	Rate Constant = 5.67e-11 cm ³ molec ⁻¹ s ⁻¹ CH ₃ C(O)CH=CHCHO + OH \rightarrow CH ₃ C(O)CH(OH)CH(·)CHO CH ₃ C(O)CH=CHCHO + OH \rightarrow CH ₃ C(O)CH(·)CH(CHO)OH CH ₃ C(O)CH=CHCHO + OH \rightarrow H ₂ O + CH ₃ C(O)CH=CHC(O)· Rate constant from Bierbach et al (1994). Branching ratios estimated based on ratio of total rate constant relative to the rate constant for abstraction from CHO based on that derived for acrolein. Equal probability OH addition at the two positions about the bond is assumed.	37% 37% 26%
O ₃	Rate Constant = $4.80e-18 \text{ cm}^3 \text{ molec}^{-1} \text{ s}^{-1}$ CH ₃ C(O)CH=CHCHO + O ₃ \rightarrow CH ₃ C(O)CHOO[excited] + HCOCHO CH ₃ C(O)CH=CHCHO + O ₃ \rightarrow HCOCHOO[excited] + CH ₃ C(O)CHO Rate constant from Liu et al (1999). Equal probability of reaction assumed for the two possible routes.	50% 50%
hν	Photolysis Set = 4OX2PEAL, Quantum yields = 1. CH ₃ C(O)CH=CHCHO + $hv \rightarrow$ HCOCH=CHC(O)· + CH ₃ · CH ₃ C(O)CH=CHCHO + $hv \rightarrow$ H. + CH ₃ C(O)CH=CHC(O)· CH ₃ C(O)CH=CHCHO + $hv \rightarrow$ HCOCH=CH. + CH ₃ C(O)· CH ₃ C(O)CH=CHCHO + $hv \rightarrow$ HCO· + CH ₃ C(O)CH=CH. Absorption cross sections from Calvert et al (2002). A high quantum yield is indicated by the photolysis rate measurements made in the Euphore chamber by Sørensen and Barnes (1998), and a unit quantum yield is assumed. Equal probability of reaction is assumed for the various possible radical formation routes shown above.	25% 25% 25% 25%
2-Methyl	l-4-oxo-2-pentenal	
OH	Rate Constant = 8.61e-11 cm ³ molec ⁻¹ s ⁻¹ CH ₃ C(O)CH=C(CH ₃)CHO + OH \rightarrow CH ₃ C(O)CH(OH)C(·)(CH ₃)CHO CH ₃ C(O)CH=C(CH ₃)CHO + OH \rightarrow CH ₃ C(O)CH(·)C(CH ₃)(CHO)OH Rate constant and branching ratios are derived from estimated rate constants for reactions at various locations. Reaction by abstraction from CHO assumed to have same rate constant as the analogous reaction of acrolein. Addition to double bond calculated from OH addition rate constants for 4-oxo-2-pentenal x methacrolein / acrolein. The reaction shown is assumed to be the major addition process.	62% 21%
O ₃	Rate Constant = $2.00e-17 \text{ cm}^3 \text{ molec}^{-1} \text{ s}^{-1}$ CH ₃ C(O)CH=C(CH ₃)CHO + O ₃ \rightarrow CH ₃ C(O)CHOO[excited] + CH ₃ C(O)CHO CH ₃ C(O)CH=C(CH ₃)CHO + O ₃ \rightarrow CH ₃ COO[excited]CHO + CH ₃ C(O)CHO The rate constant estimated from O ₃ rate constants for 4-oxo-2-pentenal x methacrolein / acrolein. The branching ratios were derived by the mechanism generation system based on assignments for trisubstituted alkenes.	30% 70%
hν	Photolysis Set = 4OX2PEAL, Quantum yields = 1. CH ₃ C(O)CH=C(CH ₃)CHO + $h\nu \rightarrow CH_3 + CH_3C(CHO)=CHC(O)$.	25%

Table 13 (continued)

Compou	nd, reaction, and rate parameters	Fraction
	$\begin{array}{l} CH_3C(O)CH=C(CH_3)CHO+h\nu\rightarrow H.+CH_3C(O)CH=C(CH_3)C(O)\cdot\\ CH_3C(O)CH=C(CH_3)CHO+h\nu\rightarrow CH_3C(O)\cdot+CH_3C(CHO)=CH.\\ CH_3C(O)CH=C(CH_3)CHO+h\nu\rightarrow HCO\cdot+CH_3C(\cdot)=C(CH_3)CHO\\ The photolysis reaction is assumed to have the same absorption cross section and overall quantum yield as used for 4-oxo-2-pentenal. The radical formation reactions shown above are assumed to have equal probability.\\ \end{array}$	25% 25% 25%
3-methy OH	12,4-hexene-1,6-Dial Rate Constant = 1.20e-10 cm ³ molec ⁻¹ s ⁻¹ CH ₃ C(=CHCHO)CH=CHCHO + OH → H ₂ O + CH ₃ C(=CHC(O)·)CH=CHCHO CH ₃ C(=CHCHO)CH=CHCHO + OH → H ₂ O + CH ₃ C(=CHCHO)CH=CHC(O)· CH ₃ C(=CHCHO)CH=CHCHO + OH → CH ₃ C(=CHCHO)CH(·)CH(CHO)OH Rate constant and branching ratios estimated from sum of estimated rate constants for reactions at various positions. Rate constant for abstraction from CHO assumed to be same as for analogous reaction of acrolein. Rate constant for addition to double bond estimated from addition rate constant estimated from addition rate constant for 2,4- hexene-1,6-dial x rate constant for isoprene / rate constant for 1,3-butadiene. The addition rate constant for 2,4-hexene-1,6-dial is estimated from the total rate constant of 9.00e-11cm ³ molec ⁻¹ s ⁻¹ for that compound and the estimated for acrolein. The total rate constant for 2,4-hexene-1-6-dial is representative of values reported by Klotz et al (1995, 1999) for the trans,trans and the cis,trans isomers. The addition reaction shown is assumed to be the major process.	12% 12% 75%
O3	Rate Constant = 2.01e-17 cm ³ molec ⁻¹ s ⁻¹ CH ₃ C(=CHCHO)CH=CHCHO + O ₃ \rightarrow CH ₃ C(O)CH=CHCHO + HCOCHOO[excited] CH ₃ C(=CHCHO)CH=CHCHO + O ₃ \rightarrow HCOCHO + CH ₃ COO[excited]-CH=CHCHO CH ₃ C(=CHCHO)CH=CHCHO + O ₃ \rightarrow HCOCHO + CH ₃ C(CHOO[excited])=CHCHO CH ₃ C(=CHCHO)CH=CHCHO + O ₃ \rightarrow CH ₃ C(CHO)=CHCHO + HCOCHOO[excited] The rate constant is estimated from rate constants for 2,4-hexene-1,6-dial x isoprene / 1,3-butadiene. The rate constant used for 2,4-hexene-1,6-dial is 1.00e-17 cm ³ molec ⁻¹ s ⁻¹ , based on the upper limit rate constant of Klotz et al (1995). Equal probability is assumed for reactions at the various positions, as shown above.	25% 25% 25% 25%

Table 13 (continued)

Compound, reaction, and rate parameters

6-oxo	24	4-he	ntadie	nal
0 0/10	<i>–</i> ,	1 110	pradic	inui

	t-neptadienal	
ОН	Rate Constant = 7.51e-11 cm ³ molec ⁻¹ s ⁻¹ CH ₃ C(O)CH=CH-CH=CHCHO + OH \rightarrow H ₂ O + CH ₃ C(O)CH=CH-CH=CHC(O)·	20%
	$CH_{3}C(O)CH=CH-CH=CHCHO + OH \rightarrow CH_{3}C(O)CH=CH-CH(·)CH(CHO)OH$	40%
	$CH_{3}C(O)CH=CH-CH=CHCHO + OH \rightarrow CH_{3}C(O)CH(OH)CH(·)CH=CHCHO$	40%
	The rate constant and branching ratios estimated from estimated rate constants for	1070
	reactions at various positions. Rate constant for abstraction from CHO assumed to be	
	same as for analogous reaction of acrolein. Rate constant for addition to double bond	
	assumed to be the same as the analogous reaction of 1,4-hexadiene-1,6-dial, derived as	
	indicated above for 3-methyl-2-4-hexene-1,6-dial. The addition reactions shown are	
0	assumed to be the major processes, and equal probability for each is assumed.	
O_3	Rate Constant = $1.00e-17 \text{ cm}^3 \text{ molec}^{-1} \text{ s}^{-1}$	25%
	$CH_{3}C(O)CH=CH-CH=CHCHO + O_{3} \rightarrow CH_{3}C(O)CHO + HCOCH=CHCHOO[excited]$	2370
	$CH_3C(O)CH=CH-CH=CHCHO + O_3 \rightarrow HCOCH=CHCHO +$	25%
	CH ₃ C(O)CHOO[excited]	
	$CH_3C(O)CH=CH-CH=CHCHO + O_3 \rightarrow HCOCHO +$	25%
	CH ₃ C(O)CH=CHCHOO[excited]	
	$CH_{3}C(O)CH=CH-CH=CHCHO + O_{3} \rightarrow CH_{3}C(O)CH=CHCHO + O_{3} \rightarrow CH_{3}C(O)CH + O_{3} $	25%
	HCOCHOO[excited]	
	The rate constant is assumed to be the same as that assigned for 3,4-hexene-1,6-dial, based on the upper limit data of Klotz et al (1995). Equal probability of reaction at the	
	various positions is assumed.	
3.5-octad	lien-2,7-dione	
	Rate Constant = $6.02e-11 \text{ cm}^3 \text{ molec}^{-1} \text{ s}^{-1}$	
011	$CH_3C(O)CH=CH-CH=CHC(O)CH_3 + OH \rightarrow CH_3C(O)CH=CH-$	100%
	CH(·)CH(OH)C(O)CH ₃	
	The rate constant for addition to the double bond is assumed to be the same as that	
	derived for 2,4-hexadiene-1,6-dial, as indicated above for 3-methyl-2,4-hexene-1,6-	
0	dial. The reaction shown is assumed to be the major process.	
O_3	Rate Constant = $1.00e-17 \text{ cm}^3 \text{ molec}^{-1} \text{ s}^{-1}$	50%
	$CH_{3}C(O)CH=CH-CH=CHC(O)CH_{3} + O_{3} \rightarrow CH_{3}C(O)CHO + CH_{3}C(O)CH=CHCHOO[excited]$	3070
	$CH_3C(O)CH=CH-CH=CHC(O)CH_3 + O_3 \rightarrow CH_3C(O)CH=CHCHO +$	50%
	CH ₃ C(O)CHOO[excited]	
	The rate constant is assumed to be the same as that assigned for 3,4-hexene-1,6-dial,	
	based on the upper limit data of Klotz et al (1995). Equal probability of reaction at the	
	various positions is assumed.	

products; the unspecified products formed are assumed to be moderately reactive and are represented by the model species PROD2. The overall mechanisms that were derived for these model species using this method are given with the listing of the base mechanism on Table A-2 in Appendix A.

The absorption cross sections and quantum yields for the photolyses of AFG1 and AFG2 were derived from those for 2-butene-1,4-dial and 4-oxo-2-pentenal, assuming those for 2-methyl-2-butene-1,4-dial and 2-methyl-4-oxo-2-pentenal are the same as those for 2-butene-1,4-dial and 4-oxo-2-pentenal, respectively. The derivations of the absorption cross sections and quantum yields used are indicated on Table 13, and plots of the action spectra (absorption cross sections x overall quantum yields) for these two compounds are shown on Figure 4, where they are compared with that derived for AFG1 and AFG2, which is the weighed average based on ratios of these compounds used to derive the rate constants and mechanisms for the other reactions (see footnotes to Table A-2 in Appendix A). The action spectrum for AFG1,2 most closely resembles that for 4-oxo-2-pentenal because of the higher absorption cross sections and quantum yields and also because of the higher weighting of the aldehyde-ketone products (68%) compared to the dialdehyde products (32%).

Note that although this representation uses the same number of model species as SAPRC-99 to represent the unspecified non- α -dicarbonyl aromatic ring opening products, the meaning and the mechanisms of these species is different. In SAPRC-99 the model species DCB1 is used to represent nonphotoreactive product species, DCB2 represents photoreactive products with action spectra like α dicarbonyls, and DCB3 represents photoreactive products with action spectra like acrolein. The yields of DCB1 for various aromatics were set more or less arbitrarily, while those for DCB2 and DCB3 were adjusted to fit the aromatics - NO_x chamber data, with species with the different action spectra being needed to simulate experiments using differing light sources. In this mechanism, the total yields are set based on other product data or estimates that are independent of the chamber data, and only the AFG1/AFG2 yield ratio is adjusted to fit the chamber data. Note that the action spectra are derived independently of the chamber data, with no adjustments to account for reactivity differences using chambers with different light sources. This resulted in some cases in the SAPRC-07 mechanism not performing as well as SAPRC-99 in simulating blacklight chamber data, but in general model performance was satisfactory, indicating that the un-adjustable action spectra used in the model may be appropriate. This is discussed further in the "Mechanism Evaluation Results" section, below.

Aromatic Ring Retaining Products

In addition to ring fragmentation, aromatics also react to form products where the aromatic ring is retained, such as phenols, cresols, aromatic aldehydes, and nitrophenols. Mechanisms for these species are included in the base mechanism, and are given in Table A-2 in Appendix A. The general methods used to represent these products are the same as employed in SAPRC-99, though rate constants and some mechanisms were updated. The various types of products that are represented, and changes relative to SAPRC-99, are summarized briefly below. Footnotes to Table A-2 document these reactions in more detail.

<u>Phenols and Cresols</u>. Although SAPRC-99 had a separate model species for phenol, in this mechanism the phenol and cresol model species are lumped together because representing phenol was found not to have a significant affect on model predictions for benzene, the only compound that forms phenol as a primary product in its reactions. The major atmospheric reactions of these compounds are with OH and NO₃ radicals, with the latter generally being the more important sink under most conditions. Because very little was known about the mechanisms of these reactions at the time SAPRC-99 was developed, SAPRC-99 had very simplified and parameterized representations of these mechanisms, adjusted to fit results of a single o-cresol - NO_x environmental chamber experiment. However, recently

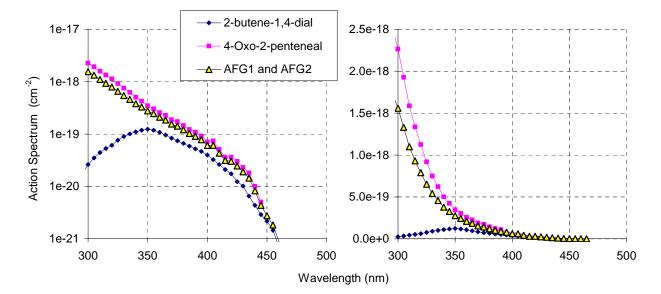


Figure 4. Action spectra for photodecompositions of 2-buene-1,4-dial, 4-oxo-2-penteneal and used for the model species AFG1 and AFG2.

Berndt and Boge (2003) and Olairu et al (2003) determined that the major products of the reactions of OH with these compounds were various dihydroxybenzenes, and Olariu et al (2000) obtained rate constants for these compounds indicating that they were very reactive. However, if it was assumed that these were the major products of the OH + cresol reaction then the mechanism could not simulate the results of the o-cresol - NO_x chamber experiment. Because of this it was decided to defer updating the mechanism used for these compounds until more information is available, and the general parameterization used in SAPRC-99 for the reactions of the cresols was retained. The rate constants were updated and the parameters in the mechanism were re-adjusted to fit the data for the current mechanism.

<u>Nitrophenols</u>. As with SAPRC-99, the nitrophenol model species (NPHE) is used to represent the products formed in the NO_3 + cresol reactions. In SAPRC-99 it was assumed that the major reactions of nitrophenols were with OH and NO_3 radicals, as was the case with cresols. However, recent data presented by Barnes (2006) and Bejan et al (2006) indicate that photolysis is a major loss process for nitrophenols, with some of the photolysis resulting in the formation of HONO, but most forming unspecified products. Evidence was not given for significant reaction of nitrophenols with NO_3 radicals, though the possibility that it may occur at least to some extent cannot necessarily be ruled out. Based on this, the current mechanism includes photolysis as a major sink for nitrophenols, and assumes that its reaction with NO_3 radicals is not significant.

<u>Aromatic Aldehydes</u>. Benzaldehyde and similar aromatic aldehydes may be formed when OH abstracts from methyl groups of methylbenzenes, and these continue to be represented using the benzaldehyde (BALD) model species. Its mechanism is the same as used in SAPRC-99, though the rate constants were updated. The mechanism incorporates updated absorption cross sections for its photolysis to unspecified products, but the overall photodecomposition rate was not changed.

Non-Alkylbenzene Aromatics

The alkylbenzenes are not the only types of aromatics for which mechanisms were derived. Mechanism assignments were also made for styrenes, naphthalenes, tetralin, various halo- and

nitro-benzenes, phthalates, and other aromatic-containing compounds. The derivation of the mechanisms for these compounds is summarized on Table 14, the rate constants are given in Table B-2 and Table B-4, and the mechanisms are given in Table B-2 in Appendix B. As indicted on Table B-4, some of these are based on the general procedures derived for the alkylbenzenes as discussed above, while others (e.g., styrenes, naphthalenes, tetralin, and the isocyanates) appear to have quite different mechanisms. In those cases mechanisms are derived based on considerations for the individual compounds (as with the styrenes), or parameterized mechanisms, that were adjusted to fit environmental chamber data, were used.

Other non-alkylbenzene aromatics are represented using the lumped molecule method based on mechanisms for aromatics for which mechanism assignments were made. These are discussed in the "Lumped Molecule Representation" section, below.

Reactions with Chlorine

<u>Alkylbenzenes</u>. The low rate constant for the reaction of chlorine atoms with benzene $(1.3 \times 10^{-16} \text{ cm}^3 \text{ molec}^{-1} \text{ s}^{-1}$, Sokolov et al, 1998), indicates that the only significant reactions of Cl with aromatics are abstractions off the aromatic ring. The rate constants for these reactions have been measured for some of the methylbenzenes (see Table 4) and can be estimated for other alkylbenzenes using the group-additivity parameters given on Table 3. The products formed are expected to be aromatic aldehydes that are represented using the benzaldehyde (BALD) model species if the reaction is on a methyl group, or primarily various aromatic ketones that are represented by the lumped higher ketone model species (PROD2), plus organic nitrates formed in the peroxy + NO reaction or hydroperoxides formed in the peroxy + HO₂ reaction. These result from reactions of the same radicals formed when OH radicals react off the aromatic ring, and the mechanisms can be derived in the same way, except for the different branching ratios for the initial reactions at the various positions, where applicable.

Chlorine + alkylbenzene mechanisms were derived in this manner for all the alkylbenzenes that are used to derive parameters for the lumped model species ARO1 and ARO2, as discussed below. The rate constants and mechanisms so derived are given in Table B-7 in Appendix B.

Aromatic Products. Reactions of chlorine atoms with the α -dicarbonyls and the aromatic ring-retaining products are included in the base chlorine mechanism, as shown in Table A-5 in Appendix A. Footnotes to that table document the sources of the rate constants and mechanisms that were used. Although the unsaturated dicarbonyls represented by AFG1-3 undoubtedly react relatively rapidly with chlorine atoms, these reactions are ignored in the base chlorine mechanisms. This is because it is expected that the other reactions would be more important sinks for these products under most atmospheric conditions, and their high reactivity would result in low concentrations that would make them unimportant as sinks for chlorine atoms. This is probably true for the α -dicarbonyls as well, though their chlorine reactions are included.

Miscellaneous Assigned Mechanisms

There are several compounds for which mechanisms have been derived where the procedures discussed above could be employed. In those cases, mechanisms were derived based on considerations of the relevant reactions of the particular compounds, or, if the details of the reactions for the particular compound are sufficiently uncertain, parameterized mechanisms were derived and adjusted to fit available environmental. These compounds are listed in Table 15, along with a brief discussion of how the mechanisms were derived. The initial rate constants are given in Table B-4 and their reactions are given in Table B-2 in Appendix B, along with notes giving references for the rate constants and in some

Table 14. Discussion of mechanisms for the non-alkylbenzene aromatic compounds that for which mechanistic assignments have been derived. The rate constants and additional documentation are given in Table B-4 and the reactions are given in Table B-2 in Appendix B.

Compound Reacts With (reaction type)

Styrene

OH, O₃, NO₃, $O^{3}P$ (double bond reaction only) Mechanism as described by Carter et al (1999b) was used, except for some minor rate constants updates and the overall nitrate yield being increased from 13% to 18% to improve simulations of incremental reactivity data with styrene with the current mechanism. Results of model simulations of the chamber experiments with this compound are summarized on Table 22 in the Mechanism Evaluation Results section.

β-Methyl styrene

OH, O₃, NO₃, $O^{3}P$ (double bond addition only)

Assumed to react analogously to the mechanism derived for styrene. The nitrate yield in the OH reaction was increased to correspond to the additional carbon.

Monochlorobenzene	OH (100% ring addition)
p-Dichlorobenzene (OH (100% ring addition)
Hexafluorobenzene	OH (100% ring addition)
Nitrobenzene	OH (100% ring addition)

The products formed in the reactions of these compounds are represented by those formed from in the reactions of OH with benzene. The appropriate measured rate constants for the compounds were used.

Benzotrifluoride

p-Trifluoromethyl-Cl-benzene

OH (100% ring addition) OH (100% ring addition)

The reaction is assumed to proceed only by addition of OH to the aromatic ring. The products formed are represented by those formed in the ring-addition reactions of toluene, as shown on Table 11. The nitrate yields in the reactions of the peroxy radicals are also assumed to be the same as used for toluene.

Benzyl Alcohol

OH (70% ring addition)

OH (93% ring addition)

OH (60% ring addition)

The mechanism and environmental chamber data for this compound are discussed by Carter et al (2005a). The measured concentrations of benzaldehyde in the chamber experiments are consistent with a fraction reacted by abstraction from the -CH₂OH of 30%, which is assumed in the mechanism. This is formed by O_2 reacting with the BzCH(·)OH radical forming benzaldehyde + HO₂ without NO to NO₂ conversions or nitrate formation. The products formed following the addition to the aromatic ring are assumed to be the same as used for ethylbenzene, as shown on Table 11. The nitrate yield factor derived for toluene is used for the peroxy reactions involved in the ring addition mechanism. Results of model simulations of the benzyl nitrate experiments are summarized on Table 22 in the Mechanism Evaluation Results section.

Methoxybenzene: Anisole m-Nitrotoluene

> The fraction reacting by addition to the aromatic ring is estimated from the difference between the measured total OH rate constant and the rate constant for abstraction off the ring estimated using group-additivity methods as shown on Table 3. The products formed following ring addition are represented by those formed from ring addition to toluene, as shown on Table 11. The products formed from reaction off the ring are represented by the lumped higher oxygenated product PROD2 in the case of methoxybenzene and by the aromatic aldehyde species BALD in the case of mnitrotoluene. The nitrate yield factor of toluene was assumed.

2-Phenoxyethanol; Ethylene glycol phenyl ether

The total rate constant was estimated by the sum of the estimated rate constants for addition to the aromatic ring and abstraction reactions off the aromatic ring. The latter was estimated using the group-additivity methods shown in Table 3, and the products formed were derived using the estimates and procedures incorporated in the mechanism generation system. The rate constant and products for the ring addition reaction were assumed to be the same as derived for methoxybenzene, as discussed above.

1,2-Diacetyl benzene

100% ring addition is assumed – reaction on the methyl group is assumed to be relatively slow. The products formed are represented by those formed in the mechanism for OH ring addition to o-xylene, except that the nitrate yield factor for a C_{10} compound, shown on Figure 3, was used.

Phthalic anhydride

The rate constant was assumed to be the same as the measured rate constant for 1,2-diacetyl benzene. The products formed are also represented by those formed in the mechanism for OH ring addition to o-xylene, except that the nitrate yield factor for a C_8 compound, shown on Figure 3, was used.

Diethyl phthalate Dibutyl phthalate

The total rate constant was estimated by the sum of the estimated rate constants for addition to the aromatic ring and abstraction reactions off the aromatic ring. The latter was estimated using the group-additivity methods shown in Table 3, and the products formed were derived using the estimates and procedures incorporated in the mechanism generation system. The rate constant and products for the ring addition reaction were assumed to be the same as derived for 1,2-diacetylbenzene, as discussed above, except that the nitrate factors appropriate for the carbon numbers of the particulate compounds, shown on Figure 3, were used.

Naphthalene

Tetralin

2,3-Dimethyl naphthalene

The details of the mechanisms for these compounds are still too uncertain to attempt to derive more explicit predictive mechanisms. The highly parameterized representations employed in SAPRC-99 (Carter, 2000a) are retained, though the values of the parameters were re-adjusted to fit the chamber data with the current mechanism. As discussed by Calvert (2002), the mechanisms for the reactions of these compounds are expected to be affected by total NO₂ levels, since competitions apparently exist between reactions with O2 and NO2 for some of the intermediate radicals. In order to avoid introducing new model species into the mechanism to represent speculative and uncertain processes, this NO_x dependence is in effect represented in SAPRC-99 and SAPRC-07 by using formation of lumped peroxyacetyl radicals (RCO3) in the parameterized mechanism. Results of adjusted model simulations of the chamber data with these compounds are summarized on Table 22 in the Mechanism Evaluation Results section.

Methyl naphthalenes

Estimated mechanism derived by averaging the parameters for naphthalene and 2,3dimethylnaphthalene, as was the procedure used when deriving the mechanism for this compound for SAPRC-99.

OH (parameterized) OH (parameterized) OH (parameterized)

OH (100% ring addition)

OH (54% ring addition)

OH (100% ring addition)

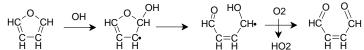
OH (71% ring addition)

OH (47% ring addition)

OH (parameterized)

Furan 2-Methyl furan 3-Methyl furan 2,5-Dimethyl furan

As discussed in the Introduction, chamber experiments were carried out for several furans as part of this project because their initial reactions are expected to form unsaturated 1,4-dicarbonyls in high yield, which as discussed above are believed to be important photoreactive products formed in the oxidations of the aromatic hydrocarbons. The expected mechanism is as follows, using furan as the example:



Model simulations of experiments with these compounds could therefore serve as a means to evaluate mechanisms for the individual unsaturated 1,4-dicarbonyls without the uncertainties involved with handling these highly reactive compounds directly. However, there was insufficient time and resources available to this project to complete the development of explicit mechanisms for aromatics and their ring-opening products, so the evaluation of mechanisms using experiments with these compounds will be completed in future projects. For this version of the mechanism, the unsaturated 1,4-dicarbonyls expected to be formed from these furans were represented using the same approach as used for the aromatic hydrocarbons, i.e., by the AFG1 and AFG2 model species with their relative yields adjusted to fit the chamber data. Results of adjusted model simulations of the chamber data with this compound are summarized on Table 22 in the Mechanism Evaluation Results section.

2,4-Toluene Di-isocyanate (TDI)

The details of the mechanism of this compound, which was found by Carter et al (1997d) to be a strong radical inhibitor, are unknown. The parameterized mechanism used by Carter et al (1997d) to fit the chamber data, which is retained in SAPRC-99, is still retained for SAPRC-07, though the parameters were re-adjusted to fit the data with the current base mechanism. Results of adjusted

Para Toluene Isocyanate (PTI)

This was experimentally studied by Carter et al (1999a) as a model compound from which to derive an estimated mechanism for MDI, which has too low a volatility to be studied experimentally. Like TDI, the mechanism for this compound is unknown and Carter et al (1999a) derived a highly parameterized mechanism to fit the chamber data. This was used in SAPRC-99 and is retained in SAPRC-07, but with the parameters re-adjusted to fit the data for the current mechanism. Results of adjusted model simulations of the chamber data with this compound are summarized on Table 22 in the Mechanism Evaluation Results section.

model simulations of the chamber data with this compound are summarized on Table 22 in the

Methylene Diphenylene Diisocyanate (MDI)

Mechanism Evaluation Results section.

The mechanism for this compound was derived from the PTI mechanism as discussed by Carter et al (1999a). Based on structural considerations, the rate constant is assumed to be twice that for PTI, but the same set of products is assumed to be formed.

OH (parameterized)

OH (parameterized)

OH (parameterized)

Table 15. Discussion of mechanisms for miscellaneous compounds that were not derived using the procedures discussed previously in this report. The rate constants, reactions, and additional documentation are given in Table B-2, and Table B-4 through Table B-6 in Appendix B.

Compound

N-Methyl-2-Pyrrolidone

Mechanism based on that originally developed by Carter et al (1996b). The SAPRC-99 mechanism had an incorrect conversion of the original mechanism that did not incorporate all the NO to NO_2 conversions in the OH and NO₃ reactions, and compensated for this by reducing the overall nitrate yield to fit the chamber data. Once this was corrected, the chamber data are best fit using the nitrate yield originally derived by Carter et al (1996b). Note that the (presumably incorrect) SAPRC-99 mechanism fit some of the chamber data somewhat better than the original and the current updated mechanism, but is not as consistent with our current estimation of the chemistry. Results of model simulations of the chamber experiments with this compound are summarized on Table 22 in the Mechanism Evaluation Results section.

Dimethyl Sulfoxide

Environmental chamber experiments and possible mechanisms for DMSO reactions were discussed by Carter et al (2000d). No mechanism that was entirely consistent with the available data was found, but the best fit "Mechanism C", as adopted for the ambient reactivity calculations given by Carter et al (2000d) is retained for this version of the mechanism. Results of model simulations of the chamber experiments with this compound are summarized on Table 22 in the Mechanism Evaluation Results section.

1,3-Butadiyne

It is assumed that the primary reaction is OH or NO_3 adding to terminal position, forming an allylicstabilized radical. In the case of the OH reaction, the 1.2-unsaturated alpha-hydroxy radical reacts with O₂ to form HO₂ and 1,2-butadien-4-al, and in the case of the NO₃ reaction the analogous compound reacts unimolecularly to form NO₂ and the same aldehyde. The aldehyde is represented by RCHO, on the basis that this is probably not as bad an approximation as MACR. It is assumed that the reaction with O_3 is slow.

Methyl Bromide	ОН
Ethyl Bromide	OH
1,2-Dibromoethane	OH
n-Propyl Bromide	OH
n-Butyl Bromide	OH

The mechanisms for these compounds are approximated by that of the corresponding chloride, but with the appropriate OH rate constant for the compound. This may somewhat overestimate the reactivity of the compounds, and may underestimate inhibition under low NO_x conditions. This can be considered to be useful for upper-limit mechanism estimates, but will need to be refined for "best estimate" reactivity estimates. Results of model simulations of the chamber experiments with npropyl bromide and n-butyl bromide, summarized on Table 22 in the Mechanism Evaluation Results section, are consistent with this assessment.

Hexamethyldisiloxane	OH
D4 Cyclosiloxane	OH
Hydroxymethyldisiloxane	OH

Parameterized mechanisms adjusted to fit the incremental reactivity chamber data of Carter et al (1992) that were considered to be suitable for mechanism evaluation are employed. (Several runs had

Reacts With

OH, NO₃

OH, NO₃

OH, NO₃

Table 15 (continued)

Compound no assigned initial NO2 concentrations or non-standard run conditions, and were not used.) No chemically reasonable mechanism was found that was consistent with the data (Carter et al, 1992), so a highly simplified parameterized mechanism, which assumes an adjustable amount of radical loss and the remainder of the reaction forming HO₂ after an NO to NO₂ conversion, and assumes no reactive products formed, was used. Results of model simulations of the chamber experiments with these compounds are summarized on Table 22 in the Mechanism Evaluation Results section.

D5 Cyclosiloxane

Although reactivity chamber experiments were conducted for this compound (Carter et al, 1992), none of these runs were considered suitable for mechanism evaluation because of uncertainties concerning initial NO_x concentrations. Qualitatively the results were similar to those for D4 cyclosiloxane in that large inhibition was assumed. The amount of inhibition used was assumed to be approximately the same as that derived for D4, since a similar mechanism is expected.

Acrylonitrile

The data of Hashimoto et al (1984) indicate that the products are formaldehyde and HCO-CN after an NO to NO_2 conversion. HCO-CN is assumed to be relatively unreactive, which is supported by the concentration-time profiles reported by Hashimoto et al (1984). Reactions with NO_3 and O_3 are assumed to be relatively slow, though no data are available concerning these reactions.

Methyl nitrite

The reaction with OH is assumed to proceed by abstraction from the methyl group, followed by decomposition to form NO and formaldehyde. The photolysis absorption cross sections are from Calvert and Pitts (1966). The major reaction pathway is photolysis, which is assumed to form methyl radicals and NO with unit quantum yields.

Chloropicrin	hν
Carbon disulfide	OH, hv
Methyl isothiocyanate	OH, hv
EPTC (S-Ethyl dipropylthiocarbamate)	OH, NO ₃
Molinate	OH, NO ₃
Pebulate	OH, NO ₃
Thiobencarb	OH, NO ₃
The machanisms for those posticide VOCs as given by Carter and Malki	ing (2007a) are used without

The mechanisms for these pesticide VOCs as given by Carter and Malkina (2007a) are used without modifications other than adaptation to this version of the mechanism. Results of model simulations of the chamber experiments with these compounds are discussed in the Mechanism Evaluation Results section.

Reacts With

OH

OH

OH, hv

cases the mechanisms. The references cited can be consulted for additional information concerning the derivation of the mechanisms for these compounds.

Lumped Molecule Representations

A number of compounds or classes of compounds do not have explicit mechanistic assignments in the SAPRC-99 or SAPRC-07 mechanisms, but instead are represented by the "lumped molecule" approach for the purpose of estimating their reactivities or contributions to mixtures. In this approach, the impacts of a compound or class of compounds are assumed to be the same, on a per-molecule basis, as a compound or group of compounds for which a mechanism has been derived. This is used for compounds whose reactivities or impacts are of interest, but are either not considered to be sufficiently important to have an explicit mechanism derived, or whose mechanism is considered to be not significantly different from that for the compound representing it, or where the mechanistic difference with the representing compound is considered to be small compared to the uncertainty of the mechanism. It is also used for unspeciated mixtures of isomers, where a representative compound or group of compounds is used to estimate the impact of the mixture.

The SAPRC-07 lumped molecule representations are given in Table B-9 in Appendix B. In most cases the same representations are used in SAPRC-07 as implemented in SAPRC-99 (Carter, 2000a). The exceptions are primarily compounds or groups of compounds for which mechanisms have since been assigned, the representation of the higher alkylbenzenes, and the new detailed model species that have been added. The compounds or mixtures that were previously represented using the lumped molecule approach but now have mechanistic assignments are furan and lumped higher alkylbenzene species as discussed above in conjunction with the aromatics mechanisms. The new lumped aromatic model species is used to give a better lumped molecule representation for the higher aromatics that is more appropriate to their carbon numbers than by representing them using methylbenzenes or ethylbenzene, as was the case previously. In addition, a total of 31 new types of compounds that were not represented in SAPRC-99 are now represented in SAPRC-07 using the lumped molecule approach.

The lumped molecule assignments shown on Table B-9 are used to estimate the atmospheric reactivities of these compounds or mixtures, and are also used where applicable to derive the mechanisms for the lumped mechanisms in airshed models based on mixtures containing them, as discussed in the following section.

Lumped Mechanisms for Airshed Models

Airshed model applications require simulations of highly complex mixtures of large numbers of VOCs, and in most cases it is not necessary or practical to represent each of them separately. For such applications, models with lumped model species that represent reactions of a large number of species with similar reaction rates and mechanisms are generally employed. Even for VOC reactivity assessment it is only really necessary to separately represent the VOC whose reactivity is being assessed, with the reactions of most of the other VOCs present in the ambient simulation being represented using appropriate lumped model species. This is the approach used in the SAPRC-99 mechanism, and is retained for SAPRC-07. The lumping approach and recommended set of lumped model species is also unchanged in this version of the mechanism.

Adjustable Parameter Mechanisms

The SAPRC-99 mechanism has the option to vary the lumping approach in terms of the number of model species used and how they are lumped, and also to vary the mixture of compounds used to

derive the parameters for the lumped model species, based on the emissions in model scenario or other considerations (Carter, 2000a,b; Adleman et al, 2005). This is referred to as the "adjustable parameter" mechanism for airshed models. This feature is retained in this version of the mechanism, with the procedures and software for adjustable parameter SAPRC-07 being the same as employed for SAPRC-99, as discussed by Carter (2000a) and Adleman et al (2005). The data files implementing the variable parameter version of SAPRC-07 will be made available at the Speciation Database website¹ and the SAPRC mechanism website². The files will have the same format as those currently used to implement SAPRC-99.

Fixed Parameter Mechanism

In practice most model applications have used the "fixed parameter" version of SAPRC-99. This involves use of a fixed set of lumped model species, with the parameters for the adjustable parameter lumped species being derived using a pre-defined mixture. The updates to the fixed parameter mechanism for SAPRC-07 are documented in the remainder of this section.

The lumped model species and general lumping approach used in fixed parameter SAPRC-99 is the retained in SAPRC-99. The list of lumped and explicit model species used for representing various types of emitted VOCs is given in Table 16, and lumped model species added to the base mechanism for the fixed parameter mechanism are included in Table A-1 in Appendix A. These include the lumped model species that are added to the base mechanism whose parameter can be adjusted based on the emissions mixture being represented, the organic product model species already in the base mechanism that are also used to represent various types of primary emitted organics, and the model species for compounds that are explicitly represented. In all cases the lumped or explicit species represent the emitted compound on a mole-for-mole basis; there is no "reactivity weighting" in this version of the mechanism³.

The mechanisms for the model species already in the base mechanism have been discussed previously, and are given in Table A-2 in Appendix A. The mechanisms for the lumped species added to the base mechanism fixed parameter SAPRC-07 are derived using the same standard mixtures as used to derive their parameters for parameter SAPRC-99. For the model species ALKn, AROn, and OLEn, the mechanisms are derived based on the mixture of alkanes, aromatics, and alkenes in base reactive organic gas (ROG) mixture used to represent anthropogenic emissions from all sources used when calculating the Carter (1994) reactivity scales. This is based on an analysis by Jeffries et al. (1989) of urban ambient air measurements made by Lonneman (1986). For the model species TERP, the mechanisms are derived based on the top 5 terpenes in the North American Biogenic Inventory from the Guenther et al (1999) NARSTO assessment.

The mixtures of compounds used to derive the parameters for the adjustable parameter model species for the fixed parameter mechanism are given in Table 17 and Table 18, and Table A-7 in Appendix A gives the mechanisms that were so derived. The latter includes the reactions that were added to the standard base mechanism and also the reactions of these model species with chlorine atoms that are included when the mechanism is used to represent chlorine chemistry. These are based on the mechanisms for the individual components given in Table B-2 in Appendix B, with the weighting factors shown in Table 17. Note that because of the difficulties in generating complete mechanisms for the Cl + alkene reactions (discussed above), only a subset of the representative compounds were used when

¹ The Speciation Database website is at http://www.cert.ucr.edu/~carter/emitdb.

² The SAPRC mechanism web site is at http://www.cert.ucr.edu/~carter/SAPRC.

³ SAPRC-99 used reactivity weighting only when using the ARO1 model species to represent benzene and other low reactivity aromatics such as halobenzenes. This is not necessary in SAPRC-07 because benzene is now represented explicitly, and is used to represent halobenzenes on a mole for mole basis.

	51	
Name	Description	Amount in Base ROG [a]
Lumped mod	el species added to the base mechanism. Parameters can optionally be	
	d on mixture being represented.	
ALK1	Alkanes and other non-aromatic compounds that react only with OH, and have kOH (OH radical rate constant) between 2 and 5 x 10^2 ppm ⁻¹ min ⁻¹ . (Primarily ethane)	17.7
ALK2	Alkanes and other non-aromatic compounds that react only with OH, and have kOH between 5 x 10^2 and 2.5 x 10^3 ppm ⁻¹ min ⁻¹ . (Primarily propane)	14.8
ALK3	Alkanes and other non-aromatic compounds that react only with OH, and have kOH between 2.5×10^3 and 5×10^3 ppm ⁻¹ min ⁻¹ .	27.7
ALK4	Alkanes and other non-aromatic compounds that react only with OH, and have kOH between 5 x 10^3 and 1 x 10^4 ppm ⁻¹ min ⁻¹ .	35.5
ALK5	Alkanes and other non-aromatic compounds that react only with OH, and have kOH greater than 1×10^4 ppm-1 min-1.	18.8
ARO1	Aromatics with $kOH < 2x10^4 \text{ ppm}^{-1} \text{ min}^{-1}$.	12.9
ARO2	Aromatics with $kOH > 2x10^4 \text{ ppm}^{-1} \text{ min}^{-1}$.	17.2
OLE1	Alkenes (other than ethene) with $kOH < 7x10^4 \text{ ppm}^{-1} \text{ min}^{-1}$.	11.3
OLE2	Alkenes with $kOH > 7x10^4 \text{ ppm}^{-1} \text{ min}^{-1}$.	12.5
TERP	Terpenes	0.7
Lumped orga	nic product model species that are already in the base mechanism that are	
	epresent certain types of primary emitted VOCs. (Mechanisms are not	
adjustable)		
RCHO	C3+ saturated aldehydes	2.9
MEK	Ketones and other non-aldehyde oxygenated compounds with kOH between 5 x 10^{-13} and 5 x 10^{-12} cm ³ molec ⁻² sec ⁻¹ .	1.2
PROD2	Ketones and other non-aldehyde oxygenated compounds with greater than $5 \times 10^{-12} \text{ cm}^3 \text{ molec}^{-2} \text{ sec}^{-1}$.	
RCOOH	C3+ organic acids	
MGLY	Methyl glyoxal and C3+ α -dicarbonyl aldehydes	
BACL	Biacetyl and other highly photoreactive compounds that are not otherwise represented.	
CRES	Phenols and cresols	
BALD	Aromatic aldehydes	0.2
MACR	Acrolein and methacrolein	
IPRD	Other unsaturated aldehydes	
MVK	Unsaturated ketones	
RNO3	Organic nitrates	

Table 16.	List of model species used in the lumped mechanism for airshed models for representing
	the various types of emitted VOCs.

Table 16 (continued)

Name	Description	Amount in Base ROG [a]
Model species	for explicitly represented product compounds that can also be emitted	
НСНО	Formaldehyde	8.3
CCHO	Acetaldehyde	5.0
ACET	Acetone	3.2
MEOH	Methanol	
HCOOH	Formic acid	
ССООН	Acetic acid	
GLY	Glyoxal	
Model species	for explicitly represented primary emitted VOCs.	
CH4	Methane	
ETHENE	Ethene	14.1
ISOPRENE	Isoprene	1.4
ACETYLE	N Acetylene	10.2
BENZENE	Benzene (also used for halo- and nitro-benzenes)	3.5

[a] Relative amount in the base ROG mixture used to represent emissions from all sources, in units of ppb model species per ppmC of mixture. This mixture was used to derive the parameters for the adjustable parameter lumped model species as discussed in this section, and was also used in the reactivity assessment calculations discussed in the "Updated Reactivity Scales" section, below.

deriving mechanisms for the reactions with Cl atoms with OLE1, OLE2, and TERP. These are indicated on Table 18, and their mechanisms are given on Table B-7.

Note that the mixtures used to derive the parameters for the model species in the fixed parameter mechanism may be out of date and need to be updated. An update to the base ROG mixture used to derive the ALK, ARO, and OLE parameters is almost certainly called for given changes in anthropogenic emissions since the mid 80's, and advances in analytical methods. However, deriving updated base ROG mixtures is beyond the scope of this project, and the CARB and the EPA were unable to provide recommendations for an updated mixture within the time frame of this project. Therefore, the same mixture is retained in this update for consistency with SAPRC-99. However, the mechanisms for the individual compounds given in Table B-2 in Appendix B could be used as the basis for deriving updated mechanisms for these lumped model species once updated base ROG or terpene compositions become available.

Emissions Assignments

An important part of implementing mechanisms into airshed models involves assigning individual chemical compounds and categories used in speciation profiles to lumped species in the mechanism. The general types of compounds assigned to the various model species in the fixed parameter version of SAPRC-07 are indicated in Table 16, and the assignments of lumped model species to the individual compounds or types of compounds for which mechanistic assignments are made are shown in Table B-10 in Appendix B. For compounds or groups of compounds that are represented using the lumped molecule method as shown on Table B-9, the lumped model assignments are derived from those that are assigned to the explicitly represented compounds that are used to represent them.

Group and Compound	Mole Fract.	Group and Compound	Mole Fract.	Group and Compound	Mole Fract.
ALK1		ALK5		ARO2	
Ethane	100%	2,4-Dimethyl Hexane	11%	m-Xylene	13%
		n-Decane	10%	p-Xylene	13%
ALK2		3-Methyl Hexane	10%	o-Xylene	11%
Propane	100%	n-Heptane	7%	1,2,3-Trimethyl Benzene	9%
		2,3-Dimethyl Pentane	6%	1,3,5-Trimethyl Benzene	9%
ALK3		2-Methyl Heptane	6%	m-Ethyl Toluene	5%
n-Butane	68%	4-Methyl Heptane	6%	o-Ethyl Toluene	5%
Isobutane	30%	2,4-Dimethyl Heptane	5%	p-Ethyl Toluene	5%
2,2-Dimethyl Butane	2%	Methylcyclohexane	4%	1,2,4-Trimethyl Benzene	5%
-		2,6-Dimethyl Octane	4%	1,2,4-C10 Trisubstituted benzenes	4%
ALK4		n-Nonane	4%	1,2,3-C10 Trisubstituted benzenes	4%
Isopentane	45%		4%	1,3,5-C10 Trisubstituted benzenes	4%
n-Pentane	18%	Cyclohexane	4%	m-C10 Disubstituted benzenes	3%
2-Methyl Pentane	11%	n-Octane n-Octane	2%	o-C10 Disubstituted benzenes	3%
3-Methylpentane	8%	2-Methyl Octane	2%	p-C10 Disubstituted benzenes	3%
2,4-Dimethyl Pentane	5%	4-Methyl Octane	2%	m-C11 Disubstituted benzenes	0.2%
Methylcyclopentane	5%	2-Methyl Nonane	3%	1,2,4-C11 Trisubstituted benzenes	0.2%
n-Hexane	4%	4-Methyl Nonane	2%	o-C11 Disubstituted benzenes	0.2%
2,3-Dimethyl Butane	3%		2%	p-C11 Disubstituted benzenes	0.2%
Cyclopentane	2%	Ethylcyclohexane	1.0%	1,2,3-C1 Trisubstituted benzenes	0.2%
		n-Dodecane	0.9%	1,3,5-C11 Trisubstituted benzenes	0.2%
ARO1		n-Dodecane 3,6-Dimethyl Decane	0.9%	m-C12 Disubstituted benzenes	0.2%
Toluene	75%	n-Underane Dimetnyl Nonane	0.5%	1,2,4-C12 Trisubstituted benzenes	0.2%
Ethyl Benzene	10%	3-Methyl Undecane	0.5%	o-C12 Disubstituted benzenes	0.2%
C11 Monosubstituted Benzenes	5%	5-Methyl Undecane	0.5%	p-C12 Disubstituted benzenes	0.2%
n-Propyl Benzene	4%	3-Methyl Decane	0.2%	1,2,3-C12 Trisubstituted benzenes	0.2%
C10 Monosubstituted Benzenes	3%	4-Methyl Decane	0.2%	1,3,5-C12 Trisubstituted benzenes	0.2%
Isopropyl Benzene (cumene)	2%	n-Tridecane	0.08%		
C12 Monosubstituted Benzenes	0.2%	3,6-Dimethyl Undecane	0.04%		
		3-Methyl Dodecane	0.02%		
		5-Methyl Dodecane	0.02%		

Table 17.Compounds and weighting factors used to derive the parameters for the ALK and ARO model species in the fixed parameter
mechanism for airshed models

Group and Compound	Mole Fraction [a]		Group and Compound	Mole Fraction [a]		
Group and Compound	Std.	CI	Group and Compound	Std.	CI	
<u>OLE1</u>			OLE2			
Propene	29%	29%	cis-2-Pentene	14%	40%	
1-Hexene	24%		trans-2-Pentene	14%	40%	
1-Butene	12%		trans-2-Butene	11%	11%	
1-Pentene	11%	71%	Isobutene	10%		
1-Heptene	11%		cis-2-Butene	9%	9%	
1-Nonene	5%		2-Methyl-1-Butene	8%		
3-Methyl-1-Butene	3%		1,3-Butadiene	6%		
1-Octene	2%		2-Methyl-2-Butene	5%		
1-Undecene	2%		cis-2-Hexene	5%		
1-Decene	0.9%		trans-2-Hexene	5%		
			trans-3-Heptene	4%		
TERP			trans-4-Nonene	2%		
α-Pinene	38%	100%	trans-4-Octene	2%		
β-Pinene	27%		trans-2-Heptene	2%		
3-Carene	17%		trans-5-Undecene	2%		
Sabinene	10%		Cyclohexene	2%		
d-Limonene	9%		trans-4-Decene	0.9%		

Table 18.Compounds and weighting factors used to derive the parameters for the OLE and TERP
model species in the fixed parameter mechanism for airshed models

[a] "Std" = mole fractions used when deriving parameters for OH, O₃, NO₃, and O³P reactions. "Cl" = mole fractions used when deriving parameters for Cl Reactions

Emissions speciation profiles use a variety of types of chemical categories, many of which do not refer to individual compounds or chemical categories used in the SAPRC mechanism. Because of this, we have previously developed an emissions speciation database for the purpose of assigning chemical categories used in emissions profiles to model species in various mechanisms in a consistent manner. The mechanisms currently supported in the database include CB4, CB05, RADM2, as well as SAPRC-99 (Adelman et al, 2005; Carter, 2007). This speciation database is being updated to support SAPRC-07 and once this is complete the files needed to process emissions for SAPRC-07 will be available at the speciation database project web site¹.

Note that emissions assignments are different than lumped molecule representations. Lumped molecule representations involve representing the compound or categories by a detailed model species, of which there are over 700, while emissions assignments involve representing id by one of the ~30 lumped model species used in airshed models. Obviously lumped molecule assignments are less approximate and should be used for purposes of reactivity scale calculations or deriving optimum mechanistic parameters for mixtures, where maximum chemical detail is appropriate. Emissions assignments such shown on Table B-10 and given in the speciation database (Carter, 2007) should be reserved for applications where using the more limited number of lumped model species is necessary and appropriate.

¹ The Speciation Database website is at http://www.cert.ucr.edu/~carter/emitdb.

MECHANISM EVALUATION

The performance of the mechanism in simulating O_3 formation, rates of NO oxidation, and other measures of reactivity was evaluated by conducting model simulations of over 2400 environmental chamber experiments carried out in 11 different environmental chambers at 4 different laboratories. The experiments included 671 single VOC - NO_x experiments or single VOC - NO_x experiments with added CO or alkane, 570 incremental reactivity experiments, and 949 experiments with mixtures, though approximately 2/3 of the mixture runs were replicate base case reactivity experiments of various types. These include not only the experiments used when evaluating the SAPRC-99 mechanism (Carter, 2000a), but also the more recent experiments carried out at out at our laboratories at CE-CERT through June, 2006, experiments carried out in the Tennessee Valley Authority (TVA) chamber that were used in the low NO_x mechanism evaluation study of Carter (2004), and also earlier University of North Carolina (UNC) chamber experiments used in the SAPRC-90 and RADM-2 mechanism evaluations of Carter and Lurmann (1990, 1991) and in the isoprene mechanism evaluation of Carter and Atkinson (1996).

The chambers whose data were used for mechanism evaluation are summarized on Table 19, the types of experiments are summarized on Table 20, and the individual experiments are listed in Table C-1 in Appendix C. The input files, chamber data, and the computer programs used for the chamber simulations will be made available on the SAPRC mechanism web site¹. The results of the evaluation are given on Table C-1 and in the numerous figures in Appendix C, and are summarized below.

Note that the largest database of environmental chamber experiments used for mechanism evaluation for this project is from indoor chamber experiments carried out at the University of California at Riverside (UCR). These experiments serve as the primary basis for mechanism evaluation and any adjustments made to mechanisms for individual VOCs are based on simulations of UCR indoor chamber runs. However, simulations of the available experiments from the Tennessee Valley Authority (TVA) chamber a subset of the experiments carried out in the University of North Carolina (UNC) outdoor chamber were also carried out, and results are also shown for information purposes. We believe that the TVA chamber is reasonably well characterized for modeling, and the results of these simulations provide useful supporting information for mechanism evaluation. However, because of time and resource constraints we were unable to obtain and process the most complete and quality-assured set of UNC chamber data. The generally poor performance of the model in simulating the non-isoprene UNC experiments may reflect this. For this reason, the simulations of the UNC chamber experiments are shown for information only, and were not used as the primary basis for mechanism evaluation. A re-evaluation using an improved UNC chamber dataset may be appropriate, but was beyond the scope of this project.

The performance of the mechanism is measured primarily in terms of its ability to simulate O_3 formation and NO oxidation. The effect of the compounds on overall OH radicals in the incremental reactivity experiments is also assessed. Although the model simulations of the experiments also give information on the ability of the mechanism to predict other chemical transformations, such as rates of consumption of reactants other than NO and formation of various products besides O_3 that may have been measured, a comprehensive mechanism evaluation in this regard was beyond the scope of this project. This would be a major effort because of the considerable amount of variation from experiment to experiment in terms of measurements of other species that were made, and the highly variable and uncertain quality of much of the measurements (e.g., see Carter et al, 1995a for a discussion of the measurement data for the earlier UCR chamber experiments). However, evaluations of model performance in simulating individual oxidation products was often used when developing mechanisms for

¹ The SAPRC mechanism web site is at http://www.cert.ucr .edu/~carter/SAPRC.

Table	19. Summary of environmental chambers whose data were used for mechanism evaluation
ID	Brief description and references for additional information
	Chambers at the Statewide Air Pollution Research Center (SAPRC) or the College of Engineering Center for Environmental Research and Technology (CE-CERT) at the University of California at Riverside (UCR)
EC	A 5774-liter evacuable chamber constructed of Teflon-coated aluminum with Quartz end windows. Located at SAPRC. Xenon arc solar simulator light source. Most experiments at ~50% RH and around 300°K. Experiments carried out 1975 - 1984. See Carter et al (1995a) for description of chamber and experimental methods and Carter (2000a) for a discussion of the modeling methods used. This chamber is now primarily being used for mechanistic studies.
ITC	One semi-collapsible ~6400-liter reactor constructed of 2 mil FTP Teflon film held in a framework. Blacklight light source. Located at SAPRC. Most experiments at ~50% RH and around 300°K. Experiments carried out 1982 - 1986. See Carter et al (1995a) for description of chamber and experimental methods and Carter (2000a) for a discussion of the modeling methods used. This chamber is now primarily being used for mechanistic studies.
ETC	One semi-collapsible ~3000-liter reactor constructed of 2 mil FTP Teflon film held in a framework. Blacklight light source. Located at SAPRC. Most experiments used dry air and carried out around 300°K. Experiments carried out 1989 - 1993. See Carter et al (1995a) for description of chamber and experimental methods and Carter (2000a) for a discussion of the modeling methods used. This chamber no longer exists.
OTC	Two completely collapsible ~20,000-liter "pillow bag" reactors constructed of 2 mil FTP Teflon located outdoors. Located at the outdoor laboratory at SAPRC. Natural sunlight irradiation. Two irradiations carried out simultaneously, one in Side "A" and the other in Side "B". Experiments used dry air, with temperature varying with ambient conditions. Experiments carried out 1992 - 1993. See Carter et al (1995a,b) for description of chamber and experimental methods and Carter et al (1995b) and Carter (2000a) for a discussion of the modeling methods used. This chamber no longer exists.
DTC	Two semi-collapsible ~5000-liter reactors constructed of 2 mil FTP Teflon film held in a framework. Initially located at the outdoor laboratory building at SAPRC, but subsequently reconstructed at CE-CERT. Two irradiations carried out simultaneously, one in Side "A" and the other in Side "B". Blacklight light source. Most experiments used dry air at around 300°K. Experiments carried out 1993 - 1999. See Carter et al (1995a) for description of chamber and experimental methods and Carter (2000a) for a discussion of the modeling methods used. This chamber no longer exists.
XTC	One semi-collapsible ~5000-liter reactor constructed of 2 mil FTP Teflon film held in a framework. Xenon arc light source. Located the outdoor laboratory building at SAPRC. Experiments used dry air at around 300°K. Experiments carried out in 1993. See Carter et al (1995a) for description of chamber and experimental methods and Carter (2000a) for a discussion of the modeling methods used. This chamber no longer exists.
CTC (≤82)	Semi-collapsible ~5000-liter reactor constructed of 2 mil FTP Teflon film held in a framework. Xenon arc light source. Located at CE-CERT. Experiments used dry air at around 300°K. Experiments carried out in 1994 - 1995. See Carter et al (1995a) for description of chamber and experimental methods and Carter (2000a) for a discussion of the modeling methods used. This configuration is applicable to runs from 11 through 82.

Table 19 (continued)

ID	Brief description and references for additional information
CTC (≥83)	Two semi-collapsible ~2500-liter reactors constructed of 2 mil FTP Teflon film held in a framework. Xenon arc light source. Located at CE-CERT. Experiments used dry air at around 300°K. Experiments carried out in 1995 - 1999. This configuration is applicable to runs 83 and higher. See Carter et al (1995a) for description of chamber and experimental methods and Carter (2000a) for a discussion of the modeling methods used. This chamber no longer exists.
EPA	(Also referred to as the UCR EPA chamber.) Two ~90% collapsible ~100,000-liter reactors constructed of 2 mil FEP Teflon film held on a framework with a moveable top for positive pressure control. Located in a temperature-controlled "clean room" clean room enclosure flushed with purified air. Located at CE-CERT. Can use either an argon arc solar simulator light source or blacklights. Two irradiations carried out simultaneously, one in Side "A" and the other in Side "B". Although the temperature and humidity can be varied, all experiments in this evaluation were carried out with dry air at around 300°K. Experiments carried out from 2003 through present, but latest run in this evaluation was carried out in mid-2006. See Carter (2004) and Carter et al (2005) for a description of the chamber and experimental methods and Carter (2004) for a discussion of the modeling methods used. Note that mechanism evaluation experiments in this chamber can be carried out under lower NO _x conditions than the other chambers at UCR or the UNC outdoor chamber. This chamber is still in operation.

Chamber at the Tennessee Valley Authority (TVA).

TVA One 28,300-liter reactor constructed of 0.13 mm FEP Teflon film on a rigid frame located inside an enclosure flushed with purified air. Special procedures used to clean between experiments to permit experiments at lower concentrations. Light source consisted of blacklights and sunlamps. Experiments carried out at about 15% RH and the temperature varied from ~300-315°K. Experiments carried out in 1993 - 1995. See Simonaitis and Bailey (1995) and Bailey et al (1996) for a description of the chamber and experimental methods and Carter (2004) for a discussion of the modeling methods used. Note that mechanism evaluation experiments in this chamber were carried out under lower NO_x conditions than in the other chambers except for UCR EPA, but the chamber experience high background formaldehyde levels that needed to be taken into account when modeling the experiments (Carter, 2004). This chamber no longer exists.

Chamber at the University of North Carolina (UNC)

UNC A very large dual reactor chamber consisting of 5 mil FEP Teflon film held on a rigid A-frame structure located outdoors. Natural sunlight light source. Located in a rural site in North Carolina with filtered but otherwise unpurified air used for experiments that were conducted at ambient temperature. Two irradiations carried out simultaneously, one in side "R" and the other in side "B". Experiments are designated by their run date and side (e.g., JN1279R). Most of the experiments used in this evaluation were carried out between 1978 and 1985, but a few isoprene experiments were carried out in 1992 and 1993. See Jeffries et al (1982, 1985a,b) for descriptions of the chamber and experimental methods and Carter and Lurmann (1990, 1991) for a discussion of the modeling methods used for the earlier experiments and Carter and Atkinson (1996) for the isoprene experiments. Note that this may not be a complete dataset or contain the best quality-assured data from this chamber. This chamber has since been rebuilt and is probably not the primary chamber now used at UNC.

Designation	Mixture irradiated or description
Radical Source Char	racterization
CO - NO _x	$CO - NO_x$
$C4 - NO_x$	n-Butane - NO _x
NO _x Offgasing chara	acterization
CO - Air	CO - Air
	Formaldehyde - CO - Air
ACETALD - Air	Acetaldehyde - Air
VOC Mechanism Ev	
$VOC - NO_x$	VOC - NO _x
	VOC - NO _x with added CO
VOC - C4 - Air	VOC - air with added n-butane
$VOC - C4 - NO_x$	VOC - NO_x with added n-butane
VOC - C2 - NO _x IR	VOC - NO_x with added ethane Incremental reactivity experiment. Type of base case indicated
Surg-8	<u>NO_x experiments used in recent UCR experiments for mechanism evaluation</u> Standard 8-component "full surrogate" consisting of n-butane, n-octane, ethene,
Surg-o	propene, trans-2-butene, toluene, m-xylene and formaldehyde (e.g., Carter et al,
	1995c; Carter, 2002)
Surg-7	Standard 8-component "full surrogate", above, but without formaldehyde (e.g. Carter
~~~~~~~~~~~~~~~~~~~~~~~~~~~~~~~~~~~~~~~	and Malkina, 2005, 2007a, Carter et al, 2005a)
Surg-3	Standard mini-surrogate consisting of ethene, n-hexane, and m-xylene (e.g., Carter et al, 1993, 1995c).
Surg-NA	Standard 8-componene "full surrogate" but without aromatics and formaldehyde
C C	(unpublished results from this laboratory).
Surg-E	Ethene surrogate consisting of ethene alone (e.g., Carter et al, 1995c).
Surg-x	Miscellaneous 3- or 4-componene surrogates (e.g., Carter et al, 1993, Carter and
	Malkina, 2002)
	or incremental reactivity base case experiments
MIR1	Low ROG/NO _x , MIR-like conditions. NO _x 300-500 ppb (e.g., Carter et al, 1993, 1995c)
MIR2	Low ROG/NO _x , MIR-like conditions, $NO_x < 100$ ppb (e.g., Carter, 2002; Carter and
	Malkina, 2005, 2007a, Carter et al, 2005a)
LN1	Lower NO _x , e.g, MOIR/2. NO _x >100 ppb (e.g., Carter et al, 1993, 1995c)
LN2	Lower NO _x , e.g. MOIR/2 conditions, NO _x $<$ 50 ppb (e.g., Carter, 2002; Carter and
	Malkina, 2005, 2007a, Carter et al, 2005a)
vary	Non-standard ROG/NO _x . Conditions varied
	C and TVA surrogate and mixture - NO _x experiments
ITCsrg-4	Experiments in the ITC chamber (primarily) using a 4-component surrogate,
	primarily for the early incremental reactivity study of Carter and Atkinson (1987).
	Surrogate consisted of propene, n-butane, trans-2-butene, and m-xylene.
ITCsrg-4R	Based on ITCsrg-4, but with propene removed. Used in the study of Carter and
	Atkinson (1987).

Table 20.Summary of types of experiments used for mechanism evaluation.

Table 20 (continued)

Designation	Mixture irradiated or description
ECsrg-7	A surrogate mixture of seven hydrocarbons used in several runs in the SAPRC EC (Pitts et al, 1979). Consisted of n-butane, 2,3-dimethyl butane, ethene, propene, trans-2-butene, toluene, m-xylene
MDsrg-8	A surrogate mixture of 8 hydrocarbons used in the "multi-day effects" study of Carter et al (1984). Consisted of n-butane, n-pentane, isooctane, ethene, propene, isobutene, toluene, and m-xylene
TVAsrg-1	A complex surrogate mixture of alkanes, alkenes, and aromatics used in the TVA chamber (Simonaitis and Bailey, 1995; Bailey et al, 1996).
TVAsrg-2	A complex surrogate mixture of alkanes, alkenes, and aromatics used in the TVA chamber (Simonaitis and Bailey, 1995; Bailey et al, 1996).
UNCsrg-3	A simple surrogate of propene, n-butane and an aromatic used in the UNC chamber (Jeffries et al, 1982, 1985a).
SynUrb	A complex "synthetic urban" VOC mixture used in the UNC chamber (Jeffries et al, 1985a)
SynAuto	A synthetic auto exhaust VOC mixture used in the UNC chamber (Jeffries et al, 1985b)
UNCsrg-x	Miscellaneous surrogates unsed in the UNC chamber (Jeffries et al, 1982, 1985a).
Simple mixtures (in	complete surrogates)
Mix-A	Mixture of alkanes
Mix-E	Mixture of alkenes
Mix-AE	Mixture of alkanes and alkenes
Mix-AO	Mixtures of alkanes and oxygenates (generally aldehydes)
Mix-EO	Mixture of alkenes and oxygenates
Mix-RO	Mixtures of aromatics and oxygenates (generally aldehydes)
Mix-AR	Mixtures of alkanes and aromatics
Mix-ER	Mixtures of alkenes and aromatics
Light Source Design	nations used in run listing
А	Arc light (Xenon or Argon arc) solar simulator
Bl	Blacklights
Bs	Mixture of blacklights and sunlamps
S	Solar light

individual VOCs when relevant data were available, and in general the mechanisms for these compounds retain the product yield predictions so developed when updated for this version.

#### Methods

The procedures used when evaluating the mechanism against the chamber data were the same as employed in previous evaluations of the SAPRC-90 (Carter and Lurmann, 1990, 1991) and SAPRC-99 (Carter, 2000a, 2004; Carter and Malkina, 2007a) mechanisms. Briefly, evaluations of mechanisms using chamber data require an appropriate representation of the conditions of the chamber experiments that affect the simulation results. These include initial reactant concentrations, physical conditions such as temperature and dilution, light intensity and spectrum, and the major wall effects such as the chamber radical source,  $O_3$  decays,  $NO_x$  offgasing, etc. These considerations are discussed in detail elsewhere (e.g.,

Carter et al, 1982; Carter and Lurmann, 1990, 1991; Carter et al, 1995a,b, 1997a; Carter, 2000a and references therein), and that discussion will not be duplicated here.

Except for the parameters used to model the chamber-dependent radical source and  $NO_x$  offgasing, which have to be adjusted for each mechanism, the input data used in modeling the chamber experiments were the same as used in previous studies. The reports describing the methods used to derive the input data, and giving the chamber effects characterization parameters employed, are given in footnotes to Table 19. As indicated above, the input data files will be made available at the SAPRC mechanism web site.

The most important and variable chamber background effect is the "chamber radical source" first noted by Carter et al (1982) and background  $NO_x$  offgasing. The former causes enhanced NO oxidation and  $O_3$  formation experiments, such as CO -  $NO_x$  or alkane -  $NO_x$  irradiations with no significant radical sources in the gas-phase mechanism, while the latter causes  $O_3$  formation in experiments where  $NO_x$  has not been added. Both of these effects are attributed to offgasing of HONO, which have been observed experimentally in the SAPHIR outdoor chamber in Germany (Brauers et al, 2003, Rohrer et al, 2004) to occur at rates similar to the radial source and  $NO_x$  offgasing rates derived for the UCR EPA chamber (Carter et al, 2005b). The magnitudes of the radical source and  $NO_x$  offgasing effects are larger in the older chambers (Carter and Lurmann, 1990, 1991; Carter et al, 1995a, 2005b; Carter, 2000a), but they are still generally comparable to each other, consistent with the assumption that both are due to the same process. This is represented in the chamber model by the parameter RN, which is the rate of HONO offgasing relative to the light intensity as measured by the  $NO_2$  photolysis rate.

Since HONO has not been measured directly in any of the chambers used for mechanism evaluation for the conditions relevant to the experiments, the HONO offgasing rate parameter has to be determined by adjusting the parameter so the model calculations can simulate results of the appropriate characterization experiments. The most sensitive experiments are the CO -  $NO_x$  and alkane (primarily n-butane) -  $NO_x$  experiments used for radical source characterization, and modeling these experiments is the primary method used to derive the RN parameters used when modeling the mechanism evaluation runs. The best fit parameters depend to some extent on the chemical mechanism used, particularly the rate constant for the OH +  $NO_2$  reaction, which is the main radical terminating reaction in the characterization experiments. Since this rate constant changed in SAPRC-07 compared to SAPRC-99, the set of RN parameters used in the mechanism evaluation also changed.

The RN parameters that were used when modeling the chamber experiments for this mechanism evaluation are given on Table 21. They were derived to minimize biases in simulations of the radical source characterization experiments, as indicated on Table 20 and Table C-1 in Appendix C. For this purpose, experiments were grouped into "characterization sets" that were assumed to have similar chamber effects parameters. As discussed by Carter et al (1995a) and Carter (2002), for some chambers the conditions affecting radical sources and NO_x offgasing appeared to change from time to time due to changes in reactors, exposure to reactants, etc., and assignments to characterization sets are used to take this into account. The characterization sets associated with the individual experiments are included with the run listing in Table C-1.

Note that, as discussed by Carter (2002) and Carter et al (2005b), the UCR EPA and the TVA chambers have much lower apparent  $NO_x$  offgasing rates than the older chambers, because these chambers were designed for conducting experiments at lower pollutant concentrations. Runs in these chambers were generally carried out at lower pollutant levels than in the other chambers, and the concentrations are generally more representative of ambient conditions. However, the TVA chamber had very high background levels of formaldehyde (Carter, 2002), so of these two chambers the UCR EPA chamber has the lowest overall background effects.

Chamber	Set [a]	RN [b]	Chamber	Set [a]	RN [b]	Chamber	Set [a]	RN [b]
UNC		248 [c]	DTC (cont)	12	310	CTC	1	60
TVA		8.0 [d]		13	170		2-3	100
EC		235 [e]		14	95		4-8	95
ITC		48		15	63		9	115
ETC		40		16	240		10	80
DTC	1	58		17	83	EPA	2	7.5
	3	210		18	74		3A	16.5
	4	300	XTC		85		3B	11.5
	10	55	OTC		63 [f]		4	5.5
	11	92					5	11.0

Table 21. HONO offgasing parameters used when modeling the chamber experiments.

[a] Characterization sets that the experiments are grouped into that are assumed to have the same chamber effects parameters. The sets associated with the individual experiments are included with the experiment list in Table C-1 in Appendix C. If no set number is given, the RN value shown was used when modeling all experiments in this chamber, regardless of set.

[b] HONO offgasing parameter in units of ppt. The HONO offgasing rate used in the chamber simulations is RN x the NO₂ photolysis rate.

- [c] Temperatures vary significantly in the experiments with this chamber. The temperature dependence used is given by 4.04e+20 exp(25.00/RT). The value shown is for 300K, comparable to the temperature in most of the indoor chamber experiments.
- [d] Because of the large formaldehyde offgasing rate in this chamber, experiments in this chamber are not sensitive to the radical source, so the HONO offgasing rate was determined by modeling experiments sensitive to  $NO_x$  offgasing. See Carter (2002).
- [e] The radical source in this chamber is also affected by the initial NO₂ concentration. See Carter et al (1995a). The dependence of the radical source on NO₂ used was the same as used in the SAPRC-99 mechanism evaluation (Carter, 2000a).
- [f] Temperatures vary significantly in the experiments with this chamber. The temperature dependence used is given by 7.20e+15 exp(19.30/RT). The value shown is for 300K, comparable to the temperature in most of the indoor chamber experiments.

Although most of the mechanism evaluation is based on simulations of environmental chamber experiments, we will also present results of simulations of the "direct reactivity" experiments developed by Carter and Malkina (2002). These consist of plug flow experiments where the effect of adding the VOC to HONO - air irradiations is determined. In the absence of added VOCs, the HONO - air plug flow irradiations results in the formation of NO, which is measured. If a VOC is added to the mixture, the OH radicals formed in the photolysis of HONO become peroxy radicals that convert the NO to NO₂, and, if the amount of added VOC is sufficient to consume all the NO, causes  $O_3$  to be formed. The change in NO consumption and  $O_3$  formation, relative to the no-VOC case, for the limit of zero added VOC is the measure of direct reactivity that is used. Model calculations carried out by Carter and Malkina (2002) show that this measurement is sensitive to the rate constant for the reactions of the VOC and the number of NO to NO₂ conversions caused when it reacts, but is not sensitive to indirect reactivity effects such as effects of VOCs on radical or NO_x levels. They showed that the results were generally consistent with the predictions of the SAPRC-99 mechanism except for benzene and toluene, where the direct reactivities were significantly overpredicted.

The methods used to simulate the direct reactivity experiments for this evaluation were the same as described by Carter and Malkina (2002) for SAPRC-99.

## **Data Presented**

The results of the model simulations of the various types of experiments are given primarily in various plots and tables in Appendix C, and a few representative results are presented in conjunction with the discussion below. In most cases, results are given for SAPRC-99 as well as this version of the mechanism, so the changes caused by the mechanism update can be assessed. As indicated above, the performance of the mechanism is measured primarily in terms of its ability to simulate O₃ formation and NO oxidation, though the effect of the compounds on overall OH radicals in the incremental reactivity experiments is also assessed.

The amount of  $O_3$  formed and NO oxidized in the experiments is measured by the quantity  $\Delta([O_3]-[NO])$ , which is calculated by  $[O_3]_t - [NO]_t - ([O_3]_0 - [NO]_0)$ , where  $[O_3]_0$ ,  $[NO]_0$ ,  $[O_3]_t$ , and  $[NO]_t$  are the initial and time=t concentrations of ozone, and NO, respectively. As discussed previously (e.g., Carter and Atkinson, 1987; Carter and Lurmann, 1990, 1991), this gives a measure of the ability of the model to simulate the chemical processes that cause ozone formation that gives a useful measure even where ozone is suppressed by the presence of excess NO. The ability of the mechanism to simulate this quantity in the experiments is measured by its "model error", which is calculated as

 $\Delta([O_3]-[NO]) \text{ model error} = \{\Delta([O_3]-[NO])_{\text{model}} - \Delta([O_3]-[NO])_{\text{experimental}}\} / \Delta([O_3]-[NO])_{\text{experimental}}\}$ 

These values are calculated for each hour of the experiments, with the experimental values being derived by linear interpolation if no measurement were made exactly on the hour. Table C-1 in Appendix C gives the model errors for the second hour and the sixth hour (or final hour if the experiment was less than 6 hours) for all the experiments, and distributions of these values are shown for various types of experiments as discussed below.

Because of the very large number of VOC - NO_x and mixture - NO_x experiments used in the evaluation, in most cases experimental and calculated concentration time plots are not shown for individual experiments, and only distributions of model errors are presented. The model error results for the different types of experiments are shown in various figures in Table C-1 and in the discussion of the results below. These figures show how the average model errors vary with time during the experiments, which give information on the model performance in terms of simulating rates of NO oxidation and O₃ formation, as well as simulating final O₃ yields. These figures also show distribution plots of model errors for hour 2 and final  $\Delta([O_3]-[NO])$ . These show the degree of run-to-run variability of model performance in simulating these quantities. Results for comparable types of experiments are shown together, but because of the large number of types of experiments, a relatively large number of plots is needed.

As indicated in Table 19, a large number of mechanism evaluation experiments consisted of incremental reactivity experiments, and a different method was used to present the results for these experiments. Incremental reactivity experiments consist of simultaneous (or alternating) irradiations of a "base case" reactive organic gas (ROG) -  $NO_x$  mixture providing a simplified model of ambient chemical conditions, and irradiations of the same mixture with a test compound or mixture added. In this case the measures of model performance of interest concern the ability of the mechanism to predict the effects of the compound on the experiment. However, it is also important to see how well the model simulates the base case experiment as well, because if it performs poorly it may introduce errors in the simulations of the effects of adding the test compound if the chemical conditions influencing these effects are not correctly simulated.

Because of the relatively limited number of incremental reactivity experiments for any given compound combined with the additional considerations involved in assessing model performance for such experiments, the presentation of the evaluation results for the incremental reactivity experiments in Appendix C give plots for each experiment. These include experimental and calculated time plots of  $\Delta([O_3]-[NO])_{Base}$ ,  $\Delta([O_3]-[NO])_{Test}$ , and IR  $\Delta([O_3]-[NO])$ , where  $\Delta([O_3]-[NO])_{Base}$  and  $\Delta([O_3]-[NO])_{Test}$  are the  $\Delta([O_3]-[NO])$  in the base case and the added test VOC experiments, respectively, and

# IR $\Delta([O_3]-[NO]) = \{\Delta([O_3]-[NO])_{Test} - \Delta([O_3]-[NO])_{Base}\} / \text{ amount of test VOC added}$

where  $\Delta([O_3]-[NO])_{Base}$  and  $\Delta([O_3]-[NO])_{Test}$  are the  $\Delta([O3]-[NO])$  in the base case and the added test VOC experiments, respectively. The IR  $\Delta([O_3]-[NO])$  values are given in molar units (e.g., ppm  $\Delta([O_3]-[NO])$  / ppm VOC added) if the test VOC is a single compound, or in mole carbon units if the test VOC is a complex mixture such as a petroleum distillate. Each figure includes plots for experiments with a single compound or group of similar compounds.

Note that in the incremental reactivity experiments carried out in the ETC, the base case experiments were not carried out at the same time as the added test VOC experiments, but were carried out separately. This is because this is a single reactor chamber that does not permit simultaneous injections and irradiations of common reactants. For those experiments, the base case results for a given added test VOC experiment were interpolated or derived using correlations between initial reactant concentrations and other characterization results in the base case experiment. Therefore, in the plots of the  $\Delta([O_3]-[NO])$  data, the figures only show the model calculations for the base case experiment, not the experimental data.

The figures with the evaluation results for the incremental reactivity experiments also show plots of the experimental and calculated effects of the VOC on the integrated OH radical levels. This is useful for mechanism evaluation because an important factor affecting a VOC's incremental reactivity is its effect on overall radical levels, which affects  $O_3$  formation caused by the reactions of other VOCs that are present. For radical inhibiting VOCs such as higher alkanes, the reduced  $O_3$  formation caused by the effect of the VOCs on the reactions of the other compounds present counter-acts the direct  $O_3$  formation caused by the compound's own reactions, resulting in a low net incremental reactivity for  $\Delta([O_3]-[NO])$ . However, for such compounds the effects on integrated OH levels, or IntOH are quite large, indicating that the compound indeed is having a large effect on the chemistry of the system.

The IntOH levels in the experiments are calculated from the rates of consumption of the most reactive VOC in the base case mixture that reacts only with OH radicals (usually m-xylene but sometimes n-octane or 1,3,5-trimethylbenzene) (Carter et al, 1993). The effect of the test VOC on this quantity is measured by

IR IntOH = {IntOH_{Test} - InOH_{Base}} / amount of test VOC added

where  $IntOH_{Base}$  and  $IntOH_{Test}$  are the IntOH values derived from the base case and the added test VOC experiments, respectively. They are given in units of ppt-minute per ppm of test VOC added if the test VOC is a compound, or ppt-minute per ppmC of test VOC if it is a complex mixture.

#### Results

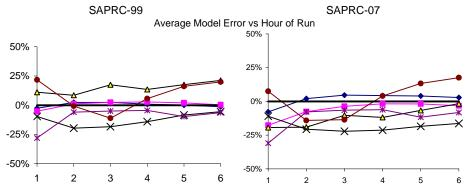
### **Results for Chamber Characterization Experiments**

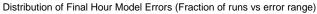
The results of the simulations of the radical source and  $NO_x$  offgasing characterization experiments are shown on Figure 5 and Figure 6, respectively. These show distribution of model errors for both the SAPRC-99 and SAPRC-07 mechanisms as described above. It can be seen that there is

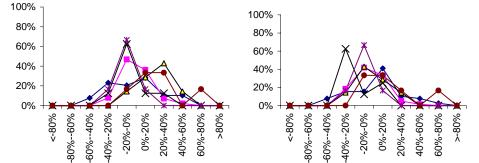
Chamber	Runs	SAPF	SAPRC-99		RC-07	
		2-Hr	Final	2-Hr	Final	
EPA	39	2%	-1%	2%	3%	
Indoor TC [a]	141	1%	0%	-8%	-3%	— <b>△</b> —EC
EC	7	9%	21%	-19%	-2%	- <del>X</del> -TVA
TVA	8	-20%	-5%	-21%	-16%	
OTC	6	-6%	-6%	-8%	-8%	UNC
UNC	6	-1%	20%	-14%	18%	• 5115

Radical Source Characterization Runs

[a] ITC, ETC, DTC, XTC, and CTC







Distribution of Hour 2 Model Errors (Fraction of runs vs error range)

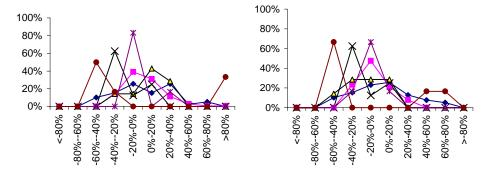
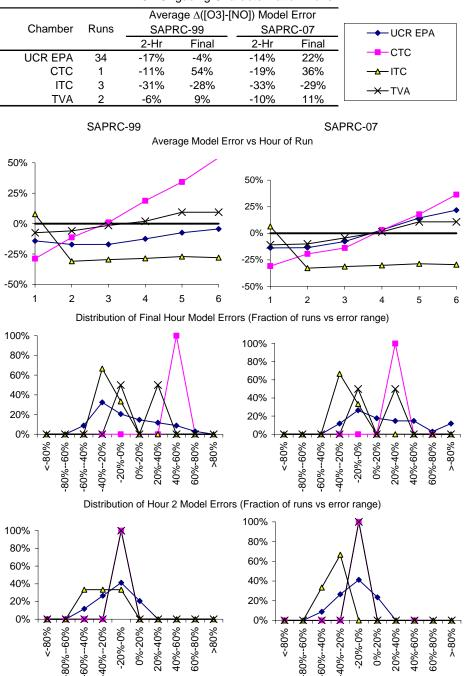


Figure 5. Distribution of  $\Delta([O_3]-[NO])$  model errors for the radical source characterization experiments.



NOx Offgasing Characterization Runs

Figure 6. Distribution of O₃ model errors for the NO_x offgasing characterization experiments

relatively large variation from run to run, indicating the variability of the chamber effects related to radical source and NO_x offgasing. The average biases for the radical source characterization runs are generally small being within  $\pm 25\%$ , as would be expected since the radical source parameters were adjusted to minimize the biases. Except for the single CTC experiment, the biases for the NO_x offgasing characterization runs are also not large compared to the variability, despite the fact that, except for the TVA chamber where the large formaldehyde offgasing makes runs insensitive to the chamber radical source, the NO_x offgasing parameters were adjusted based on the radical source characterization runs. This is consistent with the expectation that they are both due to the same effect.

From the perspective of mechanism evaluation it is important to realize that these radical source and  $NO_x$  offgasing characterization experiments are, by design, particularly sensitive to these variable chamber effects. The experiments used for mechanisms evaluation, discussed in the following section, are much less sensitive to these effects, and variabilities in radical source or  $NO_x$  offgasing should not be important sources of variability in the simulations of these experiments. However, it is important that these chamber effects not be a source of bias in the simulations of the mechanism evaluation runs, so it is important that appropriate values of the parameters representing these effects be used.

#### **Results for Mechanism Evaluation Experiments**

The performance of the SAPRC-07 mechanism in simulating NO oxidation and  $O_3$  formation in the mechanism evaluation experiments is given in Table C-1 and in the various figures in Appendix C. The ability of the mechanism to simulate effects of the added test compounds on integrated OH levels in the incremental reactivity experiments is also shown in the figures for those experiments. For comparison purposes, results for SAPRC-99 are also shown on the figures, except for those few compounds that are not represented in SAPRC-99. The results for various types of experiments are summarized below.

### **Overall Performance in Simulating Entire Dataset**

Figure 7 shows the distributions and averages of model errors in the SAPRC-07 and SAPRC-99 simulations of NO oxidized and O₃ formation in the entire set of mechanism evaluation chamber experiments modeled for this project. It can be seen that both mechanisms have essentially no bias in simulating  $\Delta([O_3]-[NO])$  after the first hour of the experiment, though they both tend to slightly overpredict NO oxidation rates in the first hour. The same is true for the SAPRC-99 simulations of the mixture experiments. On the other hand, the updated mechanism has a small positive average bias in simulating the mixture experiments, averaging about 20% for the first hour (only slightly greater than that for SAPRC-99), going down to about 6% by the end of the run. However, this bias is small compared to the overall variability of the fits, which are within ±30% for most experiments for both mechanisms. Therefore, this slight positive bias for the updated mechanism in simulating the mixture runs may not be significant.

The reason for the slight positive bias in the simulations of  $\Delta([O3]-[NO])$  in the mixture runs, if significant, is uncertain. The results for the single compounds or individual mixtures do not clearly indicate a cause in terms of particular compounds or types of compounds. It is considered unlikely that the slightly increased positive bias is due to problems with chamber characterization, since the most important chamber characterization parameters, regarding radical sources and NO_x offgasing, were readjusted for this version of the mechanism, and the other parameters were the same as used for SAPRC-99.

Indeed, if anything, Figure 5 and Figure 6 suggest that the parameters used with updated mechanism may be slightly biased towards being too unreactive in this regard. Of the rate constant

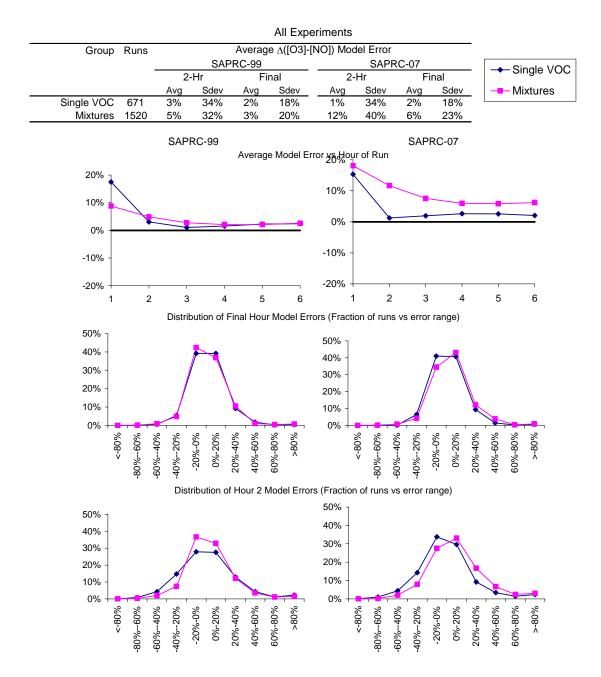


Figure 7. Distributions of  $\Delta([O_3]-[NO])$  model errors for all of the single VOC - NO_x and mixture - NO_x experiments used in the mechanism evaluation.

updates made to the base mechanism, potentially the most important is the increase in the  $OH + NO_2$  reaction, which is a major radical termination process that is important in essentially all experiments. But the increase, by itself, should cause slower NO oxidation and  $O_3$  formation, which is opposite of the direction seen. On the other hand, if parameters in the mechanisms for the individual VOCs are adjusted to compensate for this change, it might cause increased reactivity in simulations of experiments that are more sensitive to these parameters than the  $OH + NO_2$  rate constant. As indicated below, some uncertain mechanistic parameters (primarily nitrate yields in peroxy + NO reactions or yields of photoreactive aromatic products) had to be re-adjusted for the updated mechanism to fit results of reactivity and single VOC -  $NO_x$  experiments. This may need to be investigated.

#### **Evaluation Experiments for Individual VOCs**

The major mechanism evaluation dataset consisted of the >1200 experiments carried out to evaluate mechanisms of almost 130 individual compounds and mixtures. These compounds or mixtures are listed on Table 22, along with an indication of the number and types of experiments for each, and references to the figure or figures in Appendix C where the results of the evaluation are presented. Table 22 also indicates whether any uncertain parameters were adjusted in the mechanisms as a result of this evaluation, and gives codes and comments concerning the overall quality of the fits, which are described in footnotes to the table. The figures in Appendix C show the model performance for both SAPRC-99 and SAPRC-07, but Table 22 only summarizes the results for SAPRC-07, though cases where the mechanisms differ significantly are noted.

For the vast majority of the VOCs and mixtures, the performance for SAPRC-07 was similar to that of SAPRC-99, though as indicated on Table 22, mechanism parameters had to be adjusted to obtain the comparable fits. This is expected, since for most VOCs the mechanisms were not significantly changed. Exceptions and other cases worth noting are as follows:

<u>Alkylbenzenes</u>. As discussed above, significant changes were made to the ring-opening mechanisms for the alkylbenzenes and the model species used to represent the non- $\alpha$ -dicarbonyl ring opening products. However, these changes did not result in significant changes in the ability of the model to simulate aromatic - NO_x experiments or incremental reactivity experiments with aromatics, presumably because portions of both mechanisms were optimized to simulate essentially the same database. Like SAPRC-99, the updated mechanism also tended to underpredict the effects of adding CO to aromatics - NO_x irradiations, but to a lesser extent than SAPRC-99. This is shown on Figure 8, which shows results of selected toluene and *m*-xylene - NO_x experiments where CO was added. Likewise, as discussed below, the updated mechanisms also tended to overpredict direct reactivities of benzene and toluene, but again to a lesser extent than SAPRC-99. Therefore, the overall performance of the updated mechanism is an improvement over SAPRC-99 in some at least some respects, but problems in simulating all of the data still remain.

<u>Alkenes</u>. As also indicated above, it was necessary to assume lower radical yields in the reactions of  $O_3$  and  $O^3P$  with alkenes than indicated by current laboratory data in order to obtain unbiased simulations of the data. This was the case for SAPRC-99 and is also the case with this updated mechanism. However, the extent to which the yields had to be adjusted to lower values was somewhat less with this version of the mechanism, so at least in this respect the problem may be slightly reduced.

<u>Acetylene</u>. The current NASA (2006) evaluation recommends an OH + acetylene rate constant that is lower than that used in SAPRC-99 by  $\sim 17\%$  at ambient temperature and pressure. This caused a negative bias in the model simulations of the acetylene experiments that was not the case for SAPRC-99. However, this bias was not so large that it was considered appropriate to adjust the rate

Compound or Mixture	No. Ru Single		-	No. [b] Rct'y	O ₃ -NO Rate	Fits [c] Max	Adj [d]	Note [e]
Sing	gle Compoun	<u>ds</u> (or si	imple is	omeric r	nixtures)			
Carbon monoxide		13		1	ok	ok		
Ethane		7		2	ok	ok		
Propane		3		2	ok			
N-Butane		10		3	ok	ok		
N-Hexane		3		4	ok	ok		
N-Octane		13		5	ok	ok		
N-Dodecane		9		6	ok	+1		
N-Tetradecane		8		7	ok	+1		
N-Pentadecane		2		8	ok	+1		
N-C16		5		8	ok	+1		
Isobutane		4		9	ok			
2,2,4-Trimethyl pentane		2		9	ok			1
2,6-Dimethyl octane		5		9	ok	ok		
2-Methyl nonane		5		10	ok	+1		
3,4-Diethyl hexane		6		10	ok	+1		
Cyclohexane		6		11	ok	ok		
Hexyl cyclohexane		6		11	ok	ok		
Octyl cyclohexane		7		12	ok	ok		
Ethene	49	4	13	14	ok	ok	Or	
Propene	190	10	15	16	ok	ok	Or	
1-Butene	6		17		ok	ok	Or	
1-Hexene	3		17		-2	-2	Or	
Isobutene	2	3	18	19	ok			
Trans-2-butene	6	9	18	19	ok	ok		
Isoprene	28	10	20	21	ok	ok		
3-carene	4		22		-1	-1		
α-Pinene	6	4	22	23	ok	ok	Or, yN	
β-Pinene	6	2	22	23	ok	note	Or, yN	2
D-Limonene	4		22		ok	ok	- , ,	
Sabinene	3		22		ok	ok		
Cyclohexene		1		24	ok	ok		
Styrene		6		25	ok	ok		
Benzene	9	4	25	27	note	ok	уP	3,4
Toluene	60	6	23	30	note	ok	yP	4,5,6
Ethyl benzene	8	3	28	30	ok	ok	yP	1,2,0
m-Xylene	66	17	31	34,35	ok	ok	yP	6
o-Xylene	18	2	32	35	ok	ok	yP	7
p-Xylene	10	1	33	35	ok	ok	yP	6
1,2,3-Trimethyl benzene	9	2	36	39	ok	ok	yP	0
1,2,4-Trimethyl benzene	11	$\frac{2}{2}$	37	39	ok	ok	yP	
1,3,5-Trimethyl benzene	21	1	38	39	note	note	yP	8
Naphthalene	5	ĩ	40	57	+1	ok	Prm	0
Tetralin	5		40		+1 +1	ok	Prm	

Table 22.Summary of mechanism evaluation results using chamber experiments for individual<br/>compounds and mixtures.

Table 22 (continued)

Compound or Mixture	No. Ru Single	uns [a] Rct'y	Fig. N Single	lo. [b] Rct'y	O ₃ -NO Rate	Fits [c] Max	Adj [d]	Note [e]
2,3-Dimethyl naphthalene	4		40		+1	+1	Prm	
Acetylene	4	7	41	42	-1	-1		9
Methanol		3		43	ok			
Ethanol		3		43	ok			
Isopropyl alcohol		10		44	ok	ok		
t-Butyl alcohol		7		45	ok	+1	yN	
1-Octanol		4		46	ok	+1 +1	yıv	
2-Octanol		3		46	ok	+1 +1		
3-Octanol		3		46	ok	+1		
Ethylene glycol		5		47	ok	ok		10
Propylene glycol		12		48	ok	ok		10
Dimethyl ether		4		49	ok	UK		10
Diethyl ether		6		49	ok	ok	yN	
Methyl t-butyl ether		4		50	ok	ΟK	<i>y</i> r,	
1-Methoxy-2-propanol		6		51	ok	+1		
2-Ethoxyethanol		3		52	ok	• 1		
2-(2-Ethoxyethoxy) ethanol		3		52	ok			
2-Butoxyethanol		7		53	ok	ok		
2-(2-Butoxyethoxy)-ethanol		3		54	ok	ok	yN	
Methyl acetate		7		55	ok	ok	<i>J</i> 11	
Ethyl acetate		9		56	ok	ok		11
Isopropyl acetate		3		57	ok	ok		
t-Butyl acetate		6		57	ok	+1	yN	
Methyl isobutyrate		7		58	ok	ok	J 1 1	
Methyl pivalate		6		59	ok	ok		
n-Butyl acetate		8		60	ok	+1		
Dimethyl carbonate		6		61	ok	ok	yN	
Methyl isopropyl carbonate		5		61	ok	ok	yN	
Propylene carbonate		7		62	-1	ok	yN	
1-Methoxy-2-propyl acetate		6		63	ok	+1	yN	
Dimethyl succinate		6		64	ok	ok	yN	
Dimethyl glutarate		6		64	ok	ok	уN	
Texanol [®] isomers		4		65	ok	ok	2	
Furan	8			66	note	note	уP	12
2-Methyl furan	2		67	00	ok	ok	yP	12
3-Methyl furan	- 6		67		ok	ok	yP	
2,5-Dimethyl furan	2		67		ok	ok	yP	
Benzyl alcohol	6	3	68	69	ok	ok	yP	
•							<i>y</i> <b>1</b>	
Formaldehyde A cataldahyda	33 18	8 5	70 72	71 73	ok ok	ok ok		
Acetaldehyde Acrolein	18	3	72 74	13	ок ok	ok ok		
Methacrolein	3 12		74 74		ок ok	ok ok		
	12	2	/4	75				
Benzaldehyde	7	3	76	75 77	ok noto	ok noto	OV	1714
Acetone	7	10	76 78	77 70	note	note	QY	13,14
Methyl ethyl ketone	6	5	78	79	ok	ok	QY	13

Table 22 (continued)

Compound or Mixture	No. Ru Single	uns [a] Rct'y	Fig. N Single	lo. [b] Rct'y	O ₃ -NO Rate	Fits [c] Max	Adj [d]	Note [e]
2-Pentanone 2-Heptanone 4-Methyl-2-pentanone Cyclohexanone Methylvinyl ketone	1 1 6	4 3 8 9	78 78 83	80 81 81 82	ok note ok ok ok	ok note ok ok ok	QY QY	15
o-Cresol m-Cresol p-Cresol	1 1 1	1	84 84 84	85	ok -2 ok	ok ok? ok?	Prm	16 16,17 16,18
Para toluene isocyanate 2,4-Toluene diisocyanate 2,6-Toluene diisocyanate		6 7 2	86 87 87		ok ok ok	ok ok ok	Prm Prm Prm	
N-Methyl-2-pyrrolidone N-Propyl bromide N-Butyl bromide Trichloroethylene		6 6 8	88 89 89 90		ok -1 -1 +2	ok +2 +2 +2	yN	19 19 20
1,3-Dichloropropene mixture 2-(chloromethyl)-3-chloropropene Chloropicrin Chlorine	6 6 2	3 1 5 1	91 94	92 93 95 96	ok -1 ok ok	ok ? ok ok		21 20 22
Hexamethyldisiloxane Hydroxymethyldisiloxane D4 cyclosiloxane	Z	1 3 4 3		90 97 97 97	ok ok ok ok	ŬK.	Prm Prm Prm	22
Carbon disulfide Methyl isothiocyanate Dimethyl sulfoxide S-ethyl dipropylthiocarbamate	2	4 4 6	99	98 98 100	ok ok -2	ok ok ok	Oth Oth Oth	21 21 23
(EPTC)		5		101	ok	ok	Oth	21
Safety-Kleen mineral spirits "A" (type I-b, 91% alkanes)	<u> </u>	<u>omplex</u> 3	<u>Mixture</u>	102	ok	+1		24
Safety-Kleen mineral spirits "B" (type II-c)		3		102	ok	+1		24
Safety-Kleen mineral spirits "C" (type II-c)		3		102	ok	+1		24
Safety-Kleen mineral spirits "D" (type II-c)		3		102	ok	+1		24
Exxon Exxol® D95 Fluid Exxon Isopar® M Fluid Oxo-decyl acetate VMP naphtha Kerosene Dearomatized Alkanes, mixed,		6 5 4 4 2		103 103 104 105 105 106	ok ok ok ok ok ok	ok ok ok ok ok ok		24 24 24 24 24 24
Dearomatized Alkanes, mixed, predominately C10-C12 (ASTM1C)	)	2		106	ok	ok		24

Table 22 (continued)

Compound or Mixture	No. Ru Single		Fig. N Single		O ₃ -NO Rate	Fits [c] Max	Adj [d]	Note [e]
Synthetic isoparaffinic alkane mixture, predominately C10-C12 (ASTM3C1)		4		106	ok	ok		24,25
Reduced aromatics mineral spirits (ASTM1B)		3		106	ok	ok		24
Regular mineral spirits (ASTM1A) Aromatic 100		3 4		106 107	ok ok	ok ok		24 24

[a] Number of chamber experiments. "Single" refers to single VOC - NOx or VOC + CO or alkane - NOx irradiation; "Ret'y" refers to incremental reactivity experiment.

[b] Figure number in Appendix C where mechanism performance for single VOC or incremental reactivity experiments is shown.

[c] Qualitative indication of ability of mechanism to fit initial rates of O3 formation and NO oxidation ("rate") and final ozone yields ("Max"). The former is more indicative of model performance under relatively high NOx, MIR-like conditions, and the latter is indicative of model performance in simulating O3 impacts under lower NOx conditions. If blank, then data are not available to evaluate this aspect of the mechanism. Codes used are as follows:

- ok Model simulates most of the data within the experimental variability, with low or no apparent biases.
- $\pm n$  Model tends to overpredict (+) or underpredict (-) O₃ yield or O₃ formation and NO oxidation rates.  $\pm 1$  = moderate but apparently consistent biases;  $\pm 2$  = potentially significant biases
- ? The data are insufficient to evaluate this aspect of the mechanism.

note See note for a discussion of the model performance.

- [d] Indicates if mechanism was adjusted to fit the data in this evaluation. Codes indicate the type of adjustment, as follows:
  - yN Nitrate yield in peroxy + NO reaction(s) adjusted
  - yP Yield of photoreactive products(s)adjusted. For aromatics, this is the AFG1/AFG2 ratio.
  - Or Radical yield in  $O_3$  and  $O^3P$  reaction adjusted.
  - QY Quantum yield for photodecomposition adjusted
  - Prm Parameterized mechanism used with various parameters adjusted.
  - Oth Other adjustments were made. See references in notes.
- [e] Notes and comments concerning the evaluation results of mechanism adjustment, as follows:
  - 1 The model significantly overpredicts the direct reactivity measured by Carter and Malkina (2002) (see "Iso-Octane" on Figure 15)
  - 2 The model tends to overpredict  $O_3$  in the  $\beta$ -pinene  $NO_x$  experiments but gives reasonably good simulations of the reactivity experiments.
  - 3 Model overpredicts  $O_3$  formation rate in the arc light benzene  $NO_x$  experiments but tends to underpredict it in the blacklight runs. Model gives reasonably good simulation of most of the incremental reactivity experiments.
  - 4 The model underpredicts the direct reactivities measured by Carter and Malkina (2002), but not as much as SAPRC-99 (see Figure 15).
  - 5 Model overpredicts initial NO oxidation and O₃ formation rates in the toluene NO_x blacklight experiments but gives good simulations to these experiments in the TVA chamber and in chambers using arc lights. Model gives good simulations of the incremental reactivity results. The

Table 22 (continued)

model significantly overpredicts the reactivity seen in the toluene -  $NO_x$  experiments in the UNC outdoor chamber, but this could be due to chamber characterization problems. The model underpredicts the direct reactivities measured by Carter and Malkina (2002), but not as much as SAPRC-99 (see Figure 15).

- 6 The model underpredicts the effects of CO addition on O₃ formation, though to a lesser extent than SAPRC-99 (see Figure 8).
- 7 The model somewhat overpredicts the reactivity seen in the o-xylene  $NO_x$  experiments in the UNC outdoor chamber, but this could be due to chamber characterization problems.
- 8 The model tends to overpredict  $O_3$  formation in experiments in the EC but gives good simulations to results of more recent experiments using both blacklights and arc lights. The model somewhat overpredicts the direct reactivities measured by Carter and Malkina (2002), but the discrepancy may be within the uncertainty of the measurement.
- 9 The model consistently underpredicts the reactivities in the acetylene  $NO_x$  experiments, but the underprediction of the incremental reactivity results is relatively small. The SAPRC-99 mechanism, which uses a higher rate constant for OH + acetylene based on an earlier recommendation by Atkinson (1994), simulates the data with much less bias. This rate constant was changed to reflect the recommendation in the NASA (2006) evaluation.
- 10 Even though the mechanism was not changed, the model performs somewhat better than SAPRC-99 in simulating some experiments.
- 11 The model somewhat underpredicts the direct reactivity measured by Carter and Malkina (2002) (see Figure 15).
- 12 The model gives reasonably good simulations of earlier ITC experiments but tends to underpredict maximum  $O_3$  in the new arc light and blacklight experiments carried out for this project.
- 13 See base mechanism documentation (footnotes to Table A-2) for a discussion of the adjustments made for this compound.
- 14 The reactivity is somewhat underpredicted in the acetone  $NO_x$  experiments with the arc lights and in the outdoor chamber but is well simulated in the blacklight chamber runs. The incremental reactivity results are reasonably well simulated.
- 15 The model evaluation results for this compound are highly variable.  $O_3$  formation in the single heptanone -  $NO_x$  experiment is significantly underpredicted, but the reactivity in one of the two incremental reactivity experiments is overpredicted, while the other two incremental reactivity experiments are reasonably well simulated. The latter were used as the basis for adjusting the photolysis rate, which was an important uncertain parameter in affecting the results. Note that the photolysis rate adjusted to fit this compound affects the base mechanism because the photolysis rate used for the lumped higher ketone product, PROD2, is based primarily on the photolysis rate derived for this compound.
- 16 The parameterized mechanism used for all the cresol isomers was adjusted to fit the data for ocresol based on the model simulation of a single experiment. The  $\Delta([O_3]-[NO])$ , cresol and PAN data in that one experiment are simulated reasonably well.
- 17 The model underpredicts  $O_3$  formation in the m-cresol  $NO_x$  experiment and gives an incorrect prediction of the effect of o-cresol addition on the initial NO oxidation and  $O_3$  formation rate in the reactivity experiment, but simulates the effect on final  $O_3$  reasonably well.
- 18 The one p-cresol NO_x experiment is simulated reasonably well.

Table 22 (continued)

- 19 No attempt was made to adjust the approximate mechanisms to fit the chamber data. The performance indicates the performance of the approximation of using chlorine mechanisms to estimate mechanisms for Br-containing species.
- 20 No attempt was made to adjust this mechanism to improve simulations of the data.
- 21 See Carter and Malkina (2007a) for a discussion of adjustments made to these mechanisms to fit the chamber data.
- 22 The effects of  $Cl_2$  on n-butane  $NO_x$  irradiations and the effects of multiple  $Cl_2$  additions to a surrogate  $NO_x$  experiment were reasonably well simulated.
- 23 The initial NO oxidation and  $O_3$  formation rates are significantly underpredicted in the DMSO -NO_x experiments but are only slightly underpredicted in the MIR-type incremental reactivity experiments. Except for one experiment where the model overpredicts DMSO reactivity, the effects of DMSO on final  $O_3$  in the lower NO_x reactivity experiments are reasonably well simulated.
- 24 The mechanism evaluation with these complex mixtures primarily tests how well the mixtures are represented by the distribution of model species used to represent them. No mechanism adjustments can be made to improve simulations in these cases.
- 25 The model performance with this version of the mechanism is considerably better than SAPRC-99, which had a consistent bias in underpredicting the  $O_3$  impact (overpredicting the  $O_3$  inhibition) of this mechanism.

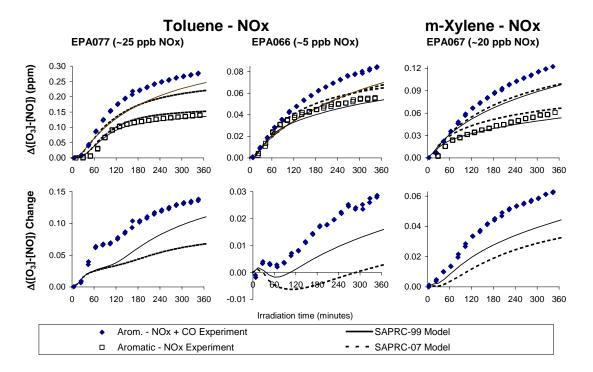


Figure 8. Experimental and calculated effects of CO addition in representative toluene and m-xylene NO_x experiments carried out in the UCR EPA chamber.

constant, and there were not other uncertain aspects of the mechanism considered to be appropriate to adjust to remove this bias.

Higher Ketones. The photolysis rate used in the base mechanism for the lumped model species used to represent the more reactive ketone products, PROD2, is based on overall quantum yields derived based on model simulations of the experiments with methyl propyl ketone, methyl isobutyl ketone and 2-heptanone. The data indicate that the quantum yields decrease with carbon number, but the extent of the decrease with the higher ketones is somewhat greater with the updated mechanism than SAPRC-99. This resulted in a lower overall photolysis rate for the PROD2 model species. However, the very limited and somewhat consistent data for 2-heptanone provides the only information about ketones with greater than 7 carbons, which are used as the basis for the even larger ketones that are important in alkane and other photooxidations. More data are needed to place the estimates for photolysis rates of higher ketones on a firmer basis.

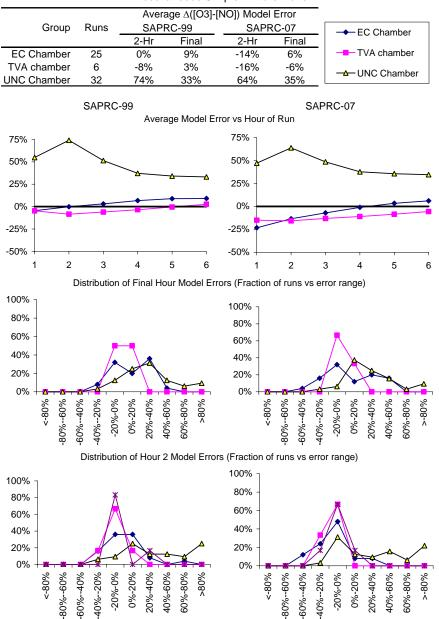
<u>Alkyl Bromides</u>. Since developing mechanisms for bromine species was beyond the scope of this project, the mechanisms for the few bromine-containing compounds that are represented are estimated based on mechanisms derived for the corresponding chlorine-containing compounds. The chamber data for n-propyl and n-butyl bromides, shown on Figure C-89, indicate that this may somewhat underestimate the rate of initial NO oxidation and  $O_3$  formation but significantly overestimate the impact of the compound on final  $O_3$  yields. The implication of this on predicted MIR values for these compounds is uncertain, but it is clear that low  $NO_x$  reactivities of these compounds are almost certainly overestimated.

<u>Isoparaffinic Alkane Mixtures</u>. Carter and Malkina (2005) noted that the SAPRC-99 mechanism predicted much more  $O_3$  inhibition in the incremental reactivity experiments with the synthetic isoparaffinic alkane mixture (designated ASTM3C1) than observed experimentally, and concluded that there is a problem either with the characterization of such mixtures or with branched alkane mechanisms in general. However, although neither the composition of the mixture nor the branched alkane mechanisms were changed, the updated mechanism now gives much better simulations of these data, as shown on Figure C-106. This indicates that reactivities of compounds such as these, and presumably others, can be sensitive to changes in the base mechanism that has nothing directly to do with the mechanisms for the compounds themselves.

### **Evaluation Experiments for Mixtures**

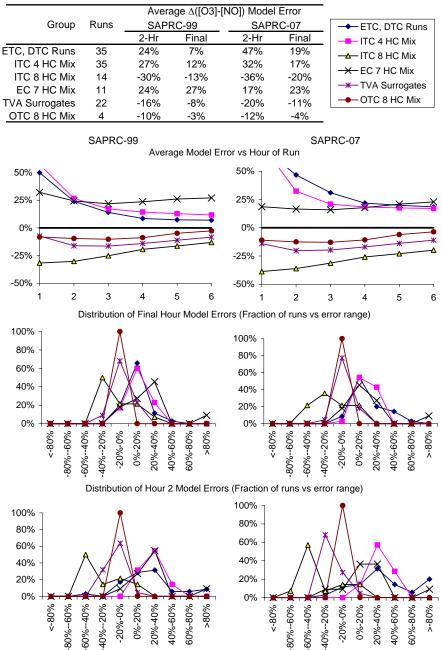
Figure 9 through Figure 13 show distribution plots for the various types of mixture -  $NO_x$  experiments in the current evaluation set. For most types of mixtures the model performance is generally satisfactory in terms of overall biases, but there are cases where the updated mechanism does not perform quite as well as SAPRC-99. These are discussed below for the various types of experiments.

Simple mixture experiments. These are runs with mixtures that are not considered to be complete surrogates because they do not contain at least one representative each of alkanes, alkenes, and aromatics. Figure 9 shows distributions of model errors for these runs, grouped by the chamber employed. It shows that the average biases and distribution of errors are similar for both mechanisms. The mixture experiments in the TVA and UCR EC chamber are reasonably well simulated, while the reactivity experiments in the mixture experiments in the UNC chamber are overpredicted by about the same amount in both mechanisms. Given the good performance for the quite different EC and TVA chambers, the poorer performance in simulating the UNC chamber data is considered to be likely due to characterization rather than mechanism problems.



Miscellaneous Simple Mixture Runs

Figure 9. Plots of model errors in simulations of miscellaneous mixture - NO_x experiments carried out in various chambers.



Miscellaneous Surrogate Runs

Figure 10. Plots of model errors in simulations of miscellaneous surrogate -  $NO_x$  experiments carried out in various UCR chambers and in the TVA chamber.

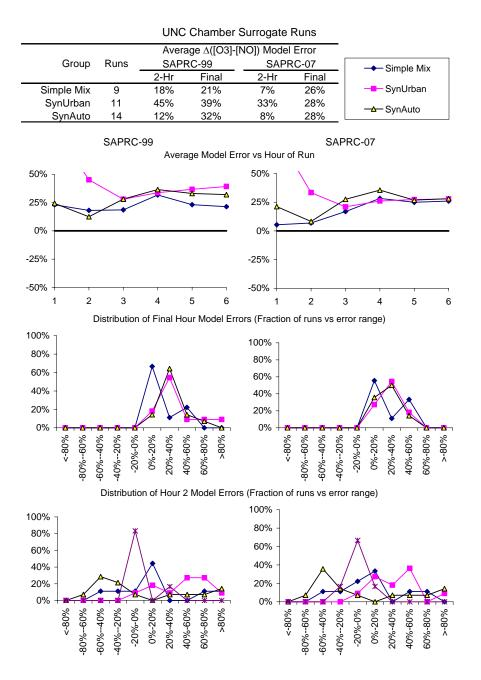
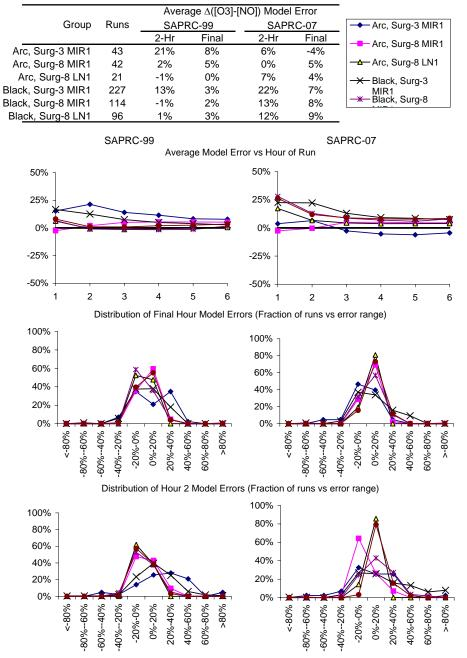
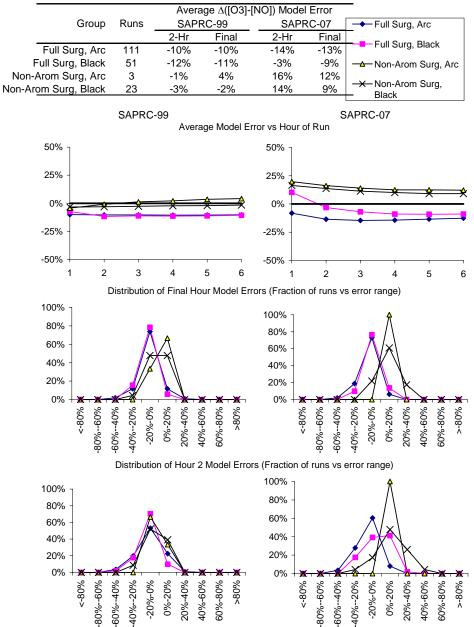


Figure 11. Plots of model errors in simulations of surrogate -  $NO_x$  experiments carried out in the UNC chamber.



Earlier Chamber Standard Base Case Surrogate Runs

Figure 12. Plots of model errors in simulations of the standard base case surrogate - NO_x irradiations carried out in conjunction with the incremental reactivity experiments in the ETC and DTC (blacklight), and CTC and XTC (arc light) chambers.



EPA Chamber Surrogate - NOx Runs

Figure 13. Plots of model errors in simulations of the surrogate -  $NO_x$  experiments carried out in the UCR EPA chamber.

Miscellaneous Surrogate Experiments. These are experiments with mixtures that contain at least one alkane, alkene and aromatic that are designed to represent, albeit in a simplified fashion, reactive organic gas mixtures that are emitted into ambient atmospheres. The more recent experiments in the UCR EPA chamber are considered separately because they were carried out at generally lower pollutant levels than the earlier chamber experiments, and conditions in that chamber are considered to be somewhat better characterized. Figure 10 shows the distribution of model errors in the earlier surrogate -NO_x experiments carried out in various UCR and the TVA chamber, and Figure 11 shows the results for various surrogate mixtures in the UNC chamber. Because of the large number of the many standard surrogate experiments used as base cases in incremental reactivity studies in the UCR chambers, these are excluded from Figure 10 and are shown separately in Figure 12. Overall the model performance for the updated mechanism is similar to SAPRC-99 for these experiments, though the biases tend to be somewhat more (either positive or negative, depending on the type of experiment) for the miscellaneous mixtures shown on Figure 10. The results with both mechanisms for the UNC or UCR standard surrogate runs, shown on Figure 11 and Figure 12, respectively, are similar for both mechanisms, with the reactivity in the UNC experiments again being consistently overpredicted (though not as much so as for the simple mixture runs shown on Figure 9), and the earlier UCR standard base case surrogate runs being well simulated.

<u>New Surrogate Experiments in UCR EPA Chamber</u>. A large number of surrogate -  $NO_x$  experiments have been carried out in the new UCR EPA chamber, most based on a similar 7- or 8-compound mixture designed to represent ambient VOC mixtures (Carter et al, 1995c, Carter and Malkina, 2005)¹. As discussed by Carter (2004), a large number of such experiments were carried out at a variety of NO_x and ROG levels, including NO_x levels as low as 2 ppb, giving a large and reasonably well characterized database for testing model predictions of how O₃ changes with ROG and NO_x levels. The results indicated a bias in the SAPRC-99 mechanism in underpredicting O₃ formation and NO oxidation at low ROG/NO_x levels, which have not been seen in simulating the earlier surrogate experiments carried out at higher NO_x levels (Carter, 2004; Carter et al, 2005b). Since then, a number of other experiments have been carried out in this chamber to further investigate this, including experiments using the blacklight light source and experiments using a "non-aromatic" surrogate with the aromatic constituents of the 7- or 8- compound surrogate mixture removed. The latter are useful to evaluate whether the bias at low ROG/NO_x is due to problems with the aromatics mechanisms, which are considered to be the most uncertain component of the overall mechanism for mixtures.

The performance of the mechanisms in simulating these experiments is shown in Figure 13 and Figure 14. Figure 13 shows distribution plots of model errors similar to those shown above for other mixtures, and shows that overall the updated mechanism simulates the full surrogate (i.e., the surrogates with the aromatics) approximately as well as SAPRC-99, but that the updated mechanism has a slight positive bias in overpredicting  $O_3$  formation and NO oxidation rates in the non-aromatic surrogate runs. Figure 14 shows plots of model errors against the ROG/NO_x ratio, similar to those shown previously (Carter, 2004; Carter et al, 2005b). This shows that the problem with the model underpredicting  $O_3$  formation and NO oxidation rates at the lower ROG/NO_x ratios has not been eliminated, and that the extent to which the bias is affected by ROG/NO_x ratios is essentially the same. This is observed in the blacklight as well as the arc light chamber experiments.

On the other hand, Figure 14 shows that if the aromatics are removed, the dependence of the bias on  $ROG/NO_x$  is in the opposite direction as seen with the full surrogate, with the model tending

¹ The 7-compound surrogate was the same as the 8-compound surrogate except that formaldehyde was removed because of experimental issues. Carter and Malkina (2005) showed that this removal should not significantly affect experimental or mechanism evaluation results.

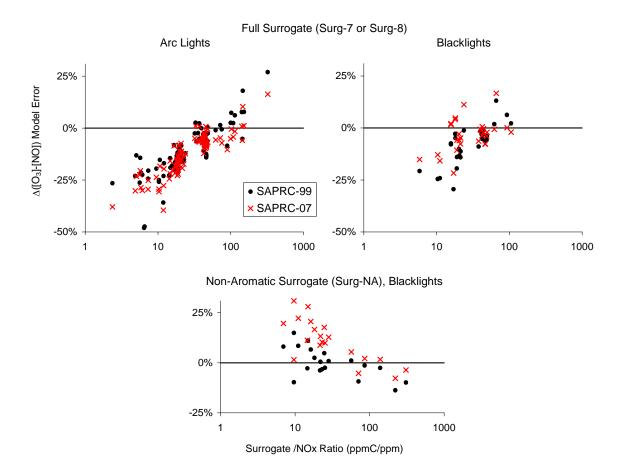


Figure 14. Plots of model errors in simulations of 6-hour  $\Delta([O_3]-[NO])$  against initial ROG surrogate /NO_x ratio.

to overpredict reactivity more at lower  $ROG/NO_x$  ratios, and giving better predictions of the data at the higher  $ROG/NO_x$  conditions. This is true for both versions of the mechanism, but has been somewhat exacerbated as a result of the mechanism update.

Overall, the evaluation with the experiments with mixtures indicate a slight degradation of model performance for the updated mechanism compared to SAPRC-99, though this is not seen for all types of mixtures. Figure 7, above shows a very slight ( $\sim$ 5%) bias in the updated mechanism in simulating the mixture experiments when all are lumped together, with the bias being greater ( $\sim$ 10%) in simulating initial NO oxidation and O₃ formation rates. However, when examining run types separately, one sees the biases vary with type of experiment, with some types of experiments having greater positive biases and some having greater negative biases, compared to SAPRC-99.

The difference for the UCR EPA full surrogate vs. non-aromatic surrogate at low  $ROG/NO_x$  conditions is suggestive, with the experiments with the aromatics having the distinct negative bias while those with aromatics removed having the bias in the opposite direction. But the evaluations of the single compound or incremental reactivity experiments with the individual alkanes, alkenes, and aromatics, shown in figures in Appendix C and summarized on Table 22 above, do not indicate trends in biases with individual compounds that is consistent with this. The cause and significance of this problem is uncertain, and clearly this needs further study. It is important to note, however, the biases are not large

compared to overall run-to-run variability and characterization uncertainties in model simulations of environmental chamber experiments.

#### **Mechanism Performance for Direct Reactivity Experiments**

Figure 15 shows the model performance in simulating the direct reactivity experiments of Carter and Malkina (2002) for all the compounds for which useful direct reactivity data were obtained. The results for SAPRC-99 are also shown. Except for benzene and toluene the results were very similar for the two mechanisms, with generally good fits being obtained for most compounds except for isooctane (2,2,4-trimethylpentane) and ethyl acetate. This is as expected since the mechanisms for these compounds were not changed significantly. The reasons for the discrepancies for isooctane and ethyl acetate are unknown, and have not been resolved.

Figure 15 shows that the new aromatics mechanisms do perform somewhat better in simulating the direct reactivities for benzene and toluene, though the direct reactivities of these compounds, and to a lesser extent 1,3,5-trimethylbenzene, are still overpredicted. This can be attributed to the updated mechanism assuming direct OH formation, without NO to NO₂ conversions, in the ring opening pathways that do not involve  $\alpha$ -dicarbonyl formation. However, the results suggest that actual total amount of NO to NO₂ conversion may still be less than assumed in this mechanism.

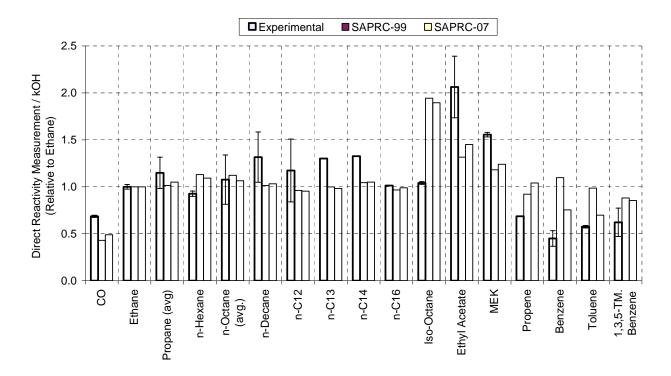


Figure 15. Model performance in simulating the direct reactivity data of Carter and Malkina (2002).

#### **UPDATED REACTIVITY SCALES**

One of the major applications of the SAPRC mechanisms is calculation of ozone reactivity scales for VOCs, including the MIR scale that is used or being considered for use in regulatory applications (CARB 1993, 2000, 2006, 2007), and a major reason behind this mechanism update is to update these reactivity scales. The SAPRC-99 mechanism was used to calculate MIR and other reactivity scales for many types of VOCs, with the latest update being that of Carter (2003a). That update includes reactivities for almost 780 types of VOCs, based on explicit or assigned mechanisms for ~560, and lumped molecule or mixture assignments for the rest. The listing included uncertainty codes for the reactivity estimates that may be potentially useful for regulatory applications or determining priorities for research. These scales, and their corresponding uncertainty classifications, have been updated as part of this project.

### Methods

The methods, scenarios, and reactivity scales that were used in this reactivity scale update are the same as employed previously for the SAPRC-99 scales (Carter 2000a, 2003), and those references should be consulted for detail. Briefly this is based on the methods and scenarios originally developed by Carter (1994a,b), with slight modifications in the averaging methods as described by Carter (2000a). These are based on 39 single-day "base case" EKMA box model scenarios (EPA, 1984) derived by the EPA for assessing how various ROG and NO_x control strategies would affect ozone nonattainment in various areas of the country (Baugues, 1990). The conditions of these scenarios are summarized on Table 23, and more details concerning the modeling inputs are given by Carter (1994b).

The scenario conditions include specifications of initial concentrations and emissions schedules for NO_x and total anthropogenic VOC emissions and also background O₃, aloft VOCs, and initial and emitted biogenic VOCs (Bauges, 1990; Carter, 1994a,b). The scenarios as originally developed by Bauges (1990) do not specify the composition of the anthropogenic VOCs, and Carter (1994a) used a standard mixture of hydrocarbons derived by Jeffries (Jeffries et al (1989) from analysis of air quality data, with minor modifications as discussed by Carter (1994a,b). This is referred to as the "Base ROG mixture" in the subsequent discussion. This base ROG mixture was not modified for the SAPRC-99 reactivity scale updates (Carter, 2000a, 2003a), and was also used in this update. Note that same base ROG mixture was used as the basis for deriving the "fixed parameter" version of the SAPRC-07 mechanism for airshed models, as discussed above. The composition of this mixture in terms of fixed parameter SAPRC-07 lumped model species in given in Table 16, above.

The base case scenarios with the NO_x inputs as specified by Bauges (1990) were used to derive the updated "base case" reactivity scales, comparable to those given by Carter (1995a, 2000a) for SAPRC-90 or SAPRC-99. Because absolute and even relative impacts of VOCs on O₃ formation are highly dependent on NO_x conditions that are highly variable in the base case scenarios, scenarios with adjusted NO_x inputs were derived to obtain scales that are more representative of standard conditions of conditions of NO_x availability. These are as follows:

• <u>The Maximum Incremental Reactivity (MIR)</u> scale is derived from the scenarios where the  $NO_x$  inputs are adjusted to yield highest incremental reactivities (changes in  $O_3$  caused by small VOC additions, divided by the amount of VOC added) of VOCs. Although the  $NO_x$  conditions yielding highest incremental reactivities tend to be the same for most VOCs, the sensitivity of  $O_3$  formation to changes in total base ROG inputs was used to determine the  $NO_x$  levels corresponding to MIR conditions. This represents relatively high  $NO_x$  conditions where, by definition,  $O_3$  is most sensitive to changes in VOC emissions.

Scenario	Max O ₃	Max 8-Hr Avg O ₃ - (ppb)	ROG / NOx [a]				Max Height	ROG input	2	Int'd OH	Final H
	(ppb)		Base	MIR	MOIR	EBIR	(kM)	[b]	(ppb)	(ppt-min)	(m)
	Averaged	Condition	s (Used	1 for ser	eening c	alculatio	ons and s		ty studies	)	
Max React (MIR)	179	117	<u></u> (0500	3.76	coming c	uroururi	ono una o	011510111	ly studies	)	
Max O ₃ (MOIR)	227	162			5.72		1.8	15	70	192	1823
Eq. Benefit (EBIR)	213	166				8.07					
			/= -								
Base Case (Used for MIR, MOIR, and EBIR scales)											0146
Atlanta, GA	173	127	7.25	3.76	5.72	8.07	2.1	12	63	190	2146
Austin, TX	172	141	9.30	3.56	5.44	8.35	2.1	11	85	174	2108
Baltimore, MD	310	192	5.15	4.12	6.29	10.24	1.2	17	84	154	1169
Baton Rouge, LA	236	167	6.83	4.53	6.74	8.91	1.0	11	62	175	968
Birmingham, AL	241	198	6.94	2.87	4.36	6.49	1.8	13	81	196	1770
Boston, MA	194	162	6.50	2.93	4.50	6.95	2.6	14	105	236	2598
Charlotte, NC	141	123	7.79	1.96	3.04	4.16	3.0	7	92	200	3046
Chicago, IL	288	230	11.63	4.53	6.78	10.12	1.4	25	40	171	1392
Cincinnati, OH	197	144	6.38	3.52	5.42	9.21	2.8	17	70	196	2816
Cleveland, OH	243	168	6.62	4.50	7.06	10.52	1.7	16	89	168	1650
Dallas, TX	183	126	4.74	4.56	6.47	9.32	2.3	18	75	140	2250
Denver, CO	192	130	6.33	5.12	7.81	11.88	3.4	29	57	129	3358
Detroit, MI	238	167	6.82	3.88	6.12	10.09	1.8	17	68	210	1844
El Paso, TX	175	129	6.59	4.74	7.31	10.18	2.0	12	65	129	2000
Hartford, CT	169	140	8.39	2.94	4.58	7.40	2.3	11	78	204	2318
Houston, TX	300	204	6.08	4.20	6.32	9.67	1.7	25	65	200	1748
Indianapolis, IN	204	139	6.64	4.09	6.62	10.01	1.7	12	52	190	1675
Jacksonville, FL	151	111	7.62	3.71	5.56	7.70	1.5	8	40	195	1485
Kansas City, MO	153	120	7.09	3.18	4.96	8.56	2.2	9	65	209	2200
Lake Charles, LA	292	210	7.42	3.68	5.39	7.32	0.5	7	40	224	457
Los Angeles, CA	561	393	7.59	5.39	8.17	11.54	0.5	23	100	128	503
Louisville, KY	204	148	5.53	3.34	5.18	7.53	2.5	14	75	231	2518
Memphis, TN	226	174	6.78	3.43	5.16	7.95	1.8	15	58	227	1750
Miami, FL	130	109	9.63	2.94	4.53	6.53	2.7	9	57	173	2720
Nashville, TN	163	135	8.05	2.65	4.00	6.07	1.6	7	50	218	1608
New York, NY	375	290	8.09	4.88	6.85	10.07	1.5	39	103	152	1512
Philadelphia, PA	235	155	6.18	4.22	6.41	9.84	1.8	19	53	196	1800
Phoenix, AZ	269	186	7.58	5.08	7.94	13.13	3.3	40	60	147	3250
Portland, OR	160	121	6.46	3.15	5.03	7.09	1.6	6	66	211	1575
Richmond, VA	233	161	6.18	3.65	5.61	9.50	1.9	16	64	191	1932
Sacramento, CA	197	135	6.59	3.95	6.12	9.28	1.1	7	60	190	1103
St Louis, MO	304	190	6.08	4.79	7.35	11.88	1.6	26	82	152	1625
Salt Lake City, UT	182	147	8.47	3.60	5.63	9.23	2.2	11	85	176	2150
San Antonio, TX	120	89	3.92	3.01	4.76	6.55	2.2	6	60	157	2308
San Diego, CA	120	141	7.09	4.82	7.37	10.26	0.9	8	90	137	850
San Francisco, CA	211	141	4.77	4.82 6.24	9.25	12.36	0.9	8 25	90 70	58	650
	211	139	4.77	0.24 3.57	9.23 5.29	7.16	1.0	23 8	68	- 38 171	991
Tampa, FL	212	139	4.30 5.31	3.56	5.29 5.47	7.10 8.91	1.0	8 15	08 70	222	1830
Tulsa, OK Washington DC	220 275							13	70 99		1830
Washington, DC	213	197	5.32	3.26	4.92	7.52	1.4	13	77	210	1421

Table 23.Scenarios used for reactivity assessment, with updated calculated maximum O3,<br/>Integrated OH, and MIR, MOIR, and EBIR NOx inputs.

[a] Ratio of initial + emitted anthropogenic reactive organic gas (ROG) input to initial + emitted NO_x. Biogenic VOC input not included.

[b] Initial + emitted anthropogenic VOC input, in units of millimoles m⁻².

- <u>The Maximum Ozone Incremental Reactivity (MOIR)</u> scale is derived from the scenarios where NO_x inputs are adjusted to yield highest maximum O₃ concentrations. This represents NO_x conditions that are most favorable to O₃ formation. MOIR NO_x levels are generally about a factor of 1.5 lower than those yielding maximum incremental reactivities.
- <u>The Equal Benefits Incremental Reactivity (EBIR)</u> scale is derived from scenarios where NO_x inputs are adjusted so that the reduction in O₃ caused by reducing base ROG inputs are the same as those caused by changing total NO_x inputs by the same percentage. This represents the lowest NO_x conditions where controls of VOCs are at least as effective as controlling NO_x; since for lower NO_x levels NO_x controls are always more effective for reducing O₃. EBIR NO_x levels are generally about a factor of 1.5 lower than those yielding maximum O₃ concentrations, or 2.3 times lower than MIR levels.

Table 23 gives the  $NO_x$  levels that correspond to these various conditions of  $NO_x$  availability that were used to derive the MIR, MOIR, or EBIR scales. The incremental reactivities for those scales were averages of the incremental reactivities calculated for the 39 scenarios of the various types.

The fixed parameter version of SAPRC-99 with the base ROG mixture composition given in Table 16 was used to simulate the base cases for the reactivity assessment scenarios used in this work. For the purpose of calculating incremental reactivities of individual compounds, model species were added to explicitly represent the compound, and also to represent the more reactive oxidation products if the "adjustable products" mechanisms were employed. For simulating reactivities of complex mixtures, lumped model species were added as indicated on Table 16, above, with the mechanisms for the adjustable parameter species (ALKn, OLEn, and AROn) being derived based on the particular mixture being assessed.

The incremental reactivity calculations were carried out by adding the amount of test compound or mixture such that the estimated amount reacted would be 0.05% the mole carbon of the base ROG input. The incremental reactivities were calculated change in final (i.e., maximum)  $O_3$  concentrations in terms of total moles formed, divided by the moles of test compound or mixture added in the calculations. The incremental reactivities are then converted from mole to mass basis by using the molecular weights for  $O_3$  and the test VOCs.

### Results

### **Predicted Ozone Formation in the Scenarios**

Before presenting the incremental reactivity results, it may be of interest to show the model predictions of  $O_3$  formation in the various scenarios used for reactivity assessment. The maximum  $O_3$  formed in the base case (unadjusted  $NO_x$ ) scenarios are tabulated in Table 23, and Figure 16 shows predicted maximum  $O_3$  levels for all scenarios used, plotted against total ROG inputs, which gives a measure of the total amount of pollution in the scenario. As expected the  $O_3$  levels correlate with the total amount of ROG input, though the correlation is not perfect, indicating the importance of other factors such as dilution, etc. As also expected (and by definition) the  $O_3$  levels are highest for the MOIR scenarios, and in all cases are the lowest for the MIR scenarios.

Note that some scenarios have  $O_3$  levels as high as 500 ppb or more, which is much higher than now occurs in urban areas in the United States. This suggests that the scenarios should be updated to reflect present conditions. However, updating the scenarios for reactivity assessment was beyond the scope of this project.

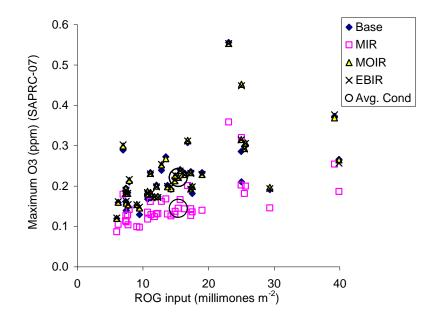


Figure 16. Plots of maximum  $O_3$  concentrations calculated for the various scenarios used for reactivity assessment against the initial ROG levels in the scenarios.

Figure 17 shows the changes in  $O_3$  formation in the various scenarios predicted using this updated version of the mechanism, compared to those calculated previously using SAPRC-99. Figure 17a shows the differences when the NO_x levels in the MIR, MOIR, and EBIR scenarios are adjusted separately for each mechanisms to yield the corresponding reactivity characteristics, while Figure 17a shows the differences when the NO_x levels are not adjusted, i.e., when the SAPRC-99 MIR, MOIR or EBIR NO_x levels are used in the SAPRC-07 calculations. (The NO_x levels, and therefore the mechanisms differences, are the same in the base case calculations shown on both plots.) It can be seen that if the NO_x levels are adjusted to yield the same reactivity conditions, the changes in O₃ predictions resulting from the mechanism update varies from scenario to scenario, ranging from a ~10% increase to a ~5% increase, though for most scenarios the update causes a decrease in predicted O₃, by about 5% on average. For a given type of scenario the decrease tends to be correlated with the ROG/NO_x ratio, with the decrease being largest at the lowest ROG/NO_x ratios.

However, the mechanism change caused an  $\sim 15\%$  decrease in the NO_x levels that yielded MIR, MOIR, or EBIR levels, so the results shown on Figure 17a do not reflect the same NO_x levels. If the NO_x levels are held constant, the changes caused by the mechanism update have a much more consistent dependence on ROG/NO_x ratio, and also larger changes for the MIR scenarios and smaller changes for the EBIR scenarios. This is consistent with the fact that O₃ sensitivities to mechanism differences are greatest at the lowest ROG/NO_x ratios (e.g., MIR), and simulations become much less sensitive as the higher ROG/NO_x ratios (EBIR). O₃ reductions of ~25% or more are seen for the MIR scenarios with the lowest ROG/NO_x ratios, while the changes for most of the EBIR scenarios are less than 5%.

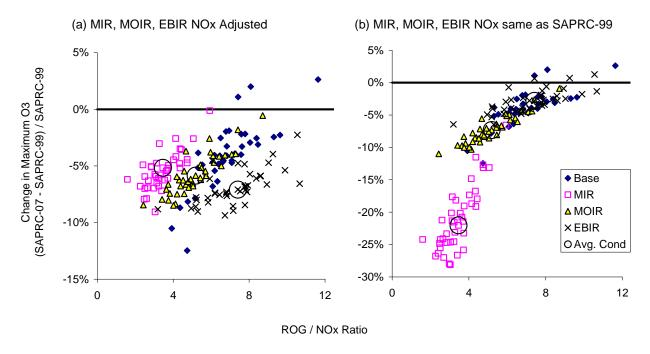


Figure 17. Change in maximum O₃ concentrations in the scenarios used for reactivity assessment, calculated using SAPRC-07 compared to SAPRC-99.

#### **Updated Ozone Reactivity Scales**

Table B-1 in Appendix B gives the results of the MIR, MOIR, EBIR, and average base case reactivity scale calculation for all the VOCs currently represented in this version of the mechanism. This includes a total of 1029 types of VOCs, of which 722 have explicit mechanism assignments and the remainder are represented using the "lumped molecule" approach, and a total of 52 complex mixtures. (The latter include the 32 complex mixtures used in previous reactivity tabulations, using the same compositions as employed previously [Carter, 2000a and references therein, Carter et al, 1997e, 2000a, 2000e; Carter and Malkina, 2005, 2007a], plus new or revised unspeciated alkane and aromatic mixture categories. The Unspeciated alkane mixtures assuming equal amounts of normal, branched, and cyclic alkanes¹, and unspeciated aromatic mixtures derived as discussed by Carter and Malkina [2005].) The table indicates whether the VOC is represented explicitly, and if so whether its reactivity was calculated using adjusted product mechanisms, whether the VOC was represented using the lumped molecule method, or whether the reactivities are given for complex mixtures. Molecular weights, carbon numbers, and (where applicable) CAS numbers are also given in the table.

The incremental reactivities in the MIR scale are of greatest interest because this is the scale that is most often used or proposed for use in regulatory and other applications. Figure 18 shows a plot of the incremental reactivities in the updated scale against those in the latest SAPRC-99 scale provided by

¹ This differs from previous tabulations where the unspeciated alkane mixtures had the normal alkanes excluded, on the theory that they could be identified in GC analyses. Therefore, the new unspeciated categories are appropriate mainly for when no analytical data are available. If analytical data are available, the correspond BR-Cnn and CYC-Cnn should be used for the corresponding unspeciated and cyclic alkane constituents, with equal amounts being used if the cyclic vs. branched ratio is unknown.

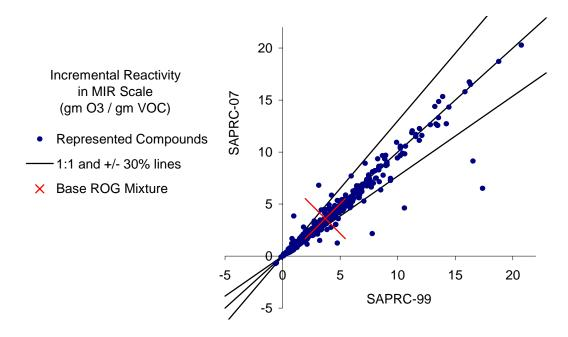


Figure 18. Plots of incremental reactivities in the MIR scale computed using the updated mechanism against those reported previously by Carter (2003a).

Carter (2003a). The 1:1 and  $\pm 30\%$  lines are also shown. The average change (excluding the outliers where the change was greater than 50%) in the MIR's was -12%, and the average absolute magnitude of the change (again excluding the outliers) was 14%. The change was less than 30% for approximately 93% of these VOCs. The MIR for the base ROG mixture, which is used as the standard for relative reactivity scales, decreased by about 2%. If this is taken into account, the average change in relative MIR values would be approximately 10%, excluding the outliers.

The compounds whose incremental reactivities in the MIR scale changed by more than 35% are listed in Table 24. The table also indicates the probable reasons for the changes for those with the greatest changes. Excluding 3-methoxy-1-butanol, where the SAPRC-99 mechanism had a factor of 10 error in the OH rate constant, the greatest changes were for halogenated compounds because of the higher estimated photolysis rates for the chloroaldehyde and chloroketone products predicted to be formed. It is interesting to note that except for the compound with the erroneous mechanism that was corrected, all the changes are less than about 120%. This suggests the probable upper limit for changes that might occur in future updates for compounds with very uncertain mechanisms for which mechanistic estimates have been made.

### **Updated Uncertainty Estimates**

The reactivity tabulation in Table B-1 in Appendix B gives updated uncertainty classifications for the various types of VOCs and other information that may be useful in this regard. This includes an indication of the availability of environmental chamber data to evaluate the mechanism for the compound, and the comprehensiveness of the data for this purpose, and also estimates of likely biases in the reactivity estimates, if known. The uncertainty and other codes that are used for this purpose are given and described in footnotes to Table B-1.

Compound	MIR (	MIR (gm $O_3$ / gm VOC)		
Compound	Old	New	Change	Reason
3-Methoxy-1-butanol	0.97	3.85	298%	1
2-(Chloromethyl)-3-chloropropene	3.13	6.81	118%	2
1,2-Dibromoethane	0.046	0.100	116%	3
1,2-Dichloroethane	0.098	0.21	116%	2
trans-1,2-Dichloroethene	0.81	1.69	108%	2
Mesityl oxide (2-methyl-2-penten-4-one)	17.37	6.51	-63%	4
3,5,5-trimethyl-2-cyclohexenone	10.58	4.62	-56%	4
Phenol	1.82	2.79	53%	5
Indene	3.21	1.50	-53%	
Propionic acid	0.79	1.21	52%	
Unspeciated c9 alkanes	2.13	1.15	-46%	
1,1,2-Trichloroethane	0.058	0.084	45%	2
Furan	16.54	9.13	-45%	6
Dichloromethane	0.066	0.039	-40%	
Chloroform	0.034	0.020	-40%	
2-Methyl 3,5-diisopropyl heptane	0.78	0.47	-39%	
2,4-Toluene diisocyanate	-0.133	-0.082	-38%	
p-Xylene	4.24	5.85	38%	
1,2-Propylene glycol diacetate	0.94	0.58	-38%	
2-Methyl-2,4-pentanediol	1.03	1.42	37%	
6-Methyl tetradecane	0.55	0.34	-37%	
5-Methyl dodecane	0.62	0.39	-37%	
6-Methyl tridecane	0.59	0.38	-37%	
Acetic acid	0.50	0.68	36%	
2,7-Dimethyl 3,5-diisopropyl heptane	0.69	0.44	-36%	

Table 24. List of compounds whose reactivities in the MIR scale changed by more than 35%.

Discussion of probable reasons for MIR change:

- 1 The OH radical rate constant used in SAPRC-99 was found to be low by a factor of 10.
- 2 Chlorinated aldehyde and ketone products are now assumed to be much more photoreactive.
- 3 The approximate method used to represent bromine-containing compounds was changed. SAPRC-99 used a highly approximate "placeholder" mechanism. SAPRC-07 represents them using the mechanism for the corresponding Cl-containing compound.
- 4 These compounds are now represented by the model species used to represent the lumped C₅ isoprene product IPRD. The estimated mechanisms used in SAPRC-99, derived using the mechanism generation system, are now considered to be too uncertain to use.
- 5 Phenol is lumped with Cresols in SAPRC-06 but was represented explicitly in SAPRC-99. However, the change in MIR is well within the relatively large uncertainty of the mechanism.
- 6 Furan is now represented explicitly. Previously it was represented by m-xylene using the lumped molecule method.

It is important to recognize that the uncertainty and bias estimates given on Table B-1 are entirely subjective, and not based on any comprehensive sensitivity and uncertainty analysis. This also does not take into the account that reactivities of some VOCs may be sensitive to environmental conditions or changes in the base mechanism, and may change if the base mechanism or scenarios are updated even if the mechanism for the VOC itself is unchanged. An analysis of such would clearly be useful.

# SUMMARY AND RECOMMENDATIONS

This project was successful in accomplishing most of its objectives, particularly the primary objective of developing a complete update to the SAPRC-99 mechanism that represents the current state of the science. However, some of the objectives of this project could not be accomplished or completed in the time frame for this project, and addressing these objectives need to be included among our recommendations for future research. In this section, we summarize the major accomplishments of this project and the results and conclusions that were obtained, followed by a summary of the objectives that could not be fully accomplished and our recommendations for future research.

#### **Summary of Project Accomplishments**

The major accomplishment of this project is the development of the SAPRC-07 chemical mechanism and its associated reactivity scales that are documented in this report. Specific accomplishments, results, and conclusions of this project are summarized as follows.

<u>Rate constants updated</u>. All the rate constants in the mechanism have been reviewed based on results of current evaluations, and updated as needed. This includes updates to the absorption cross-sections and quantum yields for the photolysis reactions, where appropriate. The most recent IUPAC (2006) and NASA (2006) evaluations were used as the primary basis for updating the rate constants in the base mechanism and common organic products, the evaluations of Calvert et al (2000, 2002) were used for reactions relevant to alkenes (Calvert et al, 2002) and aromatics (Calvert et al, 2000), and the recent evaluations of Atkinson (1997), Atkinson and Arey (2003) and Calvert et al (2000, 2002) were used for rate constants for individual VOCs. Other sources, including recent work in our laboratory on reactivity studies of specific compounds, were used as appropriate.

Most of the rate constant changes were relatively small, but a few errors were found and corrected and some potentially significant changes occurred. Various uncertainty and sensitivity studies indicate that the rate constant for the  $OH + NO_2$  reaction is particularly important, and based on the results of the recent NASA (2006) evaluation, the rate constant for ground-level conditions increased by ~18%. This could result in somewhat lower  $O_3$  predictions under some conditions (as indicated by results of box model simulations of ambient scenarios, discussed below), and probably contributed to the need to re-adjust uncertain parameters in mechanisms for some individual VOCs to be consistent with chamber data, as indicated below. Photolysis rates for some aromatic and isoprene oxidation products were increased by ~40% or more. The effects on the aromatics mechanism are compensated by other changes in the aromatics mechanisms, but the changes for isoprene may have an impact on airshed simulations, though the model performance in simulating available isoprene chamber data was not affected. However, the effects of the many changes that were made, taken as a whole, have not been fully assessed, other than the limited number of box model simulations carried out in conjunction with updating the reactivity scale.

<u>Aromatics mechanisms reformulated</u>. The mechanisms for the aromatic ring fragmentation reactions were reformulated to be more consistent with estimated explicit mechanisms that were derived as part of this project and to give predictions that are somewhat more consistent with "direct reactivity" results reported by Carter and Malkina (2002). These mechanisms incorporate much of the new information contained in the review of Calvert et al (2000), particularly in the representation of the ring opening products. However, although not as simplified and parameterized as the aromatic representation used in SAPRC-99, the updated mechanisms are still highly simplified in many respects, and are not consistent with all of the available data given by Calvert et al (2000) and others, and some of the inconsistencies with available environmental chamber data still persist.

The approach that was initially employed was to develop explicit versions of the mechanisms for representative aromatic hydrocarbons, and use these to derive more condensed, but chemically reasonable, versions for airshed model calculations. Unfortunately, because of time constraints and other problems, the effort to develop explicit mechanisms that could account for reactivity differences among aromatic isomers could not be completed within the time frame available to this project. However, the explicit mechanisms were developed to the point where they did serve as the basis for the more condensed aromatics mechanism that is described in this report. The aromatic mechanism formulation developed for this project, though simplified in some respects, represents a much closer approximation to the explicit mechanisms than SAPRC-99, and serves a useful basis for future improvements in this area.

As part of this effort, environmental chamber experiments were carried out with several furans, which were studied because these compounds are expected to form the same type of highly photoreactive fragmentation products as formed in the ring opening reactions of the alkylbenzenes, only in higher yields and without the complication of uncertain competing processes. Because the development of the explicit aromatics mechanisms based on these data could not be completed, the results of these experiments could not be incorporated in the final versions of the aromatics mechanisms developed for this work, other than in the mechanisms for the furans themselves. However, these data should be useful in future explicit aromatics mechanism development efforts. This explicit mechanism development effort, and the experiments carried out to support it, will be discussed in more detail in future reports.

<u>Chlorine chemistry added</u>. The representation of chlorine chemistry has been added to the mechanism as an optional capability. The inorganic  $ClO_x$  and Cl atom reactions with common organic products have been added as an optional module of the base mechanism, and mechanisms for chlorine atom reactions were derived for all the explicit and lumped VOCs used in the version of the mechanism for ambient simulations and in the mechanisms used to calculate reactivities of individual chlorinated VOCs. The chlorine chemistry mechanisms were based primarily on the recent IUPAC (2006) and NASA (2006) evaluations, various evaluations and studies of VOC + chlorine reactions, results obtained in our previous studies of chloropicrin (Carter et al, 1997a) and dichloropropenes (Carter and Malkina, 2007a), and also various estimation methods that were developed as part of this project.

In addition to improving the ability of airshed models to simulate air quality in regions impacted by chlorine emissions, the representation of chlorine chemistry and associated updates has resulted in improved reactivity estimates for a number of VOCs of interest in California, including the pesticides chloropicrin and dichloropropenes (Carter and Malkina, 2007a), and reduced uncertainties in reactivity estimates for chlorinated compounds in general.

<u>Mechanism generation system enhanced</u>. The mechanism estimation and generation system is an important component of SAPRC-99 that was used to generate fully explicit mechanisms for most of the non-aromatic VOCs, from which the more condensed mechanisms used in the model were derived. This system was enhanced in a number of respects for this project. Updated rate constants for the primary reactions of the individual VOCs with OH, O₃, NO₃, and O³P were incorporated in the system. The capability of estimating and generating mechanisms for reactions of VOCs with chlorine atoms was added. The types of compounds and radicals whose reactions could be generated using the system was added to include to include species with more than one ring (e.g., terpenes), species with more than one double bond, alkynes, and (to a limited extent) aromatics and unsaturated aromatic ring opening products. This was used to assist in the derivation of mechanisms for compounds that could not be processed previously, and was also useful in deriving portions of the updated aromatics and aromatic products mechanisms.

<u>Capability for adaptation to SOA predictions improved</u>. Mechanisms for predictions of PM require an appropriate representation of the formation of the low volatility products that contribute to

SOA, and how they depend on reactant conditions such as availability of NO_x. Recent environmental chamber studies (Odum et al, 1996, Hurley et al, 2001, Sato et al, 2004a, Presto et al, 2005, Doherty et al, 2005, Song et al, 2005) indicate that SOA formation can change significantly with VOC/NO_x ratios. This is attributed to competing branching ratios in reactions of peroxy radicals with NO_x, HO₂, and other peroxy radicals. Hydroperoxides formed in the reactions of peroxy radicals with HO₂ appear to be particularly important in this regard. Unfortunately, the SAPRC-90 through SAPRC-99 mechanisms, like CB4 and CB05, uses a chemical operator lumping approach to represent peroxy radical reactions that requires representing hydroperoxide formation in a highly condensed and approximate manner. This is because explicitly representing all the possible peroxy + peroxy reactions that may occur under low NO_x conditions requires an excessive number of reactions to represent processes that are unimportant to ozone formation, and the SAPRC-90/CB4 chemical operator lumping approach results in a large reduction in mechanism size without significantly impacting predictions of O₃ and formation of organic product species that are important when ozone formation occurs. However, this is not as satisfactory an approximation when the model is being used to predict formation of secondary PM.

Appropriately representing hydroperoxide formation under low  $NO_x$  conditions, and using separate species to represent low-volatility hydroperoxides, requires that a different method be used to represent peroxy radical reactions. An explicit approach, such as used in the MCM (Jenkin et al, 2003; Saunders et al, 2003), or a semi-explicit approach such as used in RADM-2 (Stockwell et al, 1990) or RACM (Stockwell et al, 1997) mechanisms, would be satisfactory in this respect, but it requires adding a significant number of species and reactions to the mechanism, and is not compatible with the lumped parameter approach used in the SAPRC mechanisms to derived mechanisms for lumped species based on the mixtures of compounds they represent (Carter, 1990, 2000a, 2000b; Adleman et al, 2005). A more computationally efficient approach would be desirable for most comprehensive modeling applications.

The SAPRC-07 mechanism developed for this project addresses these problems by implementing an alternative chemical operator approach for peroxy radicals reactions that involves adding a much smaller number of species and reactions to the mechanism, and is compatible with the SAPRC lumped parameter methods and software that has already been developed. With this method, hydroperoxide formation can be represented more explicitly, with separate lumped species formed from different compounds based on considerations such as reactivity and volatility. It also permits separate representation of organic nitrates formed in peroxy + NO reactions based on reactivity and volatility considerations, which was also difficult under the formulation used in SAPRC-99 and CB4/05.

Because development and evaluating a mechanism for prediction of SOA precursors is a major project that was well beyond the scope of this project, the initial version of SAPRC-07 does not fully take advantage of the enhanced capabilities of this mechanism to represent formation of SOA precursors. It does include a separate model species to represent the low volatility hydroperoxides formed from aromatics, primarily as a means to illustrate this capability, but its ability to predict SOA chamber experiments has not yet been evaluated. However, this version serves as a useful starting point in this regard, and can be used in a much more straightforward way to develop models that more accurately predict how SOA formation varies with conditions of  $NO_x$  availability.

<u>Mechanisms for many types of VOCs added or improved</u>. A major feature of the SAPRC mechanisms is the ability to separately represent the many hundreds of types of VOCs for reactivity assessments, toxics modeling or other applications, and for deriving condensed mechanisms tailored for the specific mixtures of compounds that are present. The rate constants and mechanisms for the VOCs represented in SAPRC-99 were updated for this project, and in some cases improvements were made for VOCs previously represented using more approximate methods. The number of types of VOCs with distinct mechanisms was increased by 23% from 585 to approximately 720, and the total number of VOC classes for which reactivity estimates could be derived (whether by explicit representation or using the

"lumped molecule" approach¹) was increased by 22% from 873 to over 1050. Most of the increases in distinct mechanisms are for alkanes, alkenes, and oxygenates found in emissions inventories, whose mechanisms could be readily derived using the mechanism generation system, but also an increased number of mechanisms were derived for more appropriate representation of the higher alkylbenzenes². Improved mechanisms are incorporated for halogenated compounds incorporating chlorine chemistry as discussed above, though most of these need to be experimentally evaluated. A few errors were found in SAPRC-99 mechanism assignments that were corrected, the most significant being a factor of 10 error in the rate constant for 3-methoxy-1-butanol.

Although mechanisms and representations were changed for a large number of the compounds, the number of compounds with significant MIR changes was relatively limited. The MIR changes were less than 25% for 95% of the chemical classes, and only 12 compounds had changes of more than 50%. However, some compounds whose MIRs were not previously listed have regulatory reactivities estimated using only "upper limit" methods (Appendix D in Carter, 2000a), so the addition of new compounds to the reactivity list may in some cases result in significantly different reactivities for regulatory applications.

<u>Updated mechanism evaluated against chamber experiments</u>. The updated mechanism was comprehensively evaluated by comparing predictions with results of all environmental chamber experiments used for SAPRC-99 evaluation, plus the results of more recent UCR experiments, and also the TVA chamber experiments used by Carter (2004), the UNC experiments used in the RADM2, and SAPRC-90 evaluations of Carter and Lurmann (1990, 1991). The results of this evaluation can be summarized as follows:

For some compounds it was found that re-adjustments to some of the uncertain mechanistic parameters had to be made to obtain mechanism performance comparable to SAPRC-99. This is apparently because changes to the base mechanism resulted in changes in parameter values that gave best fits to the data. This included primarily re-adjustments to overall nitrate yields in peroxy + NO reactions for VOCs where these are uncertain, but also the radical yields in some ozone + alkene reactions could be increased to values that are somewhat more consistent with, but still lower than, results of laboratory studies of these reactions (e.g., see Carter, 2000a, Pinho et al, 2006). These adjustments were incorporated in the updated mechanism.

In general, the model performance of the updated mechanism in simulating experiments for individual compounds or types of VOCs was comparable to that for SAPRC-99, with the overall bias for all single compound experiments, taken as a whole, being very low. Although major changes were made to the aromatics mechanism, the model performance in simulating the single aromatic and aromatic reactivity experiments did not change significantly. This can be attributed to the fact that for both SAPRC-99 and SAPRC-07, the yields or (in the case of SAPRC-07) effective quantum yields of photoreactive aromatic ring-fragmentation products were adjusted to optimize fits to the data. However, the updated mechanism did perform somewhat better in simulating direct reactivity data or effects of added CO (Carter and Malkina, 2002; Carter, 2004), though the results were still not completely satisfactory.

¹ In the lumped molecule approach, the compound is represented by assuming it has the same impact, on a per-molecule basis, as another compound or mixture of compounds assumed to have similar reactivities.

² In SAPRC-99, the higher alkylbenzenes are represented using mechanisms derived for the methylbenzenes. The updated mechanism has separate model species that incorporates the increased rate constants for reaction on the larger alkyl substituents of the aromatic ring, higher estimated nitrate yields, and reactivity differences for o-, m-, p-, and 1,2,3-, 1,2,4-, and 1,3,5-isomers.

The model performance for simulating data for some types of compounds changed even though no changes were made to their mechanisms. Biases that were previously seen in model simulations in propylene and ethylene glycol (Carter et al, 2005a) and synthetic isoparaffinic mixtures (Carter and Malkina, 2005) were significantly reduced. On the other hand, slightly increased positive biases were seen in simulations of effects for some types of compounds, such as the larger n-alkanes, on maximum  $O_3$  yields in lower NO_x conditions. These results indicate that  $O_3$  reactivity predictions, at least for chamber experiments, can be sensitive to changes in the base mechanism even if the mechanism of the VOC is not changed.

One area of potential concern is that the mechanism update caused a slight increase in overall biases in model simulations of experiments with mixtures of VOCs, including those designed to simulate ambient conditions. For all such experiments, the average bias in the simulations of the  $O_3$  formation and NO oxidation rates in the second hour of the experiments increased from 5% to 12%, and the biases in simulations of final  $O_3$  formed and NO oxidized increased from 3% to 6%. However, when examining run types separately, one sees the biases vary with type of experiment, with some types of experiments having greater positive biases and some having greater negative biases, compared to SAPRC-99. These changes are small compared to the ±30% variability of the fits overall, but because of the large number of such experiments (>1500 total) it may be statistically significant.

The mechanism update also did not solve the problem, noted by Carter (2004) and Carter et al (2005b) that SAPRC-99 had a consistent bias in underpredicting rates of  $O_3$  formation and NO oxidation in surrogate - NO_x experiments carried out at relatively low NO_x levels in the new UCR EPA chamber, with the bias decreasing at higher ROG/NO_x ratios. This bias still exists with the updated mechanism, with the dependence of ROG/NO_x ratios being approximately the same. It is interesting to note that the dependence of the bias on ROG/NO_x in experiments in this chamber is in the opposite direction when the aromatics are removed from the surrogate, suggesting that the problem may be related to the aromatics mechanism, both for SAPRC-99 and SAPRC-07.

<u>Mechanism implementation</u>. The mechanism developed in this project was implemented for the box model calculations used for reactivity scale calculations, and the data files used in this implementation can serve as the basis for implementing in more comprehensive airshed models such as CMAQ or CAMx. Although there was insufficient time and resources remaining in this project to adapt the updated mechanism into such a model, the necessary data files and associated implementation documentation are being made available at the project web site at http://www.cert.ucr.edu/~carter/SAPRC. The types of data and files formats provided are similar to those used when distributing SAPRC-99, which has been successfully implemented into various models. However, we will continue to provide guidance to modelers in implementing this mechanism, as needed.

An important part of mechanism implementation is providing assignments of the many chemical categories used in speciation profiles for emissions inventories to the model species used in the mechanism. As part of this project, the emissions speciation database previously developed to provide a comprehensive and consistent speciation approach for the SAPRC-99, RADM2, CB4, and CB05 is being updated to include SAPRC-07 as one of the optional mechanisms (Carter, 2007). The fixed-parameter version of SAPRC-07 mechanism is implemented first, with work on updating the system for the variable parameter version being planned for the near future, and when completed will be made available at the SAPRC mechanism web site noted above.

<u>Reactivity scales updated</u>. The updated mechanism developed for this project was used to calculate MIR and other reactivity scales for all the ~780 types of VOCs for which reactivities values were provided on the most recent SAPRC-99 update (Carter, 2003a), plus ~285 additional types of VOCs that have been added as part of this update. Uncertainty classifications were also updated as part of this

work, and an additional code, indicating the estimated likely bias of the reactivity value (if known) was added. Although as indicated above the number of VOCs for which large changes in MIR values is relatively limited, the MIR values changed by more than 5% for a majority (56%) of the VOCs whose MIRs were tabulated previously. It is recommended that these be used to supercede the reactivity values distributed previously (Carter, 2000a, 2003a).

Preliminary assessment of impacts of updates on predictions of ambient ozone. Although this mechanism has not yet been implemented in comprehensive airshed models, the results of the box model simulations carried out in conjunction with the reactivity scale update provides some indication of how the mechanism update may affect predictions of ambient ozone. These are one-day of 39 simplified EKMA model scenarios designed to represent O₃ formation in 39 areas in the United States in the late '80's (Baugues, 1990), with NO_x levels adjusted to represent various conditions of relative NO_x availability that are relevant to VOC reactivity (Carter, 1994a). The results indicate that the mechanism update causes changes in maximum ozone concentrations ranging from a ~10% decrease to a ~5% increase, with the predicted O₃ decreasing by about 5% on average. For a given type of scenario, the decrease tends to be correlated with the ROG/NO_x ratio, with the decrease being largest at the lowest ROG/NO_x ratios. However, this is not necessarily the case if the NO_x levels are varied with the other scenario conditions held constant, which means that the ROG/NO_x ratio is not the only factor determining how the mechanism update changes predictions of O₃ formation in ambient scenarios.

Overall, this suggests that it is more likely than not that the mechanism updates will cause slight decreases in predicted ambient  $O_3$ , though this may not be true for all areas or scenarios. However, the box models used in the reactivity assessment calculations are highly simplified representations of ambient conditions, and comprehensive models are needed to fully assess the impacts of this update on ambient  $O_3$  predictions, and also on predictions of effects of control strategies.

## Recommendations

Although the accomplishments of this project were significant, there were some objectives of this project that could not be met within the time and resource constraints available for this project, and there areas where work is needed that were beyond the scope of the project as proposed. These objectives are still important, so the first recommendation resulting from this project is that work be carried out to address these objectives. These and other recommendations are summarized below.

<u>Aromatics Mechanisms</u>. Although the reformulated aromatics mechanisms developed in this work represent an improvement over SAPRC-99 in terms of representation of the actual chemistry expected to be involved, they still contain significant simplifications and approximations, and are not fully consistent with all recent laboratory results. A considerable effort was expended in this project in an attempt to develop explicit or near-explicit mechanisms that could predict reactivity differences in aromatic isomers (such as indicated in the chamber data of Carter et al, 1997a), but because of time constraints this could not be completed, and the preliminary explicit mechanisms were used as a basis for generalized mechanisms for aromatics that is incorporated in the current SAPRC-07. This explicit mechanism development work, and the environmental chamber experiments with furan carried out to support this effort, will be described in more detail in future reports once more progress can be made in this area.

As indicated above, the reformulated aromatics mechanisms gave somewhat improved performance in simulating the direct reactivity results of Carter and Malkina (2002), and also somewhat improved performance in simulating the effects of CO when added to aromatic -  $NO_x$  experiments (Carter, 2004). However, the performance, though improved, was still not entirely satisfactory in these regards, since direct reactivity was still somewhat overpredicted, and the effects of CO addition was still

underpredicted. In addition, the problem of underpredicting  $O_3$  at low ROG/NO_x ratios and low NO_x levels (as noted by Carter, 2004), which is attributed to problems with the aromatics mechanisms, has not been resolved. Therefore, although progress has been made, work on the aromatics mechanisms is still needed.

<u>Chlorine and Other Halogen Mechanisms</u>. Significant progress was made in improving the representation of chlorine chemistry and chlorine-containing compounds, but more work is needed in this area. Because of limitations in the mechanism generation system's ability to estimate reactions of chlorine-containing alkoxy radicals, the system could not derive complete mechanisms for the reactions of chlorine atoms for the alkenes without having to make explicit assignments for these radicals as required. Because this is a time-consuming process, chlorine mechanisms could only be derived for the most important or representative alkenes, with the mechanisms for the others being approximated based on these results. This is probably not a major problem for most airshed and reactivity calculations, but is a limitation of the present system.

A more significant problem is the fact that mechanism evaluation and reactivity data is available for only a limited number of chlorinated compounds, and the limited data that exist suggest that halogencontaining oxygenated products of these compounds may be considerably more reactive than the model species used to represent the oxygenated products of the unhalogenated compounds (see, for example, Carter and Malkina, 2007a). Although the data for chloropicrin and the 1,3-dichloropropenes (Carter and Malkina, 2007a) are reasonably well simulated by the current mechanism, the simulations of the experiments with trichloroethylene (Carter et al, 1996a) are not as satisfactory in some respects. Therefore, more data and mechanism development work is needed on individual chlorinated compounds and their oxidation products.

A similar effort is needed for adding bromine chemistry and reducing uncertainties in reactivity estimated for bromine- or iodine-containing compounds, but this was beyond the scope of this project. Such compounds are also present in emissions inventories, and bromine or iodine chemistry may need to be represented in some ambient scenarios. The few bromine-containing compounds representing in the current mechanism are approximately represented using the mechanisms for the corresponding chlorine-containing compounds, but the biases introduced by this representation are highly uncertain, and iodine-containing compounds are not currently represented in this mechanism.¹ Work in this area is needed if these compounds, or non-chlorine halogen chemistry, are determined to be important.

<u>Mechanisms for Amines.</u> A preliminary analysis of recently completed environmental chamber experiments for amines (unpublished results from this laboratory) indicated that the estimated mechanisms for amines, used in the initial version of the SAPRC-07 reactivity scale submitted to the CARB in June, 2007, was incorrect. Therefore, the existing estimated mechanisms for amines, and their corresponding reactivity values, have been deleted from this version of the mechanism. Estimated mechanisms and reactivities for amines will be provided once the analysis of these data are completed (Carter and Warren, 2007). Unfortunately, the new environmental chamber data obtained are suitable only for qualitative mechanism evaluation because we were unsuccessful in obtaining quantitative analyses of the amines in the gas phase, and evidence was obtained that not all the amines injected into the experiments were available for gas-phase reactions, due to apparent wall losses and other heterogeneous reactions occurring. Therefore, the amines mechanisms to be provided by Carter and Warren (2007) will be more uncertain than those given for most other VOCs, and more data, with improved analytical methods, are needed to reduce uncertainties for mechanisms for amines.

¹ Work on methyl iodide is being carried out under separate funding, and a mechanism for this compound and iodine species may be included in a future update.

<u>Mechanism Generation System</u>. As discussed by Carter (2000a), the mechanism generation system incorporates a large number of estimation methods for alkoxy, peroxy, and other radical reactions that serve as the basis for the full oxidation mechanisms that are derived. These are based on various estimation methods and a large body of data for individual reactions that were available up to the time SAPRC-99 was developed. Although an objective of this project was to update these radical reaction estimation methods based on any new data or theories that may have become available since then, because of time constraints we were unable to carry out these updates as part of this project. Although there is no indication that significant changes or updates to this system are needed, and in general the system has performed reasonably well for the types of compounds it is designed to represent, the predictions of the system is an integral part of the current SAPRC mechanisms, and updating its assignments should be included as part of the next comprehensive mechanism update effort.

As indicated above, the lack of estimation assignments for reactions of halogenated radicals makes generation of most chlorine + alkene reactions difficult, and methods for estimating more of such reactions need to be implemented to permit full incorporation of chlorine chemistry for unsaturated VOCs. Estimation assignments, or heat of formation estimates needed to support the existing estimation methods, are also lacking or unreliable for many types of radicals formed in aromatic systems or other systems with multiple double bonds, limiting the utility of the system for development of explicit mechanisms for aromatics. Although progress was made in this project to adapt this system to be more useful in mechanism development for such compounds, it has not yet evolved to the point where it can used to derive complete or reliable mechanisms for actual implementation in airshed models. Further work in this area, and expanding its capabilities to other types of compounds, would clearly be useful, and ultimately aid mechanism development and reactivity estimates for a wider variety of VOCs than currently possible.

<u>Adaptation to SOA Predictions</u>. As discussed above, the initial version of SAPRC-07 documented in this report does not fully take advantage of the enhanced capabilities of this mechanism to represent formation of low volatility SOA precursors and how they depend on  $NO_x$  conditions. Work in this area is clearly the next step in developing improved models for secondary PM formation that can predict how PM formation varies with chemical conditions. Although the chemistry and physics of SOA formation is complex and much long-term research is needed, significant advances can be made in the short term to enhance SAPRC-07, and its associated mechanism generation system, to take better advantage of the capability of this mechanism for SOA predictions. This could include the following.

- Adding new lumped organic product model species to represent compounds of low volatility. This would include new model species for low volatility hydroperoxides (besides those formed from aromatics) and organic nitrates, as well as those formed in the oxidations in the presence of NO_x such as those represented in current PM models
- Implementing methods to estimate product volatility based on structure in the mechanism generation system, and using these to lump the products formed in the fully explicit generated mechanisms into the appropriate low volatility model species. In principle, this would result in generations of mechanisms for predicting SOA as well as O₃ reactivity.
- Evaluating the enhanced mechanisms' predictions of SOA using available environmental chamber data where PM measurement data are available. There is an increasing body of environmental chamber data suitable for this purpose, being generated at our laboratories and elsewhere, that can be used for this purpose.
- Conducting environmental chamber experiments with PM measurements suitable for testing predictions of the enhanced mechanism that cannot be evaluated with available data. A priority would be to evaluate the predictive capability of the mechanism generation system in this regard,

and to determine which parameterization and volatility lumping approaches are most consistent with the data for the widest variety of compounds.

The current mechanism does include a separate model species to represent the low volatility hydroperoxides formed from aromatics, primarily as a means to illustrate this capability, but its ability to predict SOA chamber experiments has not yet been evaluated. However, this version serves as a useful starting point in this regard, and will therefore allow a much more straightforward approach to develop models that more accurately predict how SOA formation varies with conditions of NO_x availability.

Once adapted and evaluated as indicated above, the enhanced PM mechanism would need to be implemented in actual airshed models and evaluated against ambient data. It could also serve as a basis for deriving SOA reactivity scales for VOCs, should that be of interest in regulatory applications (Seinfeld et al, 1999).

<u>Mechanism Performance Issues</u>. Although the updated mechanism simulates the available environmental chamber database reasonably well, the results of the mechanism evaluation carried out for this project indicated several potential problems that need to be investigated. The fact that the mechanism update caused slightly increased biases in simulations of experiments with various mixtures is an area of concern. The statistical significance of these small biases needs to be assessed, and an analysis of their potential sources needs to be carried out. The tendency of the mechanism to underpredict  $O_3$  at low ROG/NO_x ratios is clearly statistically significant, and has not been resolved with this update. The experiments with the individual compounds do not clearly point to any specific compound or group of compound whose mechanism is causing the problems, and suggest that this is due to some change in the base mechanism. A related issue is the fact that changes to the base mechanism have caused changes in model performance in simulations of experiments with compounds or mixtures whose mechanisms have not changed, with reduced biases for some glycols and isoparaffinic alkane mixtures, and slightly increased biases for some other compounds.

Assessing the mechanism performance issues with mixtures, and the effects of base mechanism changes on evaluation results for individual compounds, will probably require more in-depth analysis of mechanism behavior than previously has been carried out. Application of existing uncertainty and sensitivity analysis and process analysis methods may be useful in this regard, but probably new analysis methods will need to be developed. The objective would be to determine what uncertain portions of the base mechanisms may be introducing biases in the model evaluations, the extent to which these biases may be significant when the mechanism is used in ambient simulations or control strategy assessments, whether adjustments of these uncertain areas to reduce these biases may be justifiable, and if so what adjustments should be made. This is an area where original research is needed.

<u>Mechanism Evaluation Database</u>. Although the updated mechanism includes what we believe are improved estimates for a number of types of VOCs for which no data is available, in many cases the reliability of these estimates needs to be experimentally tested. This is particularly true for amines and those halogenated compounds for which no environmental chamber reactivity data are available. Environmental chamber reactivity studies of representatives of these and other previously unstudied chemical classes are needed to reduce uncertainties in their mechanisms and associated reactivity estimates. The reactivity tabulations include uncertainty codes indicating those compounds for which experimental data are most needed.

Although in general both SAPRC-99 and SAPRC-07 perform reasonably well in simulating results of experiments in the various UCR chambers and also the TVA chamber, the performance is not as satisfactory in simulating the results of some of the older UNC outdoor chamber experiments used in the SAPRC-90 and RADM2 evaluations (Carter and Lurmann, 1990, 1991). This is true in experiments with

propene, toluene, o-xylene, and a number of mixture runs. On the other hand, the SAPRC mechanisms perform reasonably well in simulating results of more recent UNC chamber experiments that were used in the evaluation of Carter and Atkinson (1996), suggesting that some of the differences may be reduced if more recent datasets were employed. The difference performance in the case of aromatics may be one source of difference between the SAPRC and Carbon Bond mechanisms, since the latter relied more heavily on the UNC chamber datasets during its development (Gery et al, 1988). This needs to be investigated. An improved evaluation of mechanism performance issues, discussed above, may be useful in this regard. In the meantime, we believe that characterization uncertainties and background problems for the indoor SAPRC and TVA chambers are significantly less than for the earlier UNC chamber experiments, and consequently the indoor chamber data are used as the primary means of mechanism evaluation.

For many types of compounds, the primary dataset for mechanism evaluation consists of incremental reactivity experiments, in which the effect of adding the compound to simplified representative ambient mixtures is assessed. This provides the only useful mechanism evaluation dataset for compounds that are not radical initiators¹, and more closely approximates the environments where the VOC reacts than other types of experiments. However, model sensitivity calculations indicate that results of the currently available types of incremental reactivity experiments are much less sensitive to effects of secondary reactions of reactive organic products than is calculated for the atmosphere. This means that this aspect of the mechanism is not being adequately evaluated with the available dataset. Calculations indicate that experiments with higher overall radical levels, such as experiments with longer reaction times, higher light intensities, or various radical sources, are needed to improve mechanism evaluations in this respect.

The current dataset of environmental chamber experiments is also not adequate for systematically evaluating model predictions of temperature effects on secondary pollutant formation. The UCR-EPA chamber is suitable for carrying out such experiments, and in fact the plan for this project included conducting a limited number of experiments with temperature varied. However, because of problems with the light source, only a limited number of such experiments could be successfully carried out, and the conditions are not yet adequately characterized for mechanism evaluation. Additional work in this area is still needed.

<u>Mechanism Adaptation</u>. Because the mechanism development and evaluation was not completed until well after the project was scheduled for completion, there was insufficient time and resources remaining to implement this mechanism in any comprehensive airshed model. This work remains to be done, and as indicated above we will assist the model implementers in this regard as needed. This report, and the files and additional documentation that are being made available at the SAPRC mechanism web site at http://www.cert.ucr.edu/~carter/SAPRC should provide the information needed.

In addition, there was also insufficient time and resources in this project to prepare a condensed version of the updated mechanism as discussed in the proposal for this project (Carter, 2003b). Although computer capabilities are continuing to increase, for some modeling applications a more condensed, and computationally efficient, mechanism may give adequate predictions, and it may be more important to apply more of the available computer resources to other modules in the model, or to enhance spatial resolution. Therefore, a more condensed version of this updated and evaluated mechanism is still needed, and this work needs to be carried out. The proposal for this project (Carter, 2003b) describes the approach and tasks that would be involved.

¹ Chamber experiments with compounds without significant internal radical sources are dominated by uncertain and variable chamber effects unless other reactants are present to provide the radical initiation.

In order to derive a condensed mechanism for representing complex mixtures in airshed model applications, it is necessary to use a standard "base reactive organic gas (ROG)" mixture to represent the mixture of anthropogenic VOCs emitted into ambient atmospheres to derive the parameters for the mechanism's lumped model species. Ideally this mixture should be derived for each scenario being modeled, and procedures and data files exist for doing this for the SAPRC-99 mechanism (Carter, 2000b, Adleman et al, 2005; Carter, 2007), which will be adapted to the updated mechanism in the near future (Carter, 2007). However, in practice modelers have preferred to continue to use the "fixed parameter" version of the mechanism, where the parameters for the lumped model species are derived using a standard mixture used for this purpose, and incorporated in the mechanism without change. Such a fixed parameter mechanism was developed as part of this work.

The updated fixed parameter mechanism developed in this work employed the same standard base ROG mixture as used for the fixed-parameter version of SAPRC-99 (Carter, 2000b), which is the base ROG mixture used in the original reactivity calculations of Carter (1994a). This mixture was derived by Jeffries (1989) from analysis of air quality data of Lonneman (1986), with minor modifications as discussed by Carter (1994a,b). Since advances have been made in analytical methods and emissions compositions have probably changed since the mid-80's, this mixture is out of date and needs to be updated. However, attempts to obtain a documented updated base ROG mixture from the CARB or EPA have been unsuccessful. Once such a mixture becomes available, the fixed parameter version of the mechanism should be updated accordingly.

<u>Reactivity Scales Update</u>. The updated reactivity scales developed in this work can be considered to represent the state of the science in atmospheric chemistry, though as indicated above there are uncertainties and areas where further research is needed. However, updating the scenarios and reactivity calculation methodology was beyond the scope of this project, so the same scenarios and methodologies were used as employed by Carter (1994a). Evaluations carried out by the Reactivity Research Working Group (RRWG) indicate that this methodology could be improved in a number of respects (NARSTO, 2007), particularly the scenarios and modeling methods. At a minimum the scenarios should be updated to represent the range of conditions currently occurring in urban areas, and the derivation of the scenarios should be better documented. The mechanism developed in this work can then be used for calculating reactivity scales with scenarios and methodology updated as well as the mechanism.

<u>Research Priorities.</u> The priorities for the recommended research discussed above depends on the time frame and the priorities of the funding agencies. In terms of use of the mechanism for modeling, the highest near-term priorities are adaptation of the mechanism for airshed models, implementing the emissions assignments, and developing and adapting the condensed version of the mechanism. This work is presently unfunded, but is needed before this mechanism can be widely used. In terms of the reactivity scales, the highest near-term priority is probably deriving mechanisms and reactivity estimates for amines, since available data indicated that previously estimated mechanisms and reactivity values for these compounds are invalid and had to be deleted. This work is underway, and should be completed sometime in September, 2007. Improved reactivity estimates for other classes of compounds may become priorities in the near future, but as far as we are aware the amines is the greatest near-term concern for the CARB.

In the medium term the highest priority is probably reducing the uncertainty in the gas-phase predictions of the mechanism in general. Even for applications where PM modeling is a priority, one needs a mechanism that can appropriately simulate gas-phase processes before it can be expected to appropriately simulate formation of secondary PM. In this regard, we recommend that priority be given for research aimed as assessing the existing discrepancies between model predictions and chamber data, discussed above under the heading "Mechanism Performance Issues," and uncertainty and process analyses aimed at relating these performance issues and associated uncertainties to ambient predictions of

interest. This would aid in the development of effective research agendas for improving mechanism performance in priority areas, and obtaining the data (either environmental chamber or basic laboratory measurements) most needed to serve this objective.

Regardless of the results of the process or performance analysis, it is clear that the mechanisms for aromatics remain an important uncertainty. However, breakthroughs in fundamental studies, perhaps using improved analytical methods that actually give reliable quantitative product yields, or development of improved theoretical methods that actually have predictive capabilities, are probably needed before additional mechanism update work and chamber studies may be useful. Medium and longer term research priorities should include support for exploratory methods that might achieve the needed breakthroughs, even if there is some risk of failure.

The priority for adaptation of the mechanism for PM modeling depends on the priority to the funding agency for predictive modeling of secondary PM and SOA. The CARB should use an integrated approach for developing improved mechanisms for gas-phase and PM formation processes, and building on the mechanism development effort they supported for ozone modeling, as discussed above under the heading "Adaptation to SOA Predictions" would be consistent with this approach. If the CARB decides instead to use another mechanism as the basis for PM and SOA predictions, then the priority becomes assuring that that mechanism performs sufficiently well in simulating gas-phase processes to reliably predict rates of formation of low-volatility PM precursors from gas-phase processes. At a minimum, that mechanism should also be suitable for ozone modeling.

The work needed to improve the scenarios and methodology for reactivity assessment should be given sufficient priority so that it is complete by the time the next reactivity scale update is due. Otherwise, we will continue to use the poorly-documented EKMA scenarios that are already way out-of-date, and this may eventually impact the credibility of the reactivity scales as a whole. Ideally this should be funded on a national level.

### REFERENCES

- Adelman, Z. J. Vukovich, and W. P. L. Carter (2005): "Integration of the SAPRC Chemical Mechanism in the SMOKE Emissions Processor for the CMAQ/Models-3 Airshed Model," Final report to American Chemistry Council Agreement No. 1846. Available at http://www.cert.ucr.edu/~carter /absts.htm#smokespr
- Alvarez, R. A. and B. Moore (1994): "Quantum Yield for Production of CH₃NC in the Photolysis of CH₃NCS," Science, 263, 205-207.
- Albaladejo, J., A. Notario, C. A. Cuevas, B. Ballesteros, and E. Martínez (2003): "A Pulsed Laser Photolysis-Resonance Fluorescence Kinetic Study of the Atmospheric Cl Atom-Initiated Oxidation of Propene and a Series of 3-Halopropenes at Room Temperature," J. Atm. Chem, 45, 35-50.
- Aschmann, S. M. and R. Atkinson (1998): "Kinetics of the Gas-Phase Reactions of the OH Radical with Selected Glycol Ethers, Glycols, and Alcohols," Int. J. Chem. Kinet, 30, 533-540.
- Atkinson, R. (1989): "Kinetics and Mechanisms of the Gas-Phase Reactions of the Hydroxyl Radical with Organic Compounds," J. Phys. Chem. Ref. Data, Monograph no 1.
- Atkinson, R. (1991): "Kinetics and Mechanisms of the Gas-Phase Reactions of the NO₃ Radical with Organic Compounds," J. Phys. Chem. Ref. Data, <u>20</u>, 459-507.
- Atkinson, R. (1994): "Gas-Phase Tropospheric Chemistry of Organic Compounds," J. Phys. Chem. Ref. Data, Monograph No. 2.
- Atkinson, R. (1997): "Gas Phase Tropospheric Chemistry of Volatile Organic Compounds: 1. Alkanes and Alkenes," J. Phys. Chem. Ref. Data, 26, 215-290.
- Atkinson, R., S. M. Aschmann and J. N. Pitts, Jr. (1983): "Kinetics of the Gas-Phase Reactions of OH Radicals with a Series of α,β-Unsaturated Carbonyls at 299±2 K," Int. J. Chem. Kinet. 15, 75.
- Atkinson, R. and W. P. L. Carter (1984): "Kinetics and Mechanisms of the Gas-Phase Reactions of Ozone with Organic Compounds under Atmospheric Conditions," Chem. Rev. 84, 437-470.
- Atkinson, R. and S. M. Aschmann (1984): "Rate constants for the reactions of O₃ and OH radicals with a series of alkynes," Int. J. Chem. Kinet. 16, 259-268.
- Atkinson, R., S. M. Aschmann, A. M. Winer and J. N. Pitts, Jr. (1985): "Atmospheric Gas Phase Loss Processes for Chlorobenzene, Benzotrifluoride, and 4-Chlorobenzotrifluoride, and Generalization of Predictive Techniques for Atmospheric Lifetimes of Aromatic Compounds," Arch Environ. Contamin. Toxicol. 14, 417.
- Atkinson, R. and S. M. Aschmann (1987): "Kinetics of the Gas-Phase Reactions of Cl Atoms with Chloroethenes at 298 ± 2 K and Atmospheric Pressure," Int. J. Chem. Kinet. 19, 1097-1105.

- Atkinson, R., S. M. Aschmann, and M. A. Goodman (1987): "Kinetics of the Gas-Phase Reactions of NO₃ Radicals with a Series of Alkynes, Haloalkenes, and α,β-Unsaturated Aldehydes," Int. J. Chem. Kinet. 19, 299-307.
- Atkinson, R, S. M. Aschmann, E. C. Tuazon, J. Arey and B. Zielinska (1989): Int. J. Chem. Kinet. 21, 593.
- Atkinson, R., S. M. Aschmann, and J. Arey (1991): "Formation of ring-retaining products from the OH radical-initiated reactions of o-, m-, and p-xylene," Int. J. Chem. Kinet., 23, 77-97.
- Atkinson, R. and S. M. Aschmann (1994): "Products of the gas-phase reactions of aromatic hydrocarbons: effect of NO₂ concentration," Int. J. Chem. Kinet., 26, 929-944.
- Atkinson, R., and W. P. L. Carter (1995): "Measurement of OH Radical Reaction Rate Constants for Purasolv ELS and Purasolv ML and Calculation of Ozone Formation Potentials," Final Report to Purac America, Inc., June.
- Atkinson, R. and J. Arey (2003): "Atmospheric Degradation of Volatile Organic Compounds," Chem. Rev. 103, 4605-4638
- Bailey, E. M., C. H. Copeland and R. Simonaitis (1996): "Smog Chamber Studies at Low VOC and NO_x Concentrations," Report on Interagency Agreement DW64936024 to EPA/NREL, Research Triangle Park, NC.
- Bandow, H. N. and N. Washida (1985a): "Ring-cleavage reactions of aromatic hydrocarbons studied by FT-IR spectroscopy. II. Photooxidation of o-, m- and p-xylenes in the NO_x -air system," Bull. Chem. Soc. Jpn., 58, 2541-2548.
- Bandow, H. N. and N. Washida (1985b): "Ring-cleavage reactions of aromatic hydrocarbons studied by FT-IR spectroscopy. III. Photooxidation of 1,2,3-, 1,2,4-, and 1,3,5-trimethylbenzenes in the NO_x -air system," Bull. Chem. Soc. Jpn., 58, 2549-2555.
- Bandow, H., N. Washida, and H. Akimoto (1985): "Ring-cleavage reactions of aromatic hydrocarbons studied by FT-IR spectroscopy. I. Photooxidation of toluene and benzene in the NO_x -air system," Bull. Chem. Soc. Jpn., 58, 2531-2540.
- Barnes, I. (2006): "Mechanisms of the Photoxidation of Aromatic Hydrocarbons: Chemistry of Ring-Retaining Products," Presented at the International Conference on Atmospheric Chemical Mechanisms, Davis CA, December 6-8. See http://www.cert.ucr.edu/~carter/ Mechanism_Conference.
- Barnes, I., V. Bastian, K. H. Becker, and D. Martin (1989), "Fourier Transform IR Studies of the Reaction of Dimethyl Sulfoxide with OH, NO₃, and Cl Radicals," in "Biogenic Sulfur in the Environment," E. S. Saltzman and W. J. Cooper, Editors, ACS Symposium Series 393, American Chemical Society, Washington, DC.
- Baugues, K. (1990): "Preliminary Planning Information for Updating the Ozone Regulatory Impact Analysis Version of EKMA," Draft Document, Source Receptor Analysis Branch, Technical Support Division, U. S. Environmental Protection Agency, Research Triangle Park, NC, January.

- Becker, K. H., V. Bastian, and Th. Klein (1988): "The Reactions of OH Radicals with Toluene Diisocyanate, Toluenediamine and Methylenedianiline Under Simulated Atmospheric Conditions," J. Photochem. Photobiol A., 45 195-205.
- Becker, K. H., et. al., (1997): "OH initiated oxidation of VOC under variable NO_x conditions," in "Chemical Processes in Atmospheric Oxidation," edited by G. Le Bras, pp. 79-90, Springer-Verlag, Berlin, Germany.
- Becker, K. H., and F. Graedler (1999): "Photochemie ausgewahlter Dicarbonylverbindungen unter atmospharischen Bedingungen, Bericht Nr. 49, Physikalische Chemie (Fachbereich 9), Bergische Universitat, GH-Wuppertal, December.
- Berndt, T. and O. Böge (2003): "Gas-phase reaction of OH radicals with phenol," Phys. Chem. Chem. Phys. 5, 342-350.
- Berndt, T. and O. Böge (2006): "Formation of phenol and carbonyls from the atmospheric reaction of OH radicals with benzene," Phys. Chem. Chem. Phys 8, 1205-1214.
- Bennett, P. J. and J. A. Kerr (1989): "Kinetics of the Reactions of Hydroxyl Radicals with Aliphatic Esters Studied Under Simulated Atmospheric Conditions," J. Atmos. Chem. 8, 87.
- Bethel, H. L., R. Atkinson, and J. Arey (2001): "Kinetics and Products of the Reactions of Selected Diols with the OH Radical," Int. J. Chem. Kinet. 33, 310-316.
- Bierbach A., Barnes I., and Becker K.H. (1992): Atmos. Environ. 26A, 813.
- Bierbach A., Barnes I., Becker K.H. and Wiesen E. (1994) Atmospheric chemistry of unsaturated carbonyls: Butenedial, 4-oxo-2-pentenal, 3-hexene-2,5-dione, maleic anhydride, 3H-furan-2-one, and 5-methyl-3H-furan-2-one. Environ. Sci. Technol., 28, 715-729.
- Blitz, M. A., D. E. Heard, M. J. Pilling, S. R. Arnold and M. P. Chipperfield (2004): "Pressure and temperature-dependent quantum yields for the photodissociation of acetone between 279 and 327.5 nm," Geophys. Res. Lett., 31, L06111.
- Bloss, C., V. Wagner, A. Bonzanini, M. E. Jenkin, K. Wirtz, M. Martin-Reviejo, and M. J. Pilling (2005): "Evaluation of detailed aromatic mechanisms (MCMv3 and MCMv3.1) against environmental chamber data, Atmos Chem Phys, 5, 623-639.
- Brauers, T., B. Bohn, F.-J. Johnen, F. Rohrer, S. Rodriguez Bares, R. Tillmann, and A. Wahner (2003):
  "The Atmosphere Simulation Chamber SAPHIR: a Tool for the Investigation of Photochemistry,"
  Presented at the EGS AGU EUG Joint Assembly, Nice, France, April 11, 2003. See also http://www.fz-juelich.de/icg/icg-ii/saphir/home.
- Bridier, I., F. Caralp, H. Loirat, R. Leschux, B. Veyret, K. H. Becker, A. Reimer, and F. Zabel (1991): "Kinetic and Theoretical Studies of the Reactions CH₃C(O)O₂ + NO₂ + M = CH₃C(O)O₂NO₂ + M between 248 and 393 K and between 30 and 760 Torr," J. Phys. Chem., 95, 3594-3600
- Calvert, J. G., R. Atkinson, J. A. Kerr, S. Madronich, G. K. Moortgat, T. J. Wallington and G. Yarwood (2000): "The Mechanisms of Atmospheric Oxidation of Alkenes," Oxford University Press, New York.

Calvert, J. G., and J. N. Pitts, Jr. (1966): "Photochemistry," John Wiley and Sons, New York.

- Calvert, J. G., R. Atkinson, K. H. Becker, R. M. Kamens, J. H. Seinfeld, T. J. Wallington and G. Yarwood (2002): "The Mechanisms of Atmospheric Oxidation of Aromatic Hydrocarbons," Oxford University Press, New York.
- CARB (1993): "Proposed Regulations for Low-Emission Vehicles and Clean Fuels -- Staff Report and Technical Support Document," California Air Resources Board, Sacramento, CA, August 13, 1990. See also Appendix VIII of "California Exhaust Emission Standards and Test Procedures for 1988 and Subsequent Model Passenger Cars, Light Duty Trucks and Medium Duty Vehicles," as last amended September 22, 1993. Incorporated by reference in Section 1960.
- CARB (2000): "Initial Statement of Reasons for the Proposed Amendments to the Regulation for Reducing Volatile Organic Compound Emissions from Aerosol Coating Products and Proposed Tables of Maximum Incremental Reactivity (MIR) Values, and Proposed Amendments to Method 310, 'Determination of Volatile Organic Compounds in Consumer Products'," California Air Resources Board, Sacramento, CA, May 5.
- CARB (2006): "Air Resources Board Reactivity Programs." Web page at http://www.arb.ca.gov/ research/reactivity/reactivity.htm. Last updated April, 2006
- CARB (2007): "Architectural Coatings Program Reactivity." Web page at http://www.arb.ca.gov/ coatings/arch/reactivity/reactivity.htm. Last updated January, 2007.
- Carl, S. A. and J. N. Crowley (1998): "Sequential two (blue) photon absorption by NO₂ in the presence of H₂ as a source of OH in pulsed photolysis kinetic studies: rate constants for reactions of OH with CH₃NH₂, (CH₃)₂NH, (CH₃)₃N, and C₂H₅NH₂ at 295 K," J. Phys. Chem. A, 102, 8131-8141.
- Carter, W. P. L. (1990): "A Detailed Mechanism for the Gas-Phase Atmospheric Reactions of Organic Compounds," Atmos. Environ., <u>24A</u>, 481-518.
- Carter, W. P. L. (1994a): "Development of Ozone Reactivity Scales for Volatile Organic Compounds," J. Air & Waste Manage. Assoc., 44, 881-899.
- Carter, W. P. L. (1994b): "Calculation of Reactivity Scales Using an Updated Carbon Bond IV Mechanism," Report Prepared for Systems Applications International Under Funding from the Auto/Oil Air Quality Improvement Research Program, April 12.
- Carter, W. P. L. (1996): "Condensed Atmospheric Photooxidation Mechanisms for Isoprene," Atmos. Environ., 30, 4275-4290.
- Carter, W. P. L. (2000a): "Documentation of the SAPRC-99 Chemical Mechanism for VOC Reactivity Assessment," Report to the California Air Resources Board, Contracts 92-329 and 95-308, May 8. Available at http://cert.ucr.edu/~carter/absts.htm#saprc99 and http://www.cert.ucr.edu/~carter/ reactdat.htm.
- Carter, W. P. L. (2000b): "Implementation of the SAPRC-99 Chemical Mechanism into the Models-3 Framework," Report to the United States Environmental Protection Agency, January 29. Available at http://www.cert.ucr.edu/~carter/absts.htm#s99mod3.

- Carter, W. P. L. (2003a): "The SAPRC-99 Chemical Mechanism and Updated VOC Reactivity Scales, Updated and Corrected Data as of February 5, 2003," Available at http://www.cert.ucr.edu /~carter/reactdat.htm.
- Carter, W. P. L. (2003b): "Updated Chemical Mechanism for Airshed Model Applications," Research Proposal to the California Air Resources Board, October.
- Carter, W. P. L. (2004): Evaluation of a Gas-Phase Atmospheric Reaction Mechanism for Low NO_x Conditions," Final Report to California Air Resources Board Contract No. 01-305, May 5. Available at http://www.cert.ucr.edu/~carter/absts.htm#lnoxrpt.
- Carter, W. P. L. (2007): "Current Project Information Page: Development of an Improved Chemical Speciation Database for Processing Emissions of Volatile Organic Compounds for Air Quality Models," Web page available at http://www.cert.ucr.edu/~carter/emitdb/, updated August 31.
- Carter, W. P. L., R. Atkinson, A. M. Winer, and J. N. Pitts, Jr. (1982): "Experimental Investigation of Chamber-Dependent Radical Sources," Int. J. Chem. Kinet., 14, 1071.
- Carter, W. P. L., Dodd, M. C., Long, W. D. and Atkinson, R. (1984): Outdoor Chamber Study to Test Multi-Day Effects. Volume I: Results and Discussion. Final report, EPA-600/3-84-115.
- Carter, W. P. L. and R. Atkinson (1987): "An Experimental Study of Incremental Hydrocarbon Reactivity," Environ. Sci. Technol., 21, 670-679
- Carter, W. P. L., and F. W. Lurmann (1990): "Evaluation of the RADM Gas-Phase Chemical Mechanism," Final Report, EPA-600/3-90-001.
- Carter, W. P. L. and F. W. Lurmann (1991): "Evaluation of a Detailed Gas-Phase Atmospheric Reaction Mechanism using Environmental Chamber Data," Atm. Environ. 25A, 2771-2806.
- Carter, W. P. L., J. A. Pierce, and I. L. Malkina (1992): "Investigation of the Ozone Formation Potential of Selected Volatile Silicone Compounds," Final report to Dow-Corning Corporation, November.
- Carter, W. P. L., J. A. Pierce, I. L. Malkina, D. Luo and W. D. Long (1993): "Environmental Chamber Studies of Maximum Incremental Reactivities of Volatile Organic Compounds," Report to Coordinating Research Council, Project No. ME-9, California Air Resources Board Contract No. A032-0692; South Coast Air Quality Management District Contract No. C91323, United States Environmental Protection Agency Cooperative Agreement No. CR-814396-01-0, University Corporation for Atmospheric Research Contract No. 59166, and Dow Corning Corporation. April 1. Available at http://www.cert.ucr.edu/~carter/absts.htm#rct1rept
- Carter, W. P. L., D. Luo, I. L. Malkina, and D. Fitz (1995a): "The University of California, Riverside Environmental Chamber Data Base for Evaluating Oxidant Mechanism. Indoor Chamber Experiments through 1993," Report submitted to the U. S. Environmental Protection Agency, EPA/AREAL, Research Triangle Park, NC, March 20.
- Carter, W. P. L., D. Luo, I. L. Malkina, and J. A. Pierce (1995b): "Environmental Chamber Studies of Atmospheric Reactivities of Volatile Organic Compounds. Effects of Varying Chamber and Light Source," Final report to National Renewable Energy Laboratory, Contract XZ-2-12075, Coordinating Research Council, Inc., Project M-9, California Air Resources Board, Contract A032-0692, and South Coast Air Quality Management District, Contract C91323, March 26.

- Carter, W. P. L., D. Luo, I. L. Malkina, and J. A. Pierce (1995c): "Environmental Chamber Studies of Atmospheric Reactivities of Volatile Organic Compounds. Effects of Varying ROG Surrogate and NO_x," Final report to Coordinating Research Council, Inc., Project ME-9, California Air Resources Board, Contract A032-0692, and South Coast Air Quality Management District, Contract C91323. March 24.
- Carter, W. P. L. and R. Atkinson (1987): "An Experimental Study of Incremental Hydrocarbon Reactivity," Environ. Sci. Technol., 21, 670-679
- Carter, W. P. L. and R. Atkinson (1996): "Development and Evaluation of a Detailed Mechanism for the Atmospheric Reactions of Isoprene and NO_x," Int. J. Chem. Kinet., 28, 497-530.
- Carter, W. P. L., D. Luo, and I. L. Malkina (1996a): "Investigation of the Atmospheric Ozone Formation Potential of Trichloroethylene," Report to the Halogenated Solvents Industry Alliance, August. Available at http://www.cert.ucr.edu/~carter/absts.htm#tcerpt.
- Carter, W. P. L., D. Luo, and I. L. Malkina (1996b): "Investigation of the Atmospheric Ozone Formation Potential of t-Butyl Alcohol, N-Methyl Pyrrolidinone and Propylene Carbonate," Report to ARCO Chemical Corporation, July 8.
- Carter, W. P. L., D. Luo, and I. L. Malkina (1997a): "Environmental Chamber Studies for Development of an Updated Photochemical Mechanism for VOC Reactivity Assessment," final report to California Air Resources Board Contract 92-345, Coordinating Research Council Project M-9, and National Renewable Energy Laboratory Contract ZF-2-12252-07. November 26. Available at
- Carter, W. P. L., D. Luo and I. L. Malkina (1997b): "Investigation of that Atmospheric Reactions of Chloropicrin," Atmos. Environ. 31, 1425-1439; See also Report to the Chloropicrin Manufacturers Task Group, May 19. Report available at http://www.cert.ucr.edu/~carter/ absts.htm#clpicrin.
- Carter, W. P. L., D. Luo, and I. L. Malkina (1997c): "Investigation of the Atmospheric Ozone Formation Potential of Acetylene," Report to Carbide Graphite Corp., April 1. Available at http://www.cert.ucr.edu/~carter/absts.htm#acetylr
- Carter, W. P. L., D. Luo, I. L. Malkina, S. M. Aschmann and R. Atkinson (1997c): "Investigation of the Atmospheric Ozone Formation Potentials of Selected Dibasic Esters," Report to the Dibasic Esters Group, SOCMA, August 29.
- Carter, W. P. L., D. Luo, and I. L. Malkina (1997d): "Investigation of the Atmospheric Ozone Formation Potential of Toluene Diisocyanate," Report to Society of the Plastics Industry, December.
- Carter, W. P. L., D. Luo, and I. L. Malkina (1997e): "Investigation of the Atmospheric Ozone Formation Potentials of Selected Mineral Spirits Mixtures," Report to Safety-Kleen Corporation, July 25. Available at http://www.cert.ucr.edu/~carter/absts.htm#msrept.
- Carter, W. P. L., D. Luo, and I. L. Malkina (1999a): "Investigation of the Atmospheric Ozone Formation Potential of Para Toluene Isocyanate and Methylene Diphenylene Diisocyanate," Report to the Chemical Manufacturers Association Diisocyanates Panel, March. 8. Available at http://www.cert.ucr.edu/~carter/absts.htm#mdirpt

- Carter, W. P. L., D. Luo, and I. L. Malkina (1999b): 'Investigation of the Atmospheric Impacts and Ozone Formation Potential of Styrene," Report to the Styrene Information and Research Center. March 10. Available at http://www.cert.ucr.edu/~carter/absts.htm#styrept.
- Carter, W. P. L., D. Luo, and I. L. Malkina (2000a): "Investigation of the Atmospheric Ozone Formation Potentials of Selected Branched Alkanes and Mineral Spirits Samples," Report to Safety-Kleen Corporation, July 11. Available at http://www.cert.ucr.edu/~carter/absts.htm#msrpt2.
- Carter. W. P. L., D. Luo and I. L. Malkina (2000b): "Investigation of Atmospheric Reactivities of Selected Consumer Product VOCs," Report to California Air Resources Board, May 30. Available at http://www.cert.ucr.edu/~carter/absts.htm#cpreport.
- Carter, W. P. L., D. Luo, and I. L. Malkina (2000c): "Investigation of the Atmospheric Ozone Formation Potentials of Selected Carbonates," Report to ExxonMobil Chemical Company, November 17. Available at http://www.cert.ucr.edu/~carter/absts.htm#carbonat.
- Carter, W. P. L., D. Luo, and I. L. Malkina (2000d): "Investigation of the Atmospheric Ozone Formation Potential of Dimethyl Sulfoxide," Report to Gaylord Chemical Corporation, August 21. Available at http://www.cert.ucr.edu/~carter/absts.htm#dmsorpt.
- Carter, W. P. L., D. Luo, and I. L. Malkina (2000e): "Investigation of the Ozone Formation Potentials of Exxsol® D95, Isopar-M®, and the Exxate® Fluids," Report to ExxonMobil Chemical Company, October 31. Available at http://www.cert.ucr.edu/~carter/absts.htm#exxprods.
- Carter, W. P. L. and I. L. Malkina (2002): "Development and Application of Improved Methods for Measurement of Ozone Formation Potentials of Volatile Organic Compounds," Final report to California Air Resources Board Contract 97-314, May 22. Available at http://www.cert.ucr.edu/~carter/absts.htm#rmethrpt.
- Carter, W. P. L. and I. L. Malkina (2005): "Evaluation of Atmospheric Impacts of Selected Coatings VOC Emissions," Final report to the California Air Resources Board Contract No. 00-333, March 21. Available at http://www.cert.ucr.edu/~carter/absts.htm#coatrpt.
- Carter, W. P. L., I. L. Malkina, D. R. Cocker III, and C. Song (2005a): "Environmental Chamber Studies of VOC Species in Architectural Coatings and Mobile Source Emissions," Final Report to the South Coast Air Quality Management District Contract No. 03468, July 5. Available at http://www.cert.ucr.edu/~carter/absts.htm#scaqcham.
- Carter, W. P. L., D. R. Cocker III, D. R. Fitz, I. L. Malkina, K. Bumiller, C. G. Sauer, J. T. Pisano, C. Bufalino, and C. Song (2005b): "A New Environmental Chamber for Evaluation of Gas-Phase Chemical Mechanisms and Secondary Aerosol Formation", Atmos. Environ. 39 7768-7788.
- Carter, W. P. L. and I. L. Malkina (2007a): "Investigation of the Atmospheric Impacts of Selected Pesticides," Final Report to the California Air Resources Board Contract 04-334, January 10. Available at http://www.cert.ucr.edu/~carter/absts.htm#pestrep.
- Carter, W. P. L. and B. Warren (2007). "Reactivity Estimates for Selected Consumer Product Compounds," Report to the California Air Resources Board Contract 06-408, Report in preparation, August.

- Chen, Y. and L. Zhu (2001). "The Wavelength Dependence of the Photodissociation of Propionaldehyde in the 280-330 nm Region," J.Phys.Chem.A 105, 9689-9696.
- Coquet, S. and P. A. Ariya (2000): "Kinetics of the Gas-Phase Reactions of Cl Atom with Selected C2– C5 Unsaturated Hydrocarbons at 283 <T< 323 K," Int. J. Chem. Kinet. 32, 478-484.
- Cuevas, C. A., A. Notariob, E. Martineza, and J. Albaladejo (2006): "Temperature-dependence study of the gas-phase reactions of atmospheric Cl atoms with a series of aliphatic aldehydes," Atmos. Env. 40, 3845–3854.
- Dagaut, P., R. Liu, T. J. Wallington, and M. J. Kurylo (1989): "Kinetic Measurements of the Gas-Phase Reactions of OH Radicals with Hydroxy Ethers, Hydroxy Ketones, and Keto Ethers," J. Phys. Chem, 93, 7838-7840.
- Docherty, K. S., W. Wu, Y. B. Lim, and P. J. Ziemann (2005): "Contributions of Organic Peroxides to Secondary Aerosol Formed from Reactions of Monoterpenes with O3," Environmental Science and Technology, 39(11), 4049-4059.
- Donaghy, T., I. Shanahan, M. Hande and S. Fitzpatrick (1993): Int. J. Chem. Kinet. 25, 273.
- EPA (1984): "Guideline for Using the Carbon Bond Mechanism in City-Specific EKMA," EPA-450/4-84-005, February.
- Falbe-Hansen, H., S. Sørensen, N. R. Jensen, T. Pedersen, and J. Hjorth (2000): "Atmospheric Gas-Phase Reactions of Dimethylsulfoxide and dimethylsulfone with OH and NO₃ radicals, Cl atoms and ozone," Atmos. Environ. 35, 1543-1551.
- Fan, J. and R. Zhang (2004): "Atmospheric Oxidation Mechanism of Isoprene," Environ. Chem.. 2004, 1, 140-149.
- Fantechi, G, N. R. Jensen, J. Hjorth- and J. Peeters (1998): "Mechanistic Studies of the Atmospheric Oxidation Of Methyl Butenol by OH Radicals, Ozone And NO3 Radicals," Atmos. Environ. 32, 3547-3556.
- Gardler, E. P., P. D. Sperry, and J. G. Calvert, JPC 91, 1922 (1987) ((acrolein abs cross sections))
- Gery, M. W., G. Z. Whitten, and J. P. Killus (1988): "Development and Testing of the CBM-IV for Urban and Regional Modeling," EPA-600/ 3-88-012, January.
- Golden, D. M., J. R. Barker and L. L. Lohr (2003): "Master Equation Models for the Pressure- and Temperature-Dependent Reactions OH + NO₂ → HONO₂ and OH + NO₂ → HOONO," J. Phys. Chem. A, 107, 11057-11071.
- Grosjean, E and D. Grosjean (1994): "Rate constants for the gas-phase reactions of Ozone with unsaturated Aliphatic Alcohols," Int. J. Chem. Kinet. 26, 1185-1191.
- Harris, G. W., T. E. Kleindienst, and J. N. Pitts, Jr. (1981): "Rate constants for the reaction of OH radicals with CH3CN, C2H5CN and CH2=CH-CN in the temperature range 298-425K," Chem. Phys. Lett, 80, 479-483.

- Hartmann, D., A. Gedra, D. Rhasa, and R. Zellner (1986): Proceedings, 4th European Symposium on the Physico-Chemical Behavior of Atmospheric Pollutants, 1986; D. Riedel Publishing Co., Dordrecht, Holland, 1987, p. 225.
- Hashimoto, S, H. Bandow, and X.-Y. Tang (1984): "Products and Mechanism for the OH Radical Initiated Oxidation of Acrylonitrile, Methacrylonitrile, and Allylcyanide in the Presence of NO," Int J. Chem. Kinet 16, 1385-1399.
- Heicklen, J., J. Desai, A. Bahta, C. Harper, and R. Simonaitis (1986), J. Photochem. 34, 117
- Hurley, M. D., O. Sokolov, T. J. Wallington, H. Takekawa, M. Karasawa, B. Klotz, I. Barnes, and K. H. Becker (2001): "Organic aerosol formation during the atmospheric degradation of toluene," Environ Sci Technol, 35(7), 1358-1366.
- Hufford, D. L., D. S. Tarbell, and T. R. Koszalka (1952): "Maleic and fumaric dialdehydes,  $\Delta^4$ -tetrahydrophthaldehyde and related compounds," J. Am. Chem. Soc. 74, 3014-3018.
- IUPAC (1997): "Evaluated Kinetic, Photochemical and Heterogeneous Data for Atmospheric Chemistry: Supplement V and VI, IUPAC Subcommittee on Gas Kinetic Data Evaluation for Atmospheric Chemistry," Phys. Chem. Ref. Data, 26-, 521-1011 (Supplement V) and 1329-1499 (Supplement VI).
- IUPAC (2006): "Evaluated Kinetic and Photochemical Data". IUPAC Subcommittee on Gas Kinetic Data Evaluation for Atmospheric Chemistry. Web Version. Available at http://www.iupackinetic.ch.cam.ac.uk. Latest data sheets dated June, 2006.
- Jeffries, H. E., R. M. Kamens, K. G. Sexton, and A. A. Gerhardt (1982): "Outdoor Smog Chamber Experiments to Test Photochemical Models", EPA-600/3-82-016a, April.
- Jeffries, H. E., Sexton, K. G., Kamens, R. M. and Holleman, M. S. (1985a): "Outdoor Smog Chamber Experiments to Test Photochemical Models: Phase II," Final Report, EPA-600/3-85-029.
- Jeffries, H. E., Sexton, K. G., Morris, T. P., Jackson, H., Goodman, R. G., Kamens, R. M. and Holleman, M. S. (1985b): "Outdoor Smog Chamber Experiments Using Automobile Exhaust," Final Report, EPA-600/3-85-032.
- Jeffries, H. E., K. G. Sexton, J. R. Arnold, and T. L. Kale (1989): "Validation Testing of New Mechanisms with Outdoor Chamber Data. Volume 2: Analysis of VOC Data for the CB4 and CAL Photochemical Mechanisms," Final Report, EPA-600/3-89-010b.
- Jenkin, M. E., S. M. Saunders, and M. J. Pilling (1997): "The tropospheric degradation of volatile organic compounds: A protocol for mechanism development," Atmos Environ, 31(1), 81-104.
- Jenkin, M. E., S. M. Saunders, V. Wagner, and M. J. Pilling (2003): "Protocol for the development of the Master Chemical Mechanism, MCM v3 (Part B): tropospheric degradation of aromatic volatile organic compounds," Atmos Chem Phys, 3, 181-193.
- Kirchner, F., F. Zabel and K. H. Becker (1992): "Kinetic Behavior of Benzoylperoxy Radicals in the Presence of NO and NO2," Chem. Phys. Lett. 191, 169-174.

- Klotz, B. G., A. Bierbach, I. Barnes, and K. H. Becker (1995): "Kinetic and Mechanistic Study of the Atmospheric Chemistry of Muconaldehydes," Environ. Sci. Technol. 29, 2322-2332.
- Klotz, B. G., I. Barnes and K. H. Becker (1999): "Kinetic study of the gas-phase photolysis and OH radical reactions of E,Z- and E,E-2,4-hexadienedial," Int. H. Chem. Kinet., 31, 689-697.
- Klotz, B., F. Graedler, S. Sørensen, I. Barnes, and K.-H. Becker (2000): "A Kinetic Study of the Atmospheric Photolysis of α-Dicarbonyls," Int. J. Chem. Kinet., 33, 9-20.
- Kwok, E. S. C., R. Atkinson, and J. Arey (1992): "Gas-Phase Atmospheric Chemistry of Selected Thiocarbamates," Environ. Sci. Technol. 26, 1798-1807.
- Kwok, E. S. C., and R. Atkinson (1995): "Estimation of Hydroxyl Radical Reaction Rate Constants for Gas-Phase Organic Compounds Using a Structure-Reactivity Relationship: An Update," Atmos. Environ 29, 1685-1695.
- Kwok, E. S. C., S. Aschmann, and R. Atkinson (1996): "Rate Constants for the Gas-Phase Reactions of the OH Radical with Selected Carbamates and Lactates," Environ. Sci. Technol 30, 329-334.
- Langford, A. O, and C. B. Moore (1984): "Collision complex formation in the reactions of formyl radicals with nitric oxide and oxygen," J. Chem. Phys. 80, 4211.
- Le Crane, J.P., E. Villenave, M. D. Hurley, T. J. Wallington, and J. C. Ball (2005): "Atmospheric Chemistry of Propionaldehyde: Kinetics and Mechanisms of Reactions with OH Radicals and Cl Atoms, UV Spectrum, and Self-Reaction Kinetics of CH₃CH₂C(O)O₂ Radicals at 298 K, J. Phys. Chem. A 2005, 109, 11837-11850.
- Liu, X, H. E. Jeffries, and K. G. Sexton (1999): "Atmospheric Photochemical Degradation of 1,4-Unsaturated Dicarbonyls," Environ. Sci. Technol. 33, 4212-4220.
- Lonneman, W. A. (1986): "Comparison of 0600-0900 AM Hydrocarbon Compositions Obtained from 29 Cities," Proceedings APCA/U.S. EPA Symposium on Measuremtns of Toxic Air Pollutants, Raleigh, NC.
- Magnotta, F. and H. S. Johnston (1980): "Photo-Dissociation Quantum Yields for the NO₃ Free-Radical," Geophys. Res. Lett. 7, (10) 769-772.
- NARSTO (2007): "Narsto Activities: VOC Reactivity," NARSTO web page, http://www.narsto.org/ section.src?SID=10. Accessed May, 2007.
- NASA (1997): "Chemical Kinetics and Photochemical Data for Use in Stratospheric Modeling, Evaluation Number 12," JPL Publication 97-4, Jet Propulsion Laboratory, Pasadena, California, January.
- NASA (2003): "Chemical Kinetics and Photochemical Data for Use in Atmospheric Studies, Evaluation Number 14." JPL Publication 02-24, February 1. Available at http://jpldataeval.jpl.nasa.gov.
- NASA (1994): "Chemical Kinetics and Photochemical Data for Use in Stratospheric Modeling, Evaluation Number 11," JPL Publication 94-26, Jet Propulsion Laboratory, Pasadena, California, December.

- NASA (2006): "Chemical Kinetics and Photochemical Data for Use in Stratospheric Modeling, Evaluation Number 15," JPL Publication 06-2, Jet Propulsion Laboratory, Pasadena, California, July.
- Odum, J. R., T. Hoffmann, F. Bowman, D. Collins, R. C. Flagan, and J. H. Seinfeld (1996): "Gas/particle partitioning and secondary organic aerosol yields," Environ Sci Technol, 30(8), 2580-2585.
- Olariu, R. I., B. Klotz, I. Barnes, K.H. Becker, and B. Klotz (2000): "Rate Coefficients for the Gas-Phase Reaction of OH Radicals with Selected Dihydroxybenzenes and Benzoquinonesl," Int. J. Chem. Kinet. 32, 696-702.
- Olariu, R. I., B. Klotz, I. Barnes, K.H. Becker, and R. Mocanu (2002): "FT-IR study of the ring-retaining products from the reaction of OH radicals with phenol, o-, m-, and p-cresol," Atmos. Environ. 36, 3685-3697.
- Olariu, R. I., I. Bejan, I. Barnes, B. Klotz, K.H. Becker, and K. Wirtz (2004): "Rate Coefficients for the Gas-Phase Reaction of NO₃ Radicals with Selected Dihydroxybenzenes," Int. J. Chem. Kinet. 36, 577-583.
- Plum, C. N., Sanhuesa, E., Atkinson, R., Carter W. P. L. and Pitts, J. N., Jr. (1983): "OH Radical Rate Constants and Photolysis Rates of alpha-Dicarbonyls," Environ. Sci. Technol. 17, 479-484.
- Porter, E., G. Locke, J. Platz, J. Treacy, H. Sidebottom, W. Mellouki, S. Teton, and G. LeBras. (1995): "Kinetics and Mechanisms for the OH Radical Initiated Oxidation of Oxygenated Organic Compounds," Workshop on Chemical Mechanisms Describing Oxidation Processes in the Troposphere, Valencia, Spain, April 25-28.
- Pinho, P. G., C. A. Pio, W. P. L. Carter, and M. E. Jenkin (2006): "Evaluation of alkene degradation in the detailed tropospheric chemistry mechanism, MCM v3, using environmental chamber data," J Atmos Chem 55, 55–79 (2006)
- Pitts, J. N., Jr., D. Grosjean, K. Van Cauwenberghe, J. P. Smid, and D. R. Fitz (1978): "Photooidation of Aliphatic Amines Under Simulated Atmospheric Conditions: Formation of Nitrosamines, Nitramines, Amides, and Photochemical Oxidant," Environ. Sci. Technol., 12, 946-958.
- Pitts, J. N., Jr., K. Darnall, W. P. L. Carter, A. M. Winer, and R. Atkinson (1979): "Mechanisms of Photochemical Reactions in Urban Air," EPA-600/ 3-79-110, November.
- Roberts, J. M. and S. B. Bertman (1992): "The Thermal Decomposition of PeroxyAcetic Nitric Anhydride (PAN) and Peroxymethacrylic Nitric Anhydride (MPAN)," Int J. Chem. Kinet. 24, 297.
- Rohrer, F., Bohn, B., Brauers, T., Brüning, D., Johnen, F. -J., Wahner, A. and Kleffmann, J. (2004). "Characterisation of the photolytic HONO-source in the atmosphere simulation chamber SAPHIR," Atmos. Chem. and Physics Disc., 4, 7881-7915
- Rudich, Y., Talukdar, R. K., Burkholder, J. B. and Ravishankara, A. R. (1995): "Reaction of Methylbutenol with hydroxyl radical mechanism and atmospheric implications," J. Phys. Chem. 99, 12,188–12,194

- Sarwar, G., D. Luecken, G. Yarwood, G.Z. Whitten and W. P. L. Carter (2007): "Impact of an Updated Carbon Bond Mechanism on Predictions from the Community Multiscale Air Quality (CMAQ) Modeling System: Preliminary Assessment," J. of Appl. Met. and Climat., in press.
- Saunders, S. M., M. E. Jenkin, R. G. Derwent, and M. J. Pilling (2003): "Protocol for the development of the Master Chemical Mechanism, MCM v3 (Part A): tropospheric degradation of non-aromatic volatile organic compounds," Atmos Chem Phys, 3, 161-180.
- Sato, K., B. Klotz, S. Hatakeyama, T. Imamura, Y. Washizu, Y. Matsumi, and N. Washida (2004a): "Secondary organic aerosol formation during the photo-oxidation of toluene: Dependence on initial hydrocarbon concentration," B Chem Soc Jpn, 77(4), 667-671.
- Sato, K., B. Klotz, T. Taketsugu, and T. Takayanagi (2004b): "Kinetic measurements for the reactions of ozone with crotonaldehyde and its methyl derivatives and calculations of transition-state theory," Phys. Chem. Chem. Phys. 6, 3969 - 3976.
- Saunders, S. M., M. E. Jenkin, R. G. Derwent, and M. J. Pilling (2003): "Protocol for the development of the Master Chemical Mechanism, MCM v3 (Part A): tropospheric degradation of non-aromatic volatile organic compounds," Atmos Chem Phys, 3, 161-180.
- Scollard, D. J., J. J. Treacy, H. W. Sidebottom, C. Balestra-Garcia, G. Laverdet, G. LeBras, H. MacLeod, and S. Teton (1993): "Rate constants for the reactions of hydroxyl radicals and chlorine atoms with halogenated aldehydes," J. Phys. Chem. 97, 4683 - 4688.
- Seinfeld, J. H., P. Pai, and D. Allen (1999): "Aerosol Forming Potential of Atmospheric Organic Compounds," Prepared by the Reactivity Research Working Group Science Team, May 5, Available at http://www.cgenv.com/Narsto/reactinfo.html.
- Shepson, P. B., E. O. Edney and W. W. Corse (1984): "Ring fragmentation reactions in the photooxidations of toluene and o-xylene," J. Phys. Chem, 88, 4122-4126.
- Sidebottom, H. W., G. LeBras, K. H. Becker, J. Wegner, E. Porter, S. O'Donnell, J. Morarity, E. Collins, A. Mellouki, S. Le Calve, I. Barnes, C. Sauer, K. Wirtz, M. Martin-Revejo, L. Theuner and J. Bea (1997): "Kinetics and Mechanisms for the Reaction of Hydroxyl Radicals with CH₃OCH₂OCH₃ and Related Compounds," Final Report to Lambiotte & Cie, S.A., September.
- Simonaitis, R. and E. M. Bailey (1995): "Smog Chamber Studies at Low VOC and NO_x Concentrations: Phase I," Report on Interagency Agreement DW64936024 to EPA/NREL, Research Triangle Park, NC.
- Smith, D. F, T. E. Kleindienst, E. E. Hudgens, C. D. McIver and J. J. Bufalini (1992): "Kinetics and Mechanism of the Atmospheric Oxidation of Ethyl Tertiary Butyl Ether," Int. J. Chem. Kinet. 24, 199-215.
- Smith, D. F, C. D. McIver, and T. E. Kleindienst (1998): "Primary product distribution from the reaction of hydroxyl radicals with toluene at ppb NO_x mixing ratios," J. Atmos. Chem., 30, 209-228.
- Smith, D. F., T. E. Kleindienst, and C. M. McIver (1999): "Primary product distributions from the reaction of OH with m-, p-xylene, 1,2,4- and 1,3,5-trimethylbenzene," J. Atmos. Chem., 34, 339-364.

- Sokolov, O.; Hurley, M. D.; Wallington, T. J.; Kaiser, E. W.; Platz, J.; Nielsen. O. J.; Berho, F.; Rayez, M.-T.; Lesclaux, R. (1998): "Kinetics and mechanism of the gas-phase reaction of Cl atoms with benzene," J. Phys. Chem. A, 102, 10671-10681.
- Sørensen, S. and I. Barnes (1998): "Photolysis of unsaturated 1,4-dicarbonyls, in EUPHORE Report 1997, edited by I. Barnes and J. Wenger, pp 149-164, University of Wuppertal, Wuppertal Germany.
- Song, C., K. S. Na, and D. R. Cocker (2005): "Impact of the hydrocarbon to NOx ratio on secondary organic aerosol formation," Environ Sci Technol, 39(9), 3143-3149.
- Stemmler, K. D. J. Kinnison and J. A. Kerr (1996): "Room Temperature Coefficients for the Reactions of OH Radicals with Some Monoethylene Glycol Monoalkyl Ethers," J. Phys. Chem, 100, 2114.
- Stockwell, W. R., P. Middleton, J. S. Chang, and X. Tang (1990): "The Second Generation Regional Acid Deposition Model Chemical Mechanism for Regional Air Quality Modeling," J. Geophys. Res. <u>95</u>, 16343-16376.
- Stockwell, W.R., F. Kirchner, M. Kuhn, and S. Seefeld (1997): "A new mechanism for regional atmospheric chemistry modeling," J. Geophys. Res., 102, 25847-25880.
- Tuazon, E. C., R. Atkinson, A. M. Winer and J. N. Pitts, Jr. (1984): "A study of the atmospheric reactions of 1,3-dichloropropene and other selected organochlorine compounds," Arch. Environ. Contam. Toxicol. <u>13</u>, 691-700.
- Tuazon E.C., R. Atkinson R. and W. P. L. Carter W.P.L. (1985): "Atmospheric Chemistry of cis- and trans-3-Hexene-2,5-dione,". Environ. Sci. Technol., 19, 265-269.
- Tuazon, E. C., H. MacLeod, R. Atknson, and W. P. L. Carter (1986): "α-Dicarbonyl yields from the NO_x -air photooxidations of a series of aromatic hydrocarbons in air," Environ. Sci. Technol. 20, 33-387..
- Tuazon, E. C., R. Atkinson, S. M. Aschmann, M. A. Goodman and A. M. Winer (1988): "Atmospheric reactions of chloroethenes with the OH radical," Int. J. Chem. Kinet. 20, 241-265.
- Tyndall, G. S., J. J. Orlando, C. S. Kegley-Owen, T. J. Wallington, and M. D. Hurley (1999): "Reactions of Chlorine Atoms with Methanol and Acetaldehyde," Int. J. Chem. Kinetics, 31, 776-784.
- Volkamer, R., B. Klotz, I. Barnes, T. Imamura, K. Wirtz, N. Washid, K. H. Becker, and U. Platt (2002): "OH-initiated oxidation of benzene. Part I. Phenol formation under atmospheric conditions," Phys. Chem. Chem. Phys, 4, 1598-1610.
- Volkamer, R., P. Spietz, J. Burrows, and U. Platt (2005): "High-resolution absorption cross sections of glyoxal in the UV-vis and IR spectral ranges," J. Photochem. Photobiol. A, 172 35-46.
- Wahner, A., Mentel, T. F. and Sohn, M (1998): "Gas-phase reaction of N₂O₅ with water vapor: Importance of heterogeneous hydrolysis of N₂O₅ and surface desorption of HNO₃ in a large Teflon chamber," Geophys. Res. Lett. 25, 2169-2172.

- Wallington, T. J., R. Liu, P. Dagaut, and M. J. Kurylo (1988a): "The Gas-Phase Reactions of Hydroxyl Radicals with a Series of Aliphatic Ethers over the Temperature Range 240-440 K," Int. J. Chem. Kinet. 20, 41.
- Wallington, T. J., P. Dagaut, R. Liu, and M. J. Kurylo (1988b): "The Gas Phase Reactions of Hydroxyl Radicals with a Series of Esters Over the Temperature Range 240-440 K," Int. J. Chem. Kinet. 20, 177.
- Wallington, T. J., P. Dagaut and M. J. Kurylo (1988c): "Correlation between Gas-Phase and Solution-Phase Reactivities of Hydroxyl Radicals toward Saturated Organic Compounds," J. Phys. Chem. 92, 5024.
- Wallington, T., J., W. O. Siegl, R. Liu, Z. Zhang, R. E. Huie, and M. J. Kurylo (1990): "The Atmospheric Reactivity of α-Methyltetrahydrofuran," Env. Sci. Technol. 24, 1568-1599.
- Wallington, T. J., Y. Ninomiya, M. Mashino, M. Kawasaki, V. L. Orkin, R. E. Huie, M. J. Kurylo, W. P. L. Carter, D. Luo, and I. L. Malkina (2001): " Atmospheric Oxidation Mechanism for Methyl Pivalate, CH₃CC(O)OCH₃," J. Phys. Chem A. 105: 7225-7235.
- Wang, W., M. J. Ezell, A. A. Ezell, G. Soskin and B. J. Finlayson-Pitts (2002): "Kinetics of Reactions of Chlorine Atoms with a Series of Alkenes at 1 Atm and 298K: Structure and Reactivity," Phys. Chem. Chem. Phys. 4, 5813-5820.
- Wang, L., J. Arey, and R. Atkinson (2005): "Reactions of Chlorine Atoms with a Series of Aromatic Hydrocarbons," Environ. Sci. Technol. 39, 5302-5310.
- Wang, L., J. Arey, and R. Atkinson (2006): "Kinetics and Products of Photolysis and Reaction with OH Radicals of a Series of Aromatic Carbonyl Compounds," Environ. Sci. Technol, in press.
- Wirtz, K. (1999): "Determination of Photolysis Frequencies and Quantum Yields for Small Carbonyl Compounds using the EUPHORE Chamber," Presented at the Combined US/German Environmental Chamber Workshop, Riverside, California.
- Wyatt, S. E., J. S. Baxley and J. R. Wells (1999), "The Hydroxyl Radical Reaction Rate Constant and Products of Methyl Isobutyrate," Submitted to Environ. Sci. Technol.
- Yarwood, G., S. Rao, M. Yocke, and G. Whitten (2005): "Updates to the carbon bond chemical mechanism: CB05. Final report to the U.S. EPA, RT-0400675. Available at www.camx.com.
- Zhu, L., D. Kellis, and C.-F. Ding (1996): "Photolysis of glyoxal at 193, 248, 308 and 351 nm," Chem. Phys. Lett. 257, 487-491.
- Zhang, J., S. Hatakeyama and H. Akimoto (1983): "Rate constants of the reaction of ozone with trans-1,2dichloroethene and vinyl chloride in air," Int. J. Chem. Kinet. 15, 665-668.

# APPENDIX A. GENERAL MECHANISM LISTING TABLES

This appendix contains the tables giving a complete listing of the base SAPRC-07 mechanism, including the version with added chlorine chemistry, and also a listing of the fixed parameter version of the lumped mechanism for airshed models. These tables are also available in electronic form in an Excel as discussed in Appendix D. Note that Table A-3 is only available in electronic form. This is because of its size and the fact that the absorption cross section and quantum yield are generally more useful in electronic form.

Table A-1.List of model species used in the standard base SAPRC-07 mechanism. The lumped<br/>model species added for the fixed parameter lumped mechanism for airshed models are<br/>also listed.

Name	Description
Constant Spec	<u>vies.</u>
O2	Oxygen
М	Air
H2O	Water
H2	Hydrogen Molecules
HV	Light
Active Inorga	nic Species.
O3	Ozone
NO	Nitric Oxide
NO2	Nitrogen Dioxide
NO3	Nitrate Radical
N2O5	Nitrogen Pentoxide
HONO	Nitrous Acid
HNO3	Nitric Acid
HNO4	Peroxynitric Acid
HO2H	Hydrogen Peroxide
CO	Carbon Monoxide
SO2	Sulfur Dioxide
H2	Hydrogen
Active Radica	al Species and Operators.
ОН	Hydroxyl Radicals
HO2	Hydroperoxide Radicals
MEO2	Methyl Peroxy Radicals
RO2C	Peroxy Radical Operator representing NO to NO2 and NO3 to NO2 conversions, and the
	effects of peroxy radical reactions on acyl peroxy and other peroxy radicals.
RO2XC	Peroxy Radical Operator representing NO consumption (used in conjunction with organic
	nitrate formation), and the effects of peroxy radical reactions on NO ₃ , acyl peroxy radicals,
	and other peroxy radicals.
MECO3	Acetyl Peroxy Radicals
RCO3	Peroxy Propionyl and higher peroxy acyl Radicals
BZCO3	Peroxyacyl radical formed from Aromatic Aldehydes

Table 1 (continued)

Name	Description
MACO3	Peroxyacyl radicals formed from methacrolein and other acroleins.
Steady State	Radical Species
O3P	Ground State Oxygen Atoms
O1D	Excited Oxygen Atoms
TBUO	t-Butoxy Radicals
BZO	Phenoxy Radicals
НОСОО	Radical formed when Formaldehyde reacts with HO2
PAN and PA	AN Analogues
PAN	Peroxy Acetyl Nitrate
PAN2	PPN and other higher alkyl PAN analogues
PBZN	PAN analogues formed from Aromatic Aldehydes
MAPAN	PAN analogue formed from Methacrolein
Explicit and	Lumped Molecule Reactive Organic Product Species
НСНО	Formaldehyde
ССНО	Acetaldehyde
RCHO	Lumped C3+ Aldehydes. Mechanism based on propionaldehyde
ACET	Acetone
MEK	Ketones and other non-aldehyde oxygenated products that react with OH radicals faster than 5 x $10^{-13}$ but slower than 5 x $10^{-12}$ cm ³ molec ⁻² sec ⁻¹ . Mechanism based on methyl ethyl
MEOH	ketone.
MEOH	Methanol
HCOOH	Formic Acid
CCOOH	Acetic Acid. Also used for peroxyacetic acid.
RCOOH COOH	Higher organic acids and peroxy acids. Mechanism based on propionic acid. Methyl Hydroperoxide
ROOH	Lumped organic hydroperoxides with 2-4 carbons. Mechanism based n-propyl
кооп	hydroperoxide.
R6OOH	Lumped organic hydroperoxides with 5 or more carbons (other than those formed following
	OH addition to aromatic rings, which are represented separately). Mechanism based on 3-
	hexyl hydroperoxide.
RAOOH	Organic hydroperoxides formed following OH addition to aromatic rings, which is
	represented separately because of their probable role in SOA formation. Mechanism based
	on two isomers expected to be formed in the m-xylene system.
GLY	Glyoxal
MGLY	Methyl Glyoxal
BACL	Biacetyl
CRES	Phenols and Cresols. Mechanism based on o-cresol.
NPHE	Nitrophenols
BALD	Aromatic aldehydes. Mechanism based on benzaldehyde
MACR	Methacrolein
MVK	Methyl Vinyl Ketone
IPRD	Lumped isoprene product species. Mechanism based on that of Carter and Atkinson (1996).
Aromatic un	saturated ring fragmentation products (see discussion of aromatic mechanisms)
AFG1	Lumped photoreactive monounsaturated dicarbonyl aromatic fragmentation products that

AFG1 Lumped photoreactive monounsaturated dicarbonyl aromatic fragmentation products that photolyze to form radicals.

Table 1 (continued)

Name	Description
AFG2	Lumped photoreactive monounsaturated dicarbonyl aromatic fragmentation products that photolyze to form non-radical products
AFG3	Lumped diunsaturatred dicarbonyl aromatic fragmentation product.
Lumped Para	meter Products
PROD2 RNO3	<ul> <li>Ketones and other non-aldehyde oxygenated products that react with OH radicals faster than 5 x 10⁻¹² cm³ molec⁻² sec⁻¹. Mechanism based on CH₃C(O)CH₂CH₂CH₂OH, CH₃C(O)- CH₂CH(CH₃)CH₂OH, CH₃CH₂C(O)CH₂CH₂CH(CH₃)OH, CH₃CH₂C(O)CH₂CH₂CH(OH)- CH₂CH₃, and CH₃CH₂CH₂CH(OH)CH₂-CH₂C(O)CH₂CH₃ (PROD2-1 through 5), each weighed equally.</li> <li>Lumped Organic Nitrates. Mechanism based on CH₃CH₂CH(CH₃)ONO₂, CH₃CH(OH)CH₂- CH₂CH₂ONO₂, CH₃CH₂CH(CH₃)CH(CH₃)ONO₂, CH₃CH₂CH₂CH₂CH₂CH(ONO₂)CH₂OH CH₃CH₂C(CH₃)(ONO₂)CH₂CH(CH₃)CH₃, and CH₃CH₂CH₂CH₂CH₂CH₂CH₂CH₂CH(ONO₂)- CH₂CH₃ (RNO3-1 through 6), each weighed equally.</li> </ul>
Steady state c	pperators used to represent radical or product formation in peroxy radical reactions.
xHO2	Formation of HO ₂ from alkoxy radicals formed in peroxy radical reactions with NO and NO ₃ (100% yields) and RO ₂ (50% yields)
хОН	As above, but for OH
xNO2	As above, but for $NO_2$
xMEO2	As above, but for MEO2
xMECO3	As above, but for MECO3
xRCO3	As above, but for RCO3
xMACO3	As above, but for MACO3
xTBUO	As above, but for TBUO
xCO	As above, but for CO
xHNO3	As above, but for HNO3
xHCHO	As above, but for HCHO
xCCHO	As above, but for CCHO
xRCHO	As above, but for RCHO
XACET	As above, but for ACET
xMEK	As above, but for MEK
xPROD2	As above, but for PROD2
xGLY	As above, but for GLY
xMGLY	As above, but for MGLY
xBACL	As above, but for BACL
xBALD	As above, but for BALD
xAFG1	As above, but for AFG1
xAFG2	As above, but for AFG2
xAFG3	As above, but for AFG3
xMACR	As above, but for MACR
xMVK	As above, but for MVK
xIPRD	As above, but for IPRD
xRNO3	As above, but for RNO3
xHCOOH	As above, but for HCOOH
xCCOOH	As above, but for CCOOH
xRCOOH	As above, but for RCOOH

Table 1 (continued)

Name	Description
zRNO3	Formation of RNO3 in the RO ₂ + NO, reaction, or formation of corresponding non-nitrate products (represented by PROD2) formed from alkoxy radicals formed in $RO_2$ + NO ₃ and (in 50% yields) $RO_2$ + $RO_2$ reactions.
yROOH	Formation of ROOH following $RO_2 + HO_2$ reactions, or formation of H-shift disproportionation products (represented by MEK) in the $RO_2 + RCO_3$ and (in 50% yields)
yR6OOH	$RO_2 + RO_2$ reactions. As above, but with the $RO_2 + HO_2$ product represented by R6OOH and the H-shift products are represented by PROD2.
yRAOOH	As above, but with the $RO_2 + HO_2$ product represented by R6OOH
Non Donating	- Species

## Non-Reacting Species

CO2	Carbon Dioxide
SULF	Sulfates (SO ₃ or $H_2$ SO ₄ )
XC	Lost Carbon or carbon in unreactive products
XN	Lost Nitrogen or nitrogen in unreactive products

Primary Organics Represented explicitly

CH4	Methane
ETHENE	Ethene
ISOPRENE	Isoprene
ACETYLEN	Acetylene
BENZENE	Benzene

Lumped model species added to the base mechanism to represent various types of emitted species in the lumped mechanism for airshed models (not part of the base mechanism)

-	
ALK1	Alkanes and other non-aromatic compounds that react only with OH, and have kOH (OH
	radical rate constant) between 2 and $5 \times 10^2$ ppm ⁻¹ min ⁻¹ . (Primarily ethane)
ALK2	Alkanes and other non-aromatic compounds that react only with OH, and have kOH
	between 5 x $10^2$ and 2.5 x $10^3$ ppm ⁻¹ min ⁻¹ . (Primarily propane)
ALK3	Alkanes and other non-aromatic compounds that react only with OH, and have kOH
	between 2.5 x $10^3$ and 5 x $10^3$ ppm ⁻¹ min ⁻¹ .
ALK4	Alkanes and other non-aromatic compounds that react only with OH, and have kOH
	between 5 x $10^3$ and 1 x $10^4$ ppm ⁻¹ min ⁻¹ .
ALK5	Alkanes and other non-aromatic compounds that react only with OH, and have kOH greater
	than $1 \ge 10^4$ ppm-1 min-1.
ARO1	Aromatics with $kOH < 2x10^4 \text{ ppm}^{-1} \text{ min}^{-1}$ .
ARO2	Aromatics with $kOH > 2x10^4 \text{ ppm}^{-1} \text{ min}^{-1}$ .
OLE1	Alkenes (other than ethene) with $kOH < 7x10^4 \text{ ppm}^{-1} \text{ min}^{-1}$ .
OLE2	Alkenes with kOH > $7 \times 10^4$ ppm ⁻¹ min ⁻¹ .
TERP	Terpenes
	F

Labal	Departies and Draduate [2]	Rate Parameters [b]	Refs &
Label	Reaction and Products [a]	k(300) A Ea B	Notes [c]
Inorganic	Reactions		
1	NO2 + HV = NO + O3P	Phot Set= NO2-06	2,4
2	O3P + O2 + M = O3 + M	5.68e-34 5.68e-34 0.00 -2.60	3,5
3	O3P + O3 = #2 O2	8.34e-15 8.00e-12 4.09	1,2,3
4	O3P + NO = NO2	1.64e-12 Falloff, F=0.60, N=1.00	2
		0: 9.00e-32 0.00 -1.50	
_		inf: 3.00e-11 0.00 0.00	_
5	O3P + NO2 = NO + O2	1.03e-11 5.50e-12 -0.37	3
6	O3P + NO2 = NO3	3.24e-12 Falloff, F=0.60, N=1.00 0: 2.50e-31 0.00 -1.80	2
		inf: 2.20e-11 0.00 -0.70	
7	O3 + NO = NO2 + O2	2.02e-14 3.00e-12 2.98	2
8	O3 + NO2 = O2 + NO3	3.72e-17 1.40e-13 4.91	1,3
9	NO + NO3 = #2 NO2	2.60e-11 1.80e-11 -0.22	1,3
10	NO + NO + O2 = #2 NO2	1.93e-38 3.30e-39 -1.05	1,3
11	NO2 + NO3 = N2O5	1.24e-12 Falloff, F=0.35, N=1.33	3
		0: 3.60e-30 0.00 -4.10	
		inf: 1.90e-12 0.00 0.20	
12	N2O5 = NO2 + NO3	5.69e-2 Falloff, F=0.35, N=1.33	3
		0: 1.30e-3 21.86 -3.50 inf: 9.70e+14 22.02 0.10	
13	N2O5 + H2O = #2 HNO3	2.50e-22	3,6
13	N2O5 + H2O + H2O = #2 HNO3 + H2O	1.80e-39	3,6
	N2O5 + HV = NO3 + NO + O3P	(Slow)	1
	N2O5 + HV = NO3 + NO2	(Slow)	1
15	NO2 + NO3 = NO + NO2 + O2	6.75e-16 4.50e-14 2.50	1,3
16	NO3 + HV = NO + O2	Phot Set= NO3NO-06	2
17	NO3 + HV = NO2 + O3P	Phot Set= NO3NO2-6	2
18	O3 + HV = O1D + O2	Phot Set= O3O1D-06	2,3,7
19	O3 + HV = O3P + O2	Phot Set= O3O3P-06	2,7
20	O1D + H2O = #2 OH	1.99e-10	2
21	O1D + M = O3P + M	3.28e-11 2.38e-11 -0.19	2,5
22	OH + NO = HONO	7.31e-12 Falloff, F=0.60, N=1.00	2
		0: 7.00e-31 0.00 -2.60	
22		inf: 3.60e-11 0.00 -0.10	0
23	HONO + HV = OH + NO	Phot Set= HONO-06	8
24 25	OH + HONO = H2O + NO2	5.95e-12 2.50e-12 -0.52	3
25	OH + NO2 = HNO3	1.05e-11 Falloff, F=0.60, N=1.00 0: 1.80e-30 0.00 -3.00	2,9

Table A-2.	Listing of reactions and rate parameters in the base SAPRC-07 mechanism.

Table A-2 (continued)

Label	Reaction and Products [a]	Rate Parameters [b]				Refs &
		k(300)	А	Ea	В	Notes [c]
		inf:	2.80e-11	0.00	0.00	
26	OH + NO3 = HO2 + NO2	2.00e-11				1,3
27	OH + HNO3 = H2O + NO3	1.51e-13		k =		2
		1.0	k0+k3M/			
			2.40e-14 2.70e-17			
			6.50e-34			
28	HNO3 + HV = OH + NO2		hot Set= H			1,2,3,10
29	OH + CO = HO2 + CO2	2.28e-13	k = k1		<b>/</b> 1	3
-			1.44e-13		0.00	_
		k2:	3.43e-33	0.00	0.00	
30	OH + O3 = HO2 + O2	7.41e-14	1.70e-12	1.87		2,3
31	HO2 + NO = OH + NO2	8.85e-12	3.60e-12	-0.54		3
32	HO2 + NO2 = HNO4	1.12e-12	Falloff, F=	0.60, N	=1.00	2
		0:	2.00e-31	0.00	-3.40	
		inf:	2.90e-12	0.00	-1.10	
33	HNO4 = HO2 + NO2		Falloff, F=			11
			3.72e-5			
			5.42e+15		-2.30	10
34	HNO4 + HV = #.61 {HO2 + NO2} + #.39 {OH + NO3}	Pho	ot Set= HN	04-06		12
35	HNO4 + OH = H2O + NO2 + O2	4.61e-12	1.30e-12	-0.76		2
36	HO2 + O3 = OH + #2 O2	1.69e-15	2.03e-16	-1.26	4.57	3
37	HO2 + HO2 = HO2H + O2	2.84e-12	k = k1	+ k2 [N	/]	3
		k1:	2.20e-13	-1.19	0.00	
		k2:	1.90e-33	-1.95	0.00	
38	HO2 + HO2 + H2O = HO2H + O2 + H2O	6.09e-30	k = k1	+ k2 [N	/I]	3
			3.08e-34			
20			2.66e-54	-6.32	0.00	1 2 1 2
39	NO3 + HO2 = #.8 {OH + NO2 + O2} + #.2 {HNO3 + O2}	4.00e-12				1,3,13
40	NO3 + NO3 = #2 NO2 + O2	2.41e-16	8.50e-13	4.87		1,2
41	HO2H + HV = #2 OH	Р	hot Set= H	202		1,10
42	HO2H + OH = HO2 + H2O	1.80e-12	1.80e-12	0.00		2
43	OH + HO2 = H2O + O2	1.10e-10	4.80e-11	-0.50		1
44	OH + SO2 = HO2 + SULF		Falloff, F=			2
			3.30e-31		-4.30	
			1.60e-12		0.00	
45	OH + H2 = HO2 + H2O	7.02e-15	7.70e-12	4.17		1,3

Table A-2 (continued)

T -1 -1	Deservision and Deserves [5]	Ra	te Paramete	ers [b]		Refs &
Label	Reaction and Products [a]	k(300)	А	Ea	В	Notes [c]
	$rac{1}{2}$ eroxy and methoxy reactions	7 (4- 12	2 20 - 12	0.72		2.14
BR01	MEO2 + NO = NO2 + HCHO + HO2	7.64e-12	2.30e-12		0.26	3,14
BR02	MEO2 + HO2 = COOH + O2	4.65e-12 4.50e-13	3.46e-13			3,15
BR03 BR04	MEO2 + HO2 = HCHO + O2 + H2O $MEO2 + NO3 = HCHO + HO2 + NO2$	4.30e-13 1.30e-12	3.34e-14	-1.55	-3.33	3,15
BR04 BR05	MEO2 + MO3 = HCHO + HO2 + MO2 MEO2 + MEO2 = MEOH + HCHO + O2	2.16e-13	6.39e-14	0.72	-1.80	1,3,14
BR05 BR06	$MEO2 + MEO2 = MEOH + HCHO + O2$ $MEO2 + MEO2 = #2 \{HCHO + HO2\}$	2.10e-13 1.31e-13	7.40e-13	-0.75	-1.80	3,16 3
		1.516-15	/.406-13	1.05		3
	eroxy Racical Operators					
BR07	RO2C + NO = NO2	9.23e-12	2.60e-12			3,18,17
BR08	RO2C + HO2 =	7.63e-12	3.80e-13	-1.79		3,18,17
BR09	RO2C + NO3 = NO2	2.30e-12				3,18,17
BR10	RO2C + MEO2 = #.5 {RO2C + xHO2 + xHCHO + O2} + #.25 {HCHO + MEOH}	2.00e-13				1,17,19
BR11	RO2C + RO2C =	3.50e-14				1,17
BR12	RO2XC + NO = XN	Same k as rxn BR07				3,17,18
BR13	RO2XC + HO2 =	Sai	ne k as rxn	BR08		3,17,18
BR14	RO2XC + NO3 = NO2	Sai	ne k as rxn	BR09		1,17
BR15	RO2XC + MEO2 = #.5 {RO2C + xHO2 + xHCHO + O2} + #.25 {HCHO + MEOH}	Sai	ne k as rxn	BR10		3,17,18
BR16	RO2XC + RO2C =	Sai	ne k as rxn	BR11		1,17
BR17	RO2XC + RO2XC =	Sai	ne k as rxn	BR11		1,17
Reactions	s of Acyl Peroxy Radicals, PAN, and PAN analog	ues				
BR18	MECO3 + NO2 = PAN		Falloff, F=	0.30, N	=1.41	20
			2.70e-28		-7.10	
			1.21e-11		-0.90	
BR19	PAN = MECO3 + NO2		Falloff, F=	-		20
			4.90e-3 4.00e+16			
BR20	PAN + HV = #.6 {MECO3 + NO2} + #.4		Phot Set= P		0.00	
-	$\{MEO2 + CO2 + NO3\}$					
BR21	MECO3 + NO = MEO2 + CO2 + NO2	1.97e-11	7.50e-12	-0.58		3
BR22	MECO3 + HO2 = CCOOH + #.7 O2 + #.3 O3	1.36e-11	5.20e-13	-1.95		3,21
BR23	MECO3 + NO3 = MEO2 + CO2 + NO2 + O2	Sai	ne k as rxn	BR09		22
BR24	MECO3 + MEO2 = #.9 {CCOOH + HCHO + O2} + #.1 {HCHO + HO2 + MEO2 + CO2}	1.06e-11	2.00e-12	-0.99		3
BR25	MECO3 + RO2C = CCOOH	1.56e-11	4.40e-13	-2.13		3,18,23
BR26	MECO3 + RO2XC = CCOOH	Sai	ne k as rxn	BR25		3,18,23

Table A-2 (continued)

Rate Parameters [b]			
Ea	Ea	В	Notes [c]
-0.99	.99		1,3
0.00	.00 ·	-1.07	24
27.70	7.70		3,25
-0.68	.68		3,26
BR22	22		1,27
BR09	209		1,27
BR24	24		1,27
BR25	25		1,27
BR25	25		1,27
BR27	27		1,27
Same k as rxn BR27			1,27
			1,28
27.82	7.82		1,28
BR30	30		1,27
BR22	22		1,27
BR09	209		1,27
BR24	24		1,27
BR25	25		1,27
BR25	25		1,27
BR27	27		1,27
BR27	27		1,27
BR27	27		1,27
BR28	28		1,27
26.80			1,29
BR30			1,27
BR22	22		1,27
F	26 3R	26.80 3R30	26.80 3R30

Table A-2 (continued)

Label	Reaction and Products [a]		te Paramet			Refs &
		k(300)	А	Ea	В	Notes [c]
BR53	MACO3 + NO3 = NO2 + CO2 + HCHO + MECO3 + O2	Same k as rxn BR09				1,27
BR54	MACO3 + MEO2 = RCOOH + HCHO + XC + O2	Sar	ne k as rxr	n BR24		1,27
BR55	MACO3 + RO2C = RCOOH + XC	Sar	ne k as rxr	n BR25		1,27
BR56	MACO3 + RO2XC = RCOOH + O2 + XC	Sar	ne k as rxr	n BR25		1,27
BR57	MACO3 + MECO3 = #2 CO2 + MEO2 + HCHO + MECO3 + O2	Sar	ne k as rxr	n BR27		1,27
BR58	MACO3 + RCO3 = HCHO + MECO3 + RO2C + xHO2 + yROOH + xCCHO + #2 CO2		ne k as rxr	n BR27		1,27
BR59	MACO3 + BZCO3 = HCHO + MECO3 + BZO + RO2C + #2 CO2	Sar	ne k as rxr	n BR27		1,27
BR60	MACO3 + MACO3 = #2 {HCHO + MECO3 + CO2}	Sar	ne k as rxn	n BR27		1,27
Other Or	ganic Radical Species					
BR61	TBUO + NO2 = RNO3 + #-2 XC	2.40e-11				1
BR62	TBUO = ACET + MEO2	1.18e+3	7.50e+14	16.20		1
BR63	BZO + NO2 = NPHE	3.79e-11	2.30e-11	-0.30		1
BR64	BZO + HO2 = CRES + #-1 XC	Sar	ne k as rxr	n BR08		1
BR65	BZO = CRES + RO2C + xHO2 + #-1 XC	1.00e-3				1,30
Steady-S ¹	tate Peroxy Radical operators (for formation of in	organic and	radical pr	oducts)		
RO01	xHO2 = HO2	k is variabl	-		О	31
RO02	xHO2 =	k is variabl	e paramete	er: RO2X	RO	31
RO03	xOH = OH	k is variabl	e paramete	er: RO2R	0	31
RO04	xOH =	k is variabl	e paramete	er: RO2X	RO	31
RO05	xNO2 = NO2	k is variabl	e paramete	er: RO2R	0	31
RO06	xNO2 = XN	k is variabl	e paramete	er: RO2X	RO	31
RO07	xMEO2 = MEO2	k is variabl	e paramete	er: RO2R	0	31
RO08	xMEO2 = XC	k is variabl	e paramete	er: RO2X	RO	31
RO09	xMECO3 = MECO3	k is variabl	e paramete	er: RO2R	0	31
RO10	xMECO3 = #2 XC	k is variabl	e paramete	er: RO2X	RO	31
RO11	xRCO3 = RCO3	k is variabl	e paramete	er: RO2R	0	31
RO12	xRCO3 = #3 XC	k is variabl	e paramete	er: RO2X	RO	31
RO13	xMACO3 = MACO3	k is variabl	e paramete	er: RO2R	0	31
RO14	xMACO3 = #4 XC	k is variabl	-			31
RO15	xTBUO = TBUO	k is variabl	-			31
RO16	xTBUO = #4 XC	k is variabl	-			31
KOIU			• paramete			

Table A-2 (continued)

Label	Reaction and Products [a]	Ra	te Paramete	ers [b]	Refs &
Label	Reaction and Floducts [a]	k(300)	А	Ea B	Notes [c]
RO18	xCO = XC	k is variabl	le parameter	r: RO2XRO	31
RO19	xHNO3 = HNO3	k is variabl	le parameter	r: RO2RO	31
RO20	xHNO3 = XN	k is variabl	le parameter	r: RO2XRO	31
Explicit a	nd Lumped Molecule Organic Products				
BP01	HCHO + HV = #2 HO2 + CO	Pho	t Set= HCH	OR-06	3
BP02	HCHO + HV = H2 + CO	Pho	t Set= HCH	OM-06	3
BP03	HCHO + OH = HO2 + CO + H2O	8.47e-12	5.40e-12	-0.27	3
BP04	HCHO + HO2 = HOCOO	7.79e-14	9.70e-15	-1.24	1,3
BP05	HOCOO = HO2 + HCHO	1.76e+2	2.40e+12	13.91	1,3
BP06	HOCOO + NO = HCOOH + NO2 + HO2	Sa	me k as rxn	BR01	
BP07	HCHO + NO3 = HNO3 + HO2 + CO	6.06e-16	2.00e-12	4.83	1,32
BP08	CCHO + OH = MECO3 + H2O	1.49e-11	4.40e-12	-0.73	3
BP09	CCHO + HV = CO + HO2 + MEO2	Ph	ot Set= CCI	HO_R	1,3
BP10	CCHO + NO3 = HNO3 + MECO3	2.84e-15	1.40e-12	3.70	1,3
BP11	RCHO + OH = #.965 RCO3 + #.035 {RO2C + xHO2 + xCO + xCCHO + yROOH}	1.97e-11	5.10e-12	-0.80	33,34
BP12	RCHO + HV = RO2C + xHO2 + yROOH + xCCHO + CO + HO2	Pl	not Set= C2	СНО	1,35
BP13	RCHO + NO3 = HNO3 + RCO3	6.74e-15	1.40e-12	3.18	36
BP14	ACET + OH = RO2C + xMECO3 + xHCHO + yROOH	1.91e-13	4.56e-14	-0.85 3.65	37
BP15	ACET + HV = #.62 MECO3 + #1.38 MEO2 + #.38 CO	Phot Se	et= ACET-0	6, qy= 0.5	38
BP16	MEK + OH = #.967 RO2C + #.039 {RO2XC + zRNO3} + #.376 xHO2 + #.51 xMECO3 + #.074 xRCO3 + #.088 xHCHO + #.504 xCCHO + #.376 xRCHO + yROOH + #.3 XC	1.20e-12	1.30e-12	0.05 2.00	1,3,33
BP17	MEK + HV = MECO3 + RO2C + xHO2 + xCCHO + yROOH	Phot Se	t= MEK-06	, qy= 0.175	39
BP18	MEOH + OH = HCHO + HO2	9.02e-13	2.85e-12	0.69	3
BP19	HCOOH + OH = HO2 + CO2	4.50e-13			3,40
BP20	CCOOH + OH = #.509 MEO2 + #.491 RO2C + #.509 CO2 + #.491 xHO2 + #.491 xMGLY + #.491 yROOH + #-0.491 XC	7.26e-13	4.20e-14	-1.70	3,33
BP21	RCOOH + OH = RO2C + #.08 CO2 + xHO2 + #.063 CO2 + #.142 xCCHO + #.4 xRCHO + #.457 xBACL + yROOH + #-0.455 XC	1.20e-12			3,33

Table A-2 (continued)

Label	eaction and Products [a]	Rate Parameters [b]				Refs &
Lauer	Reaction and Floducts [a]	k(300)	А	Ea	В	Notes [c]
BP22	COOH + OH = H2O + #.35 {HCHO + OH} + #.65 MEO2	5.46e-12	2.90e-12	-0.38		1,3,41
BP23	COOH + HV = HCHO + HO2 + OH	Р	hot Set= Co	HOC		1,3
BP24	ROOH + OH = #.659 OH + #.339 RO2C + #.003 RO2XC + #.003 zRNO3 + #.659 RCHO + #.045 xOH + #.293 xHO2 + #.046 xHCHO + #.045 xCCHO + #.168 xRCHO + #.125 xMEK + #.341 yROOH + #-0.135 XC	6.78e-12				33,43,42
BP25	ROOH + HV = RCHO + HO2 + OH	Р	hot Set= Co	ЮОН		1,43
BP26	R6OOH + OH = #.691 OH + #.395 RO2C + #.046 {RO2XC + zRNO3} + #.691 PROD2 + #.151 xOH + #.112 xHO2 + #.062 xCCHO + #.235 xRCHO + #.112 xPROD2 + #.309 yR6OOH + #.077 XC	1.64e-11				33,42,44
BP27	R6OOH + HV = OH + #.142 HO2 + #.782 RO2C + #.077 RO2XC + #.077 zRNO3 + #.085 RCHO + #.142 PROD2 + #.782 xHO2 + #.026 xCCHO + #.058 xRCHO + #.698 xPROD2 + #.858 yR6OOH + #.017 XC	Phot Set= COOH				44
BP28	RAOOH + OH = #.045 OH + #.192 HO2 + #.630 RO2C + #.132 {RO2XC +zRNO3} + #.1 PROD2 + #.093 MGLY + #.045 IPRD + #.032 xOH + #.598 xHO2 + #.594 xRCHO + #.021 xMEK + #.205 xMGLY + #.021 xAFG1 + #.021 xAFG2 + #.763 yR6OOH + #3.413 XC	1.08e-10				45
BP29	RAOOH + HV = OH + HO2 + #.5 {GLY + MGLY + AFG1 + AFG2} + #.5 XC	Р	hot Set= Co	Ю		
BP30	$GLY + HV = #2 \{CO + HO2\}$	Ph	ot Set= GL	Y-07R		46
BP31	GLY + HV = HCHO + CO	Pho	ot Set= GLY	Y-07M		46
BP32	GLY + OH = #.63 HO2 + #1.26 CO + #.37 RCO3 + #37 XC	1.10e-11				1,3,47
BP33	GLY + NO3 = HNO3 + #.63 HO2 + #1.26 CO + #.37 RCO3 + #37 XC	1.02e-15	2.80e-12	4.72		1,48
BP34	MGLY + HV = HO2 + CO + MECO3	Pho	ot Set= MG	LY-06		3,49
BP35	MGLY + OH = CO + MECO3	1.50e-11				1,3
BP36	MGLY + NO3 = HNO3 + CO + MECO3	2.53e-15	1.40e-12	3.77		1,48
BP37	BACL + HV = #2 MECO3	Ph	ot Set= BA	CL-07		50
BP38	CRES + OH = #.2 BZO + #.8 {RO2C + xHO2 + yR6OOH} + #.25 xMGLY + #5.05 XC	4.03e-11	1.70e-12	-1.89		52,51
BP39	CRES + NO3 = HNO3 + BZO + XC	1.40e-11				1,52

Table A-2 (continued)

Label	Reaction and Products [a]	Rate Parameters [b]			Refs &	
Lauei		k(300)	А	Ea	В	Notes [c]
BP40	NPHE + OH = BZO + XN	3.50e-12				53
BP41	NPHE + $HV = HONO + #6 XC$	Phot Set	= NO2-06,	qy= 1.5e-	-3	54
BP42	NPHE + $HV = #6 XC + XN$	Phot Set	= NO2-06,	qy= 1.5e-	-2	55
BP43	BALD + OH = BZCO3	1.20e-11				57,56
BP44	BALD + HV = #7 XC	Phot Set	= BALD-0	6, qy= 0.0	)6	58
BP45	BALD + NO3 = HNO3 + BZCO3	2.73e-15	1.34e-12	3.70		1,59
Lumped I	Unsaturated Aromatic Ring-Opening Products					
BP46	AFG1 + OH = #.217 MACO3 + #.723 RO2C + #.060 {RO2XC + zRNO3} + #.060 zRNO3 + #.521 xHO2 + #.201 xMECO3 + #.334 xCO + #.407 xRCHO + #.129 xMEK + #.107 xGLY + #.267 xMGLY + #.783 yR6OOH + #076 XC	7.40e-11				60
BP47	AFG1 + O3 = #.826 OH + #.522 HO2 + #.652 RO2C + #.522 CO + #.174 CO2 + #.432 GLY + #.568 MGLY + #.652 xRCO3 + #.652 xHCHO + #.652 yR6OOH + #872 XC	9.66e-18				60
BP48	AFG1 + HV = #1.023 HO2 + #.173 MEO2 + #.305 MECO3 + #.500 MACO3 + #.695 CO + #.195 GLY + #.305 MGLY + #.217 XC	Pl	hot Set= A	FG1		60,61
BP49	AFG2 + OH = #.217 MACO3 + #.723 RO2C + #.060 {RO2XC + zRNO3} + #.060 zRNO3 + #.521 xHO2 + #.201 xMECO3 + #.334 xCO + #.407 xRCHO + #.129 xMEK + #.107 xGLY + #.267 xMGLY + #.783 yR6OOH + #076 XC	7.40e-11				60
BP50	AFG2 + O3 = #.826 OH + #.522 HO2 + #.652 RO2C + #.522 CO + #.174 CO2 + #.432 GLY + #.568 MGLY + #.652 xRCO3 + #.652 xHCHO + #.652 yR6OOH + #872 XC	9.66e-18				60
BP51	AFG2 + HV = PROD2 + #-1 XC	Pl	hot Set= A	FG1		60,61
BP52	AFG3 + OH = #.206 MACO3 + #.733 RO2C + #.117 {RO2XC + zRNO3} + #.117 zRNO3 + #.561 xHO2 + #.117 xMECO3 + #.114 xCO + #.274 xGLY + #.153 xMGLY + #.019 xBACL + #.195 xAFG1 + #.195 xAFG2 + #.231 xIPRD + #.794 yR6OOH + #.236 XC	9.35e-11				62

Table A-2 (continued)

Label	Products [2]	Ra	Refs &			
Laber	Reaction and Products [a]	k(300)	А	Ea	В	Notes [c]
BP53	AFG3 + O3 = #.471 OH + #.554 HO2 + #.013 MECO3 + #.258 RO2C + #.007 {RO2XC + zRNO3} + #.007 zRNO3 + #.580 CO + #.190 CO2 + #.366 GLY + #.184 MGLY + #.350 AFG1 + #.350 AFG2 + #.139 AFG3 + #.003 MACR + #.004 MVK + #.003 IPRD + #.095 xHO2 + #.163 xRCO3 + #.163 xHCHO + #.095 xMGLY + #.264 yR6OOH + #617 XC	1.43e-17				62
soprene j	product species					
BP54	MACR + OH = #.5 MACO3 + #.5 {RO2C + xHO2} + #.416 xCO + #.084 xHCHO + #.416 xMEK + #.084 xMGLY + #.5 yROOH + #- 0.416 XC	2.84e-11	8.00e-12	-0.76		3,63
BP55	MACR + O3 = #.208 OH + #.108 HO2 + #.1 RO2C + #.45 CO + #.117 CO2 + #.1 HCHO + #.9 MGLY + #.333 HCOOH + #.1 xRCO3 + #.1 xHCHO + #.1 yROOH + #-0.1 XC	1.28e-18	1.40e-15	4.17		3,63
BP56	MACR + NO3 = #.5 {MACO3 + RO2C + HNO3 + xHO2 + xCO} + #.5 yROOH + #1.5 XC + #.5 XN	3.54e-15	1.50e-12	3.61		63,64
BP57	MACR + O3P = RCHO + XC	6.34e-12				1,63
BP58	MACR + HV = #.33 OH + #.67 HO2 + #.34 MECO3 + #.33 MACO3 + #.33 RO2C + #.67 CO + #.34 HCHO + #.33 xMECO3 + #.33 xHCHO + #.33 yROOH	Pho	ot Set= MA	CR-06		3,63,65
BP59	MVK + OH = #.975 RO2C + #.025 {RO2XC + zRNO3} + #.3 xHO2 + #.675 xMECO3 + #.3 xHCHO + #.675 xRCHO + #.3 xMGLY + yROOH + #-0.725 XC	1.99e-11	2.60e-12	-1.21		3,63
BP60	MVK + O3 = #.164 OH + #.064 HO2 + #.05 {RO2C + xHO2} + #.475 CO + #.124 CO2 + #.05 HCHO + #.95 MGLY + #.351 HCOOH + #.05 xRCO3 + #.05 xHCHO + #.05 yROOH + #-0.05 XC	5.36e-18	8.50e-16	3.02		3,63
BP61	MVK + NO3 = #4 XC + XN		(Slow)			1,63
BP62	MVK + O3P = #.45 RCHO + #.55 MEK + #.45 XC	4.32e-12	, , , , , , , , , , , , , , , , , , ,			1,63
BP63	MVK + HV = #.4 MEO2 + #.6 CO + #.6 PROD2 + #.4 MACO3 + #-2.2 XC	Ph	ot Set= MV	′K-06		3,66

Table A-2 (continued)

Label	Reaction and Products [a]	Rate	Refs &		
Laber	Reaction and Froducts [a]	k(300)	А	Ea B	Notes [c]
BP64	IPRD + OH = #.289 MACO3 + #.67 {RO2C + xHO2} + #.041 {RO2XC + zRNO3} + #.336 xCO + #.055 xHCHO + #.129 xCCHO + #.013 xRCHO + #.15 xMEK + #.332 xPROD2 + #.15 xGLY + #.174 xMGLY + #-0.504 XC + #.711 yR6OOH	6.19e-11			1,63
BP65	IPRD + O3 = #.285 OH + #.4 HO2 + #.048 {RO2C + xRCO3} + #.498 CO + #.14 CO2 + #.124 HCHO + #.21 MEK + #.023 GLY + #.742 MGLY + #.1 HCOOH + #.372 RCOOH + #.047 xCCHO + #.001 xHCHO + #.048 yR6OOH + #329 XC	4.18e-18			1,63
BP66	IPRD + NO3 = #.15 {MACO3 + HNO3} + #.799 {RO2C + xHO2} + #.051 {RO2XC + zRNO3} + #.572 xCO + #.227 xHCHO + #.218 xRCHO + #.008 xMGLY + #.572 xRNO3 + #.85 yR6OOH + #.278 XN + #815 XC	1.00e-13			1,63
BP67	IPRD + HV = #1.233 HO2 + #.467 MECO3 + #.3 RCO3 + #1.233 CO + #.3 HCHO + #.467 CCHO + #.233 MEK + #233 XC	Phot	Set= MA	CR-06	63,67
Lumped	Parameter Organic Products				
BP68	PROD2 + OH = #.472 HO2 + #.473 RO2C + #.070 RO2XC + #.070 zRNO3 + #.002 HCHO + #.001 CCHO + #.143 RCHO + #.329 PROD2 + #.379 xHO2 + #.029 xMECO3 + #.049 xRCO3 + #.211 xHCHO + #.083 xCCHO + #.402 xRCHO + #.115 xMEK + #.007 xPROD2 + #.528 yR6OOH + #.883 XC	1.55e-11			68
BP69	PROD2 + HV = #.400 MECO3 + #.600 RCO3 + #1.590 RO2C + #.086 RO2XC + #.086 zRNO3 + #.914 xHO2 + #.303 xHCHO + #.163 xCCHO + #.780 xRCHO + yR6OOH + #085 XC	Phot Set=	MEK-06,	qy= 4.86e-3	68,69
BP70	RNO3 + OH = #.019 NO2 + #.189 HO2 + #.976 RO2C + #.175 RO2XC + #.175 zRNO3 + #.001 RCHO + #.010 MEK + #.007 PROD2 + #.189 RNO3 + #.312 xNO2 + #.305 xHO2 + #.011 xHCHO + #.428 xCCHO + #.036 xRCHO + #.004 xACET + #.170 xMEK + #.030 xPROD2 + #.305 xRNO3 + #.792 yR6OOH + #.175 XN + #.054 XC	7.20e-12			70

Table A-2 (continued)

Label	Reaction and Products [a]	Rate Parameters [b]				Refs &	
Laber		k(300)	А	Ea	В	Notes [c]	
BP71	RNO3 + HV = NO2 + #.344 HO2 + #.721 RO2C + #.102 RO2XC + #.102 zRNO3 + #.074 HCHO + #.214 CCHO + #.074 RCHO + #.124 MEK + #.190 PROD2 + #.554 xHO2 + #.061 xHCHO + #.230 xCCHO + #.063 xRCHO + #.008 xACET + #.083 xMEK + #.261 xPROD2 + #.656 yR6OOH + #.396 XC		Set= IC	30NO2		70,71	
Steady-St	ate Peroxy Radical operators (for formation of o	rganic produc	t species	5)			
PO01	xHCHO = HCHO	k is variable	-	·	0	31	
PO02	xHCHO = XC	k is variable	•			31	
PO03	xCCHO = CCHO	k is variable	paramet	er: RO2R	0	31	
PO04	xCCHO = #2 XC	k is variable	paramet	er: RO2X	RO	31	
PO05	xRCHO = RCHO	k is variable	paramet	er: RO2R	0	31	
PO06	xRCHO = #3 XC	k is variable	paramet	er: RO2X	RO	31	
PO07	xACET = ACET	k is variable	paramet	er: RO2R	0	31	
PO08	xACET = #3 XC	k is variable	paramet	er: RO2X	RO	31	
PO09	xMEK = MEK	k is variable	paramet	er: RO2R	0	31	
PO10	xMEK = #4 XC	k is variable	paramet	er: RO2X	RO	31	
PO11	xPROD2 = PROD2	k is variable	paramet	er: RO2R	0	31	
PO12	xPROD2 = #6 XC	k is variable	paramet	er: RO2X	RO	31	
PO13	xGLY = GLY	k is variable	paramet	er: RO2R	0	31	
PO14	xGLY = #2 XC	k is variable	paramet	er: RO2X	RO	31	
PO15	xMGLY = MGLY	k is variable	paramet	er: RO2R	0	31	
PO16	xMGLY = #3 XC	k is variable	paramet	er: RO2X	RO	31	
PO17	xBACL = BACL	k is variable	paramet	er: RO2R	0	31	
PO18	xBACL = #4 XC	k is variable	paramet	er: RO2X	RO	31	
PO19	xBALD = BALD	k is variable	paramet	er: RO2R	0	31	
PO20	xBALD = #7 XC	k is variable	•			31	
PO21	xAFG1 = AFG1	k is variable	•			31	
PO22	xAFG1 = #5 XC	k is variable	•			31	
PO23	xAFG2 = AFG2	k is variable	-			31	
PO24	xAFG2 = #5 XC	k is variable	-			31	
PO25	xAFG3 = AFG3	k is variable	-			31	
PO26	xAFG3 = #7 XC	k is variable	•			31	
PO27	xMACR = MACR	k is variable				31	
PO28	xMACR = #4 XC	k is variable	-			31	
PO29	xMVK = MVK	k is variable	-			31	
PO30	xMVK = #4 XC	k is variable	•			31	
PO31	xIPRD = IPRD	k is variable	paramet	er: RO2R	0	31	

Table A-2 (continued)

T -1 -1	Deservision and Due deservision	Ra	te Paramete	ers [b]		Refs &
Label	Reaction and Products [a]	k(300)	А	Ea	В	Notes [c]
PO32	xIPRD = #5 XC	k is variabl	e parameter	r: RO2X	KRO	31
PO33	xRNO3 = RNO3	k is variabl	e parameter	r: RO2F	RO	31
PO34	xRNO3 = #6 XC + XN	k is variabl	e parameter	r: RO2X	KRO	31
PO35	xHCOOH = HCOOH	k is variabl	e parameter	r: RO2F	RO	31
PO36	xHCOOH = XC	k is variabl	e parameter	r: RO2X	KRO	31
PO37	xCCOOH = CCOOH	k is variabl	e parameter	r: RO2F	RO	31
PO38	xCCOOH = #2 XC	k is variabl	e parameter	r: RO23	KRO	31
PO39	xRCOOH = RCOOH	k is variabl	e parameter	r: RO2F	RO	31
PO40	xRCOOH = #3 XC	k is variabl	e parameter	r: RO2X	KRO	31
PO41	zRNO3 = RNO3 + #-1 XN	k is variabl	e parameter	r: RO2N	NO	72
PO42	zRNO3 = PROD2 + HO2	k is variabl	e parameter	r: RO22	2NN	72
PO43	zRNO3 = #6 XC	k is variabl	e parameter	r: RO23	KRO	72
PO44	yROOH = ROOH + #-3 XC	k is variabl	e parameter	r: RO2H	HO2	73
PO45	yROOH = MEK + #-4 XC	k is variabl	e parameter	r: RO2F	RO2M	73
PO46	yROOH =	k is variabl	e parameter	r: RO2F	RO	73
PO47	yR6OOH = R6OOH + #-6 XC	k is variabl	e parameter	r: RO2H	HO2	73
PO48	yR6OOH = PROD2 + #-6 XC	k is variabl	e parameter	r: RO2F	RO2M	73
PO49	yR6OOH =	k is variabl	e parameter	r: RO2F	RO	73
PO50	yRAOOH = RAOOH + #-8 XC	k is variabl	e parameter	r: RO2I	HO2	73
PO51	yRAOOH = PROD2 + #-6 XC	k is variabl	e parameter	r: RO2F	RO2M	73
PO52	yRAOOH =	k is variabl	e parameter	r: RO2F	RO	73
Explicitly	Represented Primary Organics					
BE01	CH4 + OH = H2O + MEO2	6.62e-15	1.85e-12	3.36		1,57
BE02	ETHENE + OH = RO2C + xHO2 + #1.61 xHCHO + #.195 xCCHO + yROOH	8.15e-12	Falloff, F=	=0.60, N	=1.00	2,74
	ý	0:	1.00e-28	0.00	-4.50	
		inf:	8.80e-12	0.00	-0.85	
BE03	ETHENE + O3 = #.16 OH + #.16 HO2 + #.51 CO + #.12 CO2 + HCHO + #.37 HCOOH	1.68e-18	9.14e-15	5.13		57,75
BE04	ETHENE + NO3 = RO2C + xHO2 + xRCHO + yROOH + #-1 XC + XN	2.24e-16	3.30e-12	5.72	2.00	3,74
BE05	ETHENE + O3P = #.8 HO2 + #.51 MEO2 + #.29 RO2C + #.51 CO + #.1 CCHO + #.29 xHO2 + #.278 xCO + #.278 xHCHO + #.012 xGLY + #.29 yROOH + #.2 XC	7.43e-13	1.07e-11	1.59		57,76
BE06	ISOPRENE + OH = #.986 RO2C + #.093 {RO2XC + zRNO3} + #.907 xHO2 + #.624 xHCHO + #.23 xMACR + #.32 xMVK + #.357 xIPRD + yR6OOH + #-0.167 XC	9.96e-11	2.54e-11	-0.81		1,63,77

Table A-2 (continued)

Labal	Departian and Draduate [a]	Ra	te Paramete	rs [b]	Refs &
Label	Reaction and Products [a]	k(300)	А	Ea B	Notes [c]
BE07	ISOPRENE + O3 = #.266 OH + #.066 HO2 + #.192 RO2C + #.008 {RO2XC + zRNO3} + #.275 CO + #.122 CO2 + #.4 HCHO + #.1 PROD2 + #.39 MACR + #.16 MVK + #.15 IPRD + #.204 HCOOH + #.192 {xMACO3 + xHCHO} + #.2 yR6OOH + #-0.559 XC	1.34e-17	7.86e-15	3.80	1,63
BE08	ISOPRENE + NO3 = #.936 RO2C + #.064 {RO2XC + zRNO3} + #.749 xHO2 + #.187 xNO2 + #.936 xIPRD + yR6OOH + #-0.064 XC + #.813 XN	6.81e-13	3.03e-12	0.89	1,63
BE09	ISOPRENE + O3P = #.25 MEO2 + #.24 RO2C + #.01 {RO2XC + zRNO3} + #.75 PROD2 + #.24 xMACO3 + #.24 xHCHO + #.25 yR6OOH + #-1.01 XC	3.50e-11			63,77
BE10	ACETYLEN + OH = #.7 OH + #.3 HO2 + #.3 CO + #.7 GLY + #.3 HCOOH	7.56e-13	Falloff, F=	0.60, N=1.0	0 2,79,78
BE11	ACETYLEN + O3 = #.5 OH + #1.5 HO2 + #1.5 CO + #.5 CO2	1.16e-20	1.00e-14	8.15	2,79,80
BE12	BENZENE + OH = #.116 OH + #.29 {RO2C + xHO2} + #.024 {RO2XC + zRNO3} + #.57 {HO2 + CRES} + #.116 AFG3 + #.290 xGLY + #.029 xAFG1 + #.261 xAFG2 + #.314 yRAOOH + #976 XC	1.22e-12	2.33e-12	0.38	81

- [a] Format of reaction listing: "=" separates reactants from products; "#number" indicates stoichiometric coefficient, "#coefficient {product list}" means that the stoichiometric coefficient is applied to all the products listed.
- [b] Except as indicated, the rate constants are given by  $k(T) = A \cdot (T/300)^B \cdot e^{-Ea/RT}$ , where the units of k and A are cm³ molec⁻¹ s⁻¹, Ea are kcal mol⁻¹, T is °K, and R=0.0019872 kcal mol⁻¹ deg⁻¹. The following special rate constant expressions are used:

<u>Phot Set = name</u>: The absorption cross sections and (if applicable) quantum yields for the photolysis reaction are given in Table A-3, where "*name*" indicates the photolysis set used. If a "qy=*number*" notation is given, the number given is the overall quantum yield, which is assumed to be wavelength independent.

- <u>Falloff</u>: The rate constant as a function of temperature and pressure is calculated using  $k(T,M) = {k0(T) \cdot [M]/[1 + k0(T) \cdot [M]/kinf(T)]} \cdot F^{Z}$ , where  $Z = {1 + [log10 \{k0(T) \cdot [M])/kinf(T)\}/N]^{2}}^{-1}$ , [M] is the total pressure in molecules cm⁻³, F and N are as indicated on the table, and the temperature dependences of k0 and kinf are as indicated on the table.
- k = k0+k3M(1+k3M/k2): The rate constant as a function of temperature and pressure is calculated using  $k(T,M) = k0(T) + k3(T) \cdot [M] \cdot (1 + k3(T) \cdot [M]/k2(T))$ , where [M] is the total bath gas (air) concentration in molecules cm-3, and the temperature dependences for k0, k2 and k3 are as indicated on the table.

 $\underline{k = k1 + k2 [M]}$ : The rate constant as a function of temperature and pressure is calculated using  $k(T,M) = k1(T) + k2(T) \cdot [M]$ , where [M] is the total bath gas (air) concentration in molecules cm-3, and the temperature dependences for k1, and k2 are as indicated on the table.

Same K as Rxn xx: Uses the same rate constant as the reaction in the base mechanism with the same label.

- [c] Footnotes documenting sources of rate constants and mechanisms are as follows.
  - 1 Same as used or assumed in the SAPRC-99 mechanism (Carter, 2000a).
  - 2 Rate constant or absorption coefficients and quantum yields based on NASA (2006) recommendation. Mechanism is also as recommended unless indicated by other footnotes.
  - 3 Rate constant or absorption coefficients and quantum yields based on IUPAC (2006) recommendation. Mechanism is also as recommended unless indicated by other footnotes.
  - 4 Absorption cross sections and quantum yields as recommended for 294-298K. This gives an 8% higher NO₂ photolysis rate for direct overhead sunlight than the action spectrum used in SAPRC-99. Note that the net effect is to decrease rate constants for all other photolysis reactions by the same amount in environmental chamber simulations.
  - 5 Separate recommendations are made for reactions with  $O_2$  and  $N_2$ . Rate parameters used are derived to fit those calculated for a mixture of 20.95% O2 and 69.05%  $N_2$  over the temperature range of 250 350° K.
  - 6 See also Wahner et al (1998).
  - 7 Absorption cross sections recommended by NASA (2006) used, which are generally consistent with the IUPAC (2006) recommendations. The quantum yields for O¹D formation are from the IUPAC (2006) recommendation; the NASA (2006) recommendations are consistent with these at the <306 and 329-340 nm range, but the parameterization for deriving quantum yields between these ranges did not give reasonable values. The quantum yield for O1D production is assumed to be zero in the high wavelength ration (wavelength > 390 nm. The O³P quantum yields in the low wavelength regions are derived from the O¹D quantum yields are assumed to be unity in the high wavelength region.
  - 8 NASA (2006) absorption cross sections used, which give much greater resolution than those recommended by IUPAC (2005). IUPAC data sheet recommends assuming unit quantum yield for NO + OH formation throughout the relevant wavelength range. The absorption cross sections are essentially the same as used in SAPRC-99, but SAPRC-99 has some formation of NO2 + H as well.
  - 9 Rate expression from Golden et al (2003) and NASA (2006) for the reaction forming HNO₃, using the NASA parameterization. The reaction forming HOONO is ignored, based on the assumption that it either decomposes or photolyzes back to the reactants. This expression is only slightly different than that given in the NASA (2003) recommendation, but gives a rate constant that is ~18% larger than that used in SAPRC-99 for ambient conditions.
  - 10 Absorption cross sections used in SAPRC-99 are essentially the same as the NASA (2006) and IUPAC (2005) recommendations, so are not changed. Unit quantum yields are assumed.
  - 11 Parameters derived to predict rate constants calculated from the temperature dependence expressions for the rate constants from the reverse reaction and the equilibrium constant as recommended by NASA (2006).
  - 12 Absorption cross sections from NASA (2006), and are essentially the same as used in SAPRC-99. Unit quantum yield assumed, as is also the case for SAPRC-99.
  - 13 Measurements of the branching ratios vary, so the mechanism is uncertain. The SAPRC-99 assignment is based on assuming the branching ratio is approximately in the middle of the

range given in various evaluations, which is 0.6 - 1.0 for the OH-forming channel.

- 14 Methoxy radicals formed in the reaction assumed to react primarily with O2, forming HO2 + formaldehyde.
- 15 Recommendations are given for the total rate constant and the temperature dependence of the two competing processes. The kinetic parameters are derived so the calculated rate constants for the reactions agree with those derived from the recommended total rate constant and rate constant ratio over the temperature range of 270 330 K.
- 16 Recommendations are given for total rate constant and the competing process only. The kinetic parameters for this process were adjusted to minimize the sum of squares difference in rate constants between the rate constants calculated using the difference between the recommended rate constants and the calculated value, over the temperature range 270 330 K.
- 17 The species RO2C and RO2XC are used to represent the effects of peroxy radical reactions on NO, NO₂, NO₃, HO₂, acyl peroxy radicals, and other peroxy radicals. RO2C is used to represent effects peroxy radicals that react with NO to form NO₂ (and the corresponding alkoxy radical, whose ultimate products re represented by separate xPROD species discussed below), while RO2XC represents effects of peroxy radicals that react with NO but do not form NO (i.e, to form organic nitrates that are represented by a separate zRNO3 species discussed below). Separate xPROD, yROOH, and zRNO3 species are used to represent the other radical and product species formed in peroxy radical reactions, which vary depending on the reactant and radicals formed. See separate footnotes given in conjunction with the reactions of these species, and the discussion in the text concerning the general method used to represent peroxy radical reactions.
- 18 Rate constants used for generic peroxy radicals are based on recommendations for ethyl peroxy. See SAPRC-99 mechanism documentation (Carter, 2000) for a discussion of these peroxy radical operators.
- 19 Peroxy + peroxy reactions are assumed to proceed 1/2 the time forming two alkoxy radicals + O2, and the other half of the time by H-shift disproportionation reactions.
- 20 Rate expression from Bridier et al (1991), based on both NASA (2006) and IUPAC (2006) recommendations. Note that althugh this was intended to be the source of the rate constant used in the SAPRC-99 mechanism (Carter, 2000a), it was incorrectly implemented using N=1 rather than N=1.61, as used by Brider et al (1991). This amounts to about an 11% difference in the rate constants calculated for 298K and 1 atm. total pressure, but does not affect the equilibrium constant.
- 21 The branching ratio is based on an average of the values cited by IUPAC (2006). A third channel forming OH + O2 + CH3CO2 is assumed not to be important, though the data do not completely rule this out (IUPAC, 2005). Peroxyacetic acid (the co-product with O2) is represented by acetic acid to avoid the necessity of adding a new species in the mechanism for this reaction.
- 22 No recommendations available for this rate constant. Use the same rate constant as used for generic peroxy + NO₃ reactions.
- 23 No recommendations available concerning the branching ratio. We assume that the major route is analogous to the route recommended to occur 90% of the time in the case of reaction with methyl peroxy.
- Estimated assuming that the ratio of the rate constant ratio for the reaction with NO₂ relative to reaction with NO is the same as for acetyl peroxy radicals at the high pressure limit. Temperature dependence parameters derived to fit rate constants calculated using  $k(RCO3+NO) \times kinf(CCO3+NO_2)/k(CCO3+NO)$  over the temperature range 270-330 K.

- 25 The high pressure limit for the recommended PPN decomposition rate expression is used. This is to be consistent with the assumption that the formation reaction is at the high pressure limit, and also because this model species is used to represent higher PAN analogues in addition to PPN. The recommended rate expression for PPN gives a 1 atm rate constant that is about 90% the high pressure limit.
- 26 Rate constants used for generic acyl peroxy radicals and generic higher PAN analogues based on those for  $R=C_2H_5$ . See SAPRC-99 documentation (Carter, 2000).
- 27 Reaction is assumed to be analogous to that for MECO3. Where applicable, the peroxy acid is represented by the corresponding acid to avoid adding a separate species to the mechanism to represent these products.
- 28 Rate constant expression based on the data of Kirchner et al (1992).
- 29 Rate parameters from Roberts and Bertman (1992), as used by Carter and Atkinson (1996).
- 30 This is added to avoid problems in the (generally unlikely) conditions where phenoxy radicals are formed when concentrations of both NO₂ and HO₂ are low. The rate constant used is that used in the SAPRC-99 mechanism, which is arbitrary and is such that this process becomes significant only if  $[NO_2] < -3x10-6$  ppm and  $[HO_2] < 1x10^{-5}$  ppm. The likely process is reaction with some VOC forming phenol and radicals, with the latter represented by RO2R.
- 31 The xPROD chemical operator species are used to represent the formation of radicals and products from alkoxy radicals formed in the reactions of peroxy radicals with NO, NO₃, and other peroxy radicals. These products are not formed when peroxy radicals react with HO₂ and acyl peroxy radicals, since those reactions are assumed not form alkoxy radicals, but instead form hydroperoxides or H-shift disproportion products that are represented by separate yROOH chemical operator species, discussed in a separate footnote. The reactions of peroxy radicals with other peroxy radicals are assumed to form alkoxy radicals 50% of the time, so the products from alkoxy radical reactions are represented as being formed in 50% yields in these reactions. The consumption and products formed from these species can be represented in several ways. The most straightforward method is to include a reaction for each of the types of peroxy radical reactions, as follows:

 $xPROD + NO \rightarrow NO + PROD$   $xPROD + HO2 \rightarrow HO2$   $xPROD + NO3 \rightarrow NO3 + PROD$   $xPROD + MECO3 \rightarrow MECO3$  (& similar reactions for RCO3, BZCO3, and MACO3) PROD + PO2C = PO2C + 1/2 PROD (6 = i = i = i = c = pO2VC)

xPROD + RO2C  $\rightarrow$  RO2C + 1/2 PROD (& a similar reaction for RO2XC)

where "PROD" represents the product species for the operator (e.g, HO2 for xHO2). The rate constants for these reactions should be the same as the rate constant for the corresponding reactions of RO2C or RO2XC. This is a somewhat cumbersome method because it requires 9 reactions for each of the many xPROD species. An alternative method, implemented in this table, uses the coefficient "RO2RO" to determine the rate of formation of the product species and "RO2XRO" to represent processes where the product is not formed. These are calculated as follows, where the k(RO2+...)'s refer to the rate constants for the reactions of RO2C or RO2XC with the indicated reactant.

 $RO2RO = k(RO2+NO)[NO] + k(RO2+NO3)[NO3] + 0.5 k(RO2+MEO2)[MEO2] + 0.5 k(RO2+RO2){[RO2C]+[RO2XC]}$ 

RO2XRO = k(RO2+HO2)[HO2] + k(RO2+MECO3){[MECO3]+[RCO3]+[BZCO3]+ [MACO3]) + 0.5 k(RO2+MEO2)[MEO2] + 0.5 k(RO2+RO2){[RO2C]+ [RO2XC]) The steady state approximation <u>must</u> be used for these operators when this representation is used, and the operators must not be allowed to be diluted or transported.

- 32 The 298K rate constant is as estimated by IUPAC (2006). The temperature dependence used in the SAPRC-99 mechanism is consistent with this, so is retained here.
- 34 Mechanism of propionaldehde used for RCHO. IUPAC (2006) recommendation used for total rate constant. No useful recommendation given for mechanism.
- 33 Mechanism based on estimated relative rates of reactions at various positions and estimated rate constants or rate constant ratios for reactions of the various radicals formed, derived using current SAPRC mechanism generation system. For this reaction the generated mechanism should be essentially the same as the version developed with the SAPRC-99 mechanism (Carter, 2000a).
- 35 The absorption cross sections recommended by IUPAC (2006) are the same as used in the SAPRC-99 mechanism. There is a discrepancy in the quantum yields at higher wavelengths from recent measurements from Chen and Ziu (2001), which indicate no falloff at the higher wavelengths, and earlier measurements from Heicklen et al (1986) that indicated a falloff in quantum yields and was the basis of previous recommendation and the propionaldehyde photolysis rates used in the SAPRC-99 mechanism (Carter, 2000a). IUPAC (2006) and NASA (2006) make no recommendations in this regard. We assume that the earlier values are more representative of atmospheric conditions because they were based on measurements made in air while the more recent measurements were in N₂, and the possibility that the falloff could be due to quenching by O₂, and because the photolysis rates obtained are more consistent with those measured in the Euphore chamber (Wirtz et al, 1999). Therefore, the earlier quantum yields, as used in the SAPRC-99 mechanism, are retained.
- 36 298K rate constant is that recommended by IUPAC (2006) for propionaldehyde. Temperature dependence estimated by assuming this reaction has same A factor as reaction of NO₃ with acetaldehyde.
- 37 Temperature-dependent parameters derived to give best fits to the IUPAC (2006)recommended temperature dependence expression for the temperature range 270-330 K. These parameters give a good estimate of the recommended rate constant at  $\sim$ 300° K, but underestimate the recommended rate constants by about 2% at both ends of this temperature range.
- 38 Absorption cross sections are for T=298°K. Quantum yields are calculated for 1 atm and  $T=298^{\circ}K$  using the complex expression recommended by IUPAC (2006) and NASA (2006). Separate recommendations are given for temperature, pressure, and wavelength-dependent quantum yields for formation of CO and formation of CH₃CO, and the calculated fraction of the CO formation process relative to total fragmentation to radicals ranges from 35% to 52% for zenith angle of 0 to 80, respectively. The ratios for the indoor light sources used in the chamber experiments used for evaluating the mechanism are in this range. Rather than have two separate photolysis processes in the mechanism, a wavelength-independent ratio of 48% is assumed, which represents the weighed average of these values. However, using the quantum yields derived in this way gives photolysis rates that are about 1.6 times higher than used in SAPRC-99 and significantly overpredicts reactivity in acetone incremental reactivity experiments. In order to remove this bias, it is necessary to reduce the photolysis rates by about a factor of 2, i.e., assume the quantum yields are 1/2 the values derived using the recommended method. This inconsistency between the laboratory data and the chamber experiments need to be evaluated. However, the quantum yields that give the better fits to the chamber data are used because they are a better approximation of atmospheric conditions.
- 39 Absorption cross sections from IUPAC (2006) recommendation, but are essentially the same

as used in SAPRC-99. The IUPAC (2006)-recommended overall quantum yield is 0.24 (with no recommendation given for wavelength dependence of quantum yields), but this results in a bias towards overpredicting reactivity in MEK incremental reactivity experiments. The data are better fit using an overall quantum yield of 0.175, which is slightly higher than the 0.15 value used in the SAPRC-99 mechanism, based on simulations of the same experiments.

- 40 The reaction would involve the eventual formation of  $HO_2 + CO_2$  regardless of which hydrogen were abstracted in the initial reaction.
- 41 Branching ratio used for formation of  $\cdot$ CH₂OOH vs. CH₃OO $\cdot$  is as recommended by IUPAC (2005).  $\cdot$ CH₂OOH is assumed to rapidly decompose to formaldehyde + OH.
- 43 Mechanism for ROOH based on estimated reactions for n-propyl hydroperoxide. Photolysis and rate of reaction of OH at OOH assumed to occur at same rate as for methyl hydroperoxide.
- 42 Mechanism generation system updated to predict IUPAC (2006) recommended rate constant and branching ratio for the reaction of OH with methyl hydroperoxide. The generated mechanism for n-propyl hydroperoxide incorporates the substituent effects for the -OOH group derived from this rate constant and branching ratio.
- 44 Mechanism for R6OOH based on estimated reactions for 3-hexyl hydroperoxide. Photolysis and rate of reaction of OH at OOH assumed to occur at same rate as for methyl hydroperoxide.
- 45 Mechanism for RAOOH is based on estimated reactions of two isomers expected to be formed in the m-xylene system. Mechanism derived using the mechanism generation system based on estimated reactions at various positions, and assumptions for the major process for some alkoxy radical reactions that could not be estimated using the current system. Photolysis and rates of reaction of OH at OOH assumed to occur at the smae rate as for methyl hydroperoxide.
- 46 Absorption cross sections used are those given by Volkamer et al (2005), which supercede the values of Plum et al (1983) used in previous recommendations. For wavelengths up to 350 nm, the quantum yields for radical production are based on those of Zhu et al (1996), which are consistent with the data of Langford and Moore (1984). The quantum yields for formaldehyde +  $H_2$  production are derived based on assuming a total quantum yields as a function of wavelength are derived to give photolysis rates, relative to those for NO₂, that are consistent with the data of Klotz et al (2000) based on assuming solar spectral distributions with zenith angles between 0 and 40 degrees, and that are also consistent with the formaldehyde yields, relative to total photolysis, of 13%, as given by Plum et al (1983). In both cases, the quantum yield is assumed to decline exponentially as a function of wavelength below 350 nm, with the decay rate adjusted to give the photolysis rate consistent with the data referenced above.
- 47 Mechanism based on branching ratios for subsequent reactions of the radicals formed as given by IUPAC (2005) for 1 atm air at 298°K.
- 48 No data available for the kinetics of this reaction. Rate parameters used in SAPRC-99 used. See Carter (2000) for method used to estimte rate constant. HCO(CO)OO. and RCO(CO)OO are represented by the lumped higher acyl peroxy species RCO3.
- 49 Recommended cross sections are essentially the same as used in SAPRC-99. Quantum yields calculated using the temperature- and wavelength-dependence expression recommended by IUPAC (2005) for 760 torr  $N_2$  give an overall photolysis rate, relative to  $NO_2$ , for ambient photolysis which are lower than those reported by Klotz et al (2003) for the Euphore outdoor chamber. However, if the quantum yields are calculated for a pressure of 472 torr, the

calculated photolysis rate relative to  $NO_2$  for ambient conditions agree with the data of Klotz et al (2003). Therefore, this adjustment is adopted for the quantum yields used for this mechanism.

- 50 The evaluations give no recommendations for the photolysis of biacetyl. The absorption cross sections used are those from Plum et al (1983), as used in the SAPRC-99 mechanism. Quantum yields calculated using the IUPAC (2006)-recommended expression for the pressure and wavelength-dependence quantum yields for methyl glyoxal, but with the effective pressure adjusted so the photolysis rate, relative to that for NO₂, under ambient conditions is consistent with that measured by Klotz et al (2000) in the Euphore outdoor chamber.
- 51 "CRES' is used to represent phenol and cresols. (Phenol was represented separately in SAPRC-99 but is lumped with cresols in this mechanism because the lumping had no significant effect on model simulations and the mechanisms of both are highly uncertain and approximate.) Available data (Berndt and Boge, 2003 and Olariu et al 2002) indicate that dihydroxy phenol or cresol formation occurs ~60-80% of the time, and kinetic data cited by Berndt and Boge (2003) suggest that in the case of phenol under atmospheric conditions OH addition occurs  $\sim$ 75-80% of the time, with phenoxy formation occurring the remainder of the time. This suggests that dihydroxybenzene formation (with HO₂ as the co-product) is the major fate of the OH addition reaction. However, this mechanism cannot simulate results of the cresol -  $NO_x$  air chamber experiments. In order to simulate the reactivity in those experiments, it is necessary to assume additional NO to  $NO_2$  conversions occur, and it is also necessary to some photoreactive product, such as methyl glyoxal, is also formed. In view of the inconsistency between chamber and laboratory data concerning this reaction, we retain the parameterization used in the SAPRC-99 mechanism (Carter, 2000), which was found to perform the best in simulating the chamber data, after some minor adjustments to optimize fits to the data with the current mechanism. This is consistent with the laboratory data in assuming  $\sim 20\%$  phenoxy radical formation, but does not appear to be consistent with other laboratory data in assuming an additional NO to  $NO_2$  conversion is occurring. The photoreactive product(s) are represented by methyl glyoxal, which gives reasonable simulations of the observed PAN yields in the cresol experiments (Carter, 2000).
- 52 Rate constant expression as recommended by Calvert et al (2002) for o-cresol.
- 53 Rate constant is in the range cited by Barnes (2006) for various nitrocresols. Reaction is assumed to occur via abstraction of H from OH, analogous to pathway in the phenol and cresol + OH reactions that occur with similar rates.
- 54 Photolyis rate forming HONO, relative to the photolysis rate of NO₂, based on the data of Bejan et al (2006) for 2-nitrophenol and various methyl substituted 2-nitrophenols. The coproducts are unknown, and are assumed to go mainly into the particle phase and its gas-phase reactivity is assumed not to be significant. Loss by other photolysis processes might be significant, but are ignored.
- 55 Nitrophenols were found to have lifetimes relative to photolysis in the Euphore chamber of 1-2 hours (Barnes, private communication, 2007). A photolysis rate relative to  $NO_2$  of 0.015 corresponds approximately to this range. The products formed are unknown, but based on the data of Bejan et al (2006) it is apparent that  $NO_2$  formation is not important and that HONO formation represents only about 10% of this process. We assume that the products are unreactive.
- 56 As with SAPRC-99, is is assumed that all the reaction is at the -CHO group, and that addition to the ring is negligible.
- 57 Rate constant is as recommended or tabulated by Atkinson and Arey (2003).
- 58 Absorption cross sections recommended by Calvert et al (2002). Overall quantum yield based

on that of SAPRC-99 mechanism, which was adjusted to approximately fit the rate of consumption of benzaldehyde measured in chamber experiments. However, the new absorption cross sections result in a  $\sim 17\%$  decrease in the solar photolysis rate for benzaldehyde, so the overall quantum yield is adjusted upward by the same factor to yield the same overall photodecomposition rate. The mechanism is the same as in SAPRC-99, which is based on the fact that the products are unknown but are apparently unreactive, and not benzene.

- 59 The 298°K rate constant recommended by Atkinson (1994). Temperature dependence estimated by assuming the reaction has the same A factor as the reaction of  $NO_3$  with acetaldehyde. This gives the same 298°K rate constant but a slightly different temperature dependence than used in SAPRC-99.
- 60 AFG1 and AFG2 are used to represent the photoreactive monounsaturated dialdehyde or aldekyde-ketone aromatic ring fragmentation products. Their mechanistic parameters are based on those for 2-butene 1,4-dial (BUTEDIAL, 10%), 2-methyl-2-butene-1,4-dial (2MBUTDAL, 21%), 4-oxo-2-petenal (4OX2PEAL, 37%), and 2-methyl-4-oxo-2-pentenal (2M4OX2PA, 32%). The action spectrum for the photolysis reactions of both species is also based on weighted averages of action spectra assigned to those species. The weighting factors used for each are based on the relative yields monounsaturated dialdehydes or aldehyde-ketones estimated for toluene and the di- and tri-methylbenzene isomers (shown on Table 12, below), each weighed equally, with 2,3-dimethyl-2-butene-1,4-dial represented by 2MBUTDAL, and 3-methyl-4-oxo-2-penetnal and 2,3-dimethyl-4-oxo-2-pentenal represented by 2M4OX2PA. AFG1 is used to represent those compounds (or portions of the mechanisms) that photolyze to form radicals, while AFG2 is used to represent those which photolyze to form non-radical products, and each have the same OH and O₃ mechanism and overall action spectrum.
- 61 The mechanisms for the radical formation photolysis for AFG1 is based on that derived for the radical formation photolysis of the species used to derive the mechanistic parameters for the OH and  $O_3$  reactions. The stable species formed in the photolysis of AFG2 are represented by PROD2.
- 62 AFG3 is used to represent the diunsaturated dicarbonyl products and also the monounsaturted diketone aromatic ring fragmentation products, which are assumed to have relatively low photoreactivity. There mechanisms are based on those derived for the diunsaturated dicarbonyl products 3-methyl 2,4-hexene-1,6-dial (U2DALD, 54%), 6-oxo-2,4-heptadienal (U2ALDKET, 66%), and 3,5-octadien-2,7-dione (U2DKET, 6%). The weighting factors used are based on estimated dicarbonyls for toluene and the di- and tri-methylbenzene isomers (shown on Table 12, below), each weighed equally, with U2DALD representing all dialdehydes, U2ALDKET representing aldehyde-ketones, and U2DKET representing the diketones. Although this model species is also used to represent the monounsaturated diketone products, which are also assumed to be relatively unphotoreactive, they are formed by only a few isomers and their parameters are not used to derive those used for AFG3. (Representing them explicitly does not yield significantly improved simulations of p-xylene, and 1,2,4-trimethylbenzene, the only compounds with chamber data where such products are predicted to be formed.)
- 63 Except as indicated in other footnotes, the mechanism is as given by Carter (1996), based on the detailed mechanism of Carter and Atkinson (1996). (The rate constant and mechanism is unchanged from SAPRC-99 if footnote "1" is also given).
- 64 IUPAC (2006) recommendation of rate constant at 298°K used. Temperature dependence is estimated using the estimated A factor given used in the SAPRC-99 mechanism, based on the estimate of Carter and Atkinson (1996).

- 65 Absorption cross sections recommended by IUPAC (2006) used. No recommendations given for quantum yield. The quantum yields were derived using the pressure and wavelengthdependent expression given by IUPAC (2006) for MVK, with the total pressure adjusted so that the radical forming photolysis rates for the chamber experiments are the same as those derived by Carter and Atkinson (1996) to fit the chamber experiments with methacrolein.
- 66 Absorption cross sections recommended by IUPAC (2006) used. IUPAC (2006) also gives recommendations for quantum yields for total photodecomposition as a function of wavelength and pressure, and recommend assuming 60% forms propene + CO and the remainder involves radical formation. However, this recommendation gives photolysis rates for radical formation that are significantly higher than those found to fit chamber data for MVK (Carter and Atkinson, 1996). Using an effective pressure of 5 atmospheres gives radical formation photolysis that is consistent with modeling the chamber data, and is used in this mechanism. This is not inconsistent with the IUPAC (2006) recommendations because they stated that their recommended quantum yields should be considered to be upper limits. It is assumed that the radical formation process involves formation of  $CH_3 + CH_2=CHCO$ , as was assumed in the SAPRC-99 mechanism.
- 67 Consistent with the assumption in the SAPRC-99 mechanism, all species represented by ISOPROD are assumed to have the same action spectrum for photolysis as used for acrolein. As indicated in the footnotes for the methacrolein photolysis reaction, some modifications were made to the methacrolein action spectrum but the photolysis rates for conditions of chamber experiments are essentially the same as used in SAPRC-99. The other aspects of this reaction are not changed.
- 68 PROD2 is used to represent the more reactive non-aldehyde organic products formed in the photooxidations of various VOCs. As with SAPRC-99, its mechanism is based on those derived for representative product compounds that are represented by PROD2, which were chosen to be CH₃C(O)CH₂CH₂CH₂OH, CH₃C(O)CH₂CH₂CH₂OH, CH₃C(O)CH₂CH₂CH₂OH, CH₃CH₂C(O)CH₂-CH₂CH(CH₃)OH, CH₃CH₂C(O)CH₂CH₂CH(OH)CH₂CH₃, and CH₃CH₂CH₂CH(OH)CH₂-CH₂C(O)CH₂CH₃ (Carter, 2000a). The rate constants and mechanisms for these compounds (designated PROD2-1 through 5, respectively) were derived using the mechanism generation system, and are given in Table B-4 in Appendix B. The mechanisms for PROD2 were derived by weighing those for each of these representative compounds equally.
- 69 Absorption cross sections for methyl ethyl ketone used for general ketone photolysis, with quantum yields declining monotonically with carbon number (see discussion of general ketone photolysis elsewhere in this report). Overall quantum yields and mechanisms averages for the compounds used to derive the mechanism for PROD2.
- As with SAPRC-99, the mechanism for the lumped organic nitrate product species is based on those derived for 6 compounds chosen to be representative of thee compounds, specifically CH₃CH₂CH(CH₃)ONO₂, CH₃CH(OH)CH₂CH₂CH₂CH₂ONO₂, CH₃CH₂CH(CH₃)CH(CH₃)ONO₂, CH₃CH₂CH₂CH₂CH₂CH₂CH(ONO₂)CH₂OH, CH₃CH₂C(CH₃)(ONO₂)CH₂CH(CH₃)CH₃, and CH₃-CH₂CH₂CH₂CH₂CH₂CH₂CH₂CH(ONO₂)CH₂CH₃ (RNO3-1 through 6) (Carter, 2000a). The rate constants and mechanisms for these compounds were derived using the current mechanism generation system, which should be similar to those predicted using the SAPRC-99 mechanism generation system documented by Carter (2000a). The mechanisms for RNO3 were derived by weighing those for each of these representative compounds equally.
- 71 Absorption cross section for isopropyl nitrate as given by IUPAC (2006) used, assuming unit quantum yields. This is the same as used for RNO3 in SAPRC-99.
- 72 The zRNO3 chemical operator species is used to represent the formation organic nitrates formed when peroxy radicals react with NO, or formation of of radicals and products from

alkoxy radicals formed in the reactions of peroxy radicals with NO₃ and other peroxy radicals. These products are not formed when peroxy radicals react with HO₂ and acyl peroxy radicals, since those reactions are assumed not form organic nitrates or alkoxy radicals, but instead form hydroperoxides or H-shift disproportion products that are represented by separate yROOH chemical operator species, discussed in a separate footnote. At present the mechanism has only one zRNO3 operator to correspond to the single lumped organic nitrate model species, but other such operators can be added if it is desired to have separate organic nitrate model species, such as, for example, those to represent semi-volatile organic nitrates that may contribute to SOA. In the case of zRNO3, the products resulting if alkoxy radicals, and are approximated by PROD2 and HO2 (as might occur following the reaction of a peroxy radical with O2 to form HO2 and a ketone species). As with the xPROD species, the consumption and products formed from these species can be represented in several ways, with the most straightforward method being to include a reaction for each of the types of peroxy radical reactions, as follows:

 $zRNO3 + NO \rightarrow NO + RNO3$   $zRNO3 + HO2 \rightarrow HO2$   $zRNO3 + NO3 \rightarrow NO3 + PROD2 + HO2$   $zRNO3 + MECO3 \rightarrow MECO3$  (& similar reactions for RCO3, BZCO3, and MACO3)  $zRNO3 + RO2C \rightarrow RO2C + 1/2$  {PROD2 + HO2} (& a similar reaction for RO2XC)

The rate constants for these reactions should be the same as the rate constant for the corresponding reactions of RO2C or RO2XC. As with xPROD, an alternative method, requiring fewer reactions, is implemented in this table. In this case, the coefficient "RO2NO" is used to determine the rate of formation of organic nitrates, "RO22NN" is used to determine the rate of formation of the alkoxy radical products, and "RO2XRO" is used to represent processes where these products are is not formed, and is the same as used for xPROD. These are calculated as follows, where the k(RO2+...)'s refer to the rate constants for the reactions of RO2C or RO2XC with the indicated reactant.

RO2NO = k(RO2+NO)[NO]

- $$\label{eq:RO22NN} \begin{split} &RO22NN = k(RO2+NO3)[NO3] + 0.5 \ k(RO2+MEO2)[MEO2] + 0.5 \ k(RO2+RO2) \{[RO2C] + [RO2XC]\} \end{split}$$
- RO2XRO = k(RO2+HO2)[HO2] + k(RO2+MECO3){[MECO3]+[RCO3]+[BZCO3]+ [MACO3]) + 0.5 k(RO2+MEO2)[MEO2] + 0.5 k(RO2+RO2){[RO2C]+ [RO2XC]) (same as used for xPROD)

The steady state approximation <u>must</u> be used for these operators when this representation is used, and the operators must not be allowed to be diluted or transported.

73 The yROOH chemical operator species is used to represent the formation of organic hydroperoxides formed with peroxy radicals react with HO₂, or of H-shift disproportionation products formed when peroxy radicals react with acyl peroxy radicals or (in 50% yields) with other peroxy radicals. Note that the products formed when peroxy radicals react to form alkoxy radicals or organic nitrates (in the NO reaction) are represented using separate xPROD or zRNO3 species, and together these three types of operators represent all the products and radicals formed. Separate such yROOH species are used to represent formation of hydroperoxides or H-shift disproportion products in different molecular weight ranges or volatilities, and more can be added as needed for appropriate predictions of SOA formation. The hydroperoxide formed in the HO2 reaction is represented by either ROOH, R6OOH, or RAOOH, and the H-shift disproportion products are represented by either MEK (for yROOH) or PROD2 (for the others). As with the xPROD and zRNO3 species, the consumption and

products formed from these species can be represented in several ways, with the most straightforward method being to include a reaction for each of the types of peroxy radical reactions, as follows for yROOH (the reactions for the other two are analogous).

yROOH + NO → NO yROOH + HO2 → HO2 + ROOH yROOH + NO3 → NO3 yROOH + MECO3 → MECO3 + MEK (& similar reactions for RCO3, BZCO3, and MACO3) yROOH + RO2C → RO2C + 1/2 MEK (& a similar reaction for RO2XC)

The rate constants for these reactions should be the same as the rate constant for the corresponding reactions of RO2C or RO2XC. As with the other operators, an alternative method, requiring fewer reactions, is implemented in this table. In this case, the coefficient "RO2HO2" is used to determine the rate of formation of organic hydroperoxides, "RO2RO2M" to determine the rate of formation of H-shift disproportion products, and "RO2RO" is used to represent processes where these products are is not formed. Note that the latter is the same as the coefficient that is used to represent the formation products from the xPROD species. These are calculated as follows, where the k(RO2+..)'s refer to the rate constants for the reactions of RO2C or RO2XC with the indicated reactant.

RO2HO2 = k(RO2+HO2)[HO2]

$$\begin{split} RO2RO2M = k(RO2+MECO3) \{ [MECO3]+[RCO3]+[BZCO3]+[MACO3]) + 0.5 \\ k(RO2+MEO2) [MEO2] + 0.5 \\ k(RO2+RO2) \{ [RO2C]+[RO2XC]) \} \end{split}$$

$$RO2RO = k(RO2+NO)[NO] + k(RO2+NO3)[NO3] + 0.5 k(RO2+MEO2)[MEO2] + 0.5 k(RO2+RO2) \{[RO2C]+[RO2XC]\}$$

The steady state approximation <u>must</u> be used for these operators when this representation is used, and the operators must not be allowed to be diluted or transported.

- 74 The mechanism is the same as used in SAPRC-99, but the rate constant was updated based on a more recent evaluation.
- 75 Criegee biradical stabilization yield as recommended by Atkinson (1997a) and IUPAC (2006). OH yield of 16% used based on recommendation of IUPAC (2006), which is higher than the 12% yield recommended by Atkinson (1997a). The yields of the other decomposition pathways based on Atkinson (1997a) recommendations except they were reduced by 8% to account for the higher OH yield of the IUPAC (2006) recommendation.
- 76 Radical fragmentation distribution as recommended by Calvert (2000), ignoring  $H_2$  + ketene route. Although Calvert (2000) recommends assuming 95% fragmentation, it is necessary to assume ~20% stabilization to remove biases in model simulations of ethene. This is consistent with the need to assume more-than-recommended stabilization in the analogous reaction of propene to remove biases in model simulations of propene experiments. However, this is somewhat lower than the ~50% stabilization used in the SAPRC-99 mechanism to remove biases in simulations of the ethene experiments.
- 77 Rate constant expression as recommended by Calvert et al (2000)
- 79 Acetylene is added as an explicitly-represented compound in the current base mechanism because of its relatively large emissions and the fact that it is not well represented by other lumped species in the mechanism.
- 78 The mechanism is derived as discussed by Carter et al (1997c), based in part on the data of Hatakeyama et al (1986) and in part of adjustments to fit chamber data, except that in order to fit chamber data with the current mechanism it is necessary to assume that all of the initial reaction with OH results in the formation of HOCH=CH. radicals.

- 80 The mechanism is based on assuming the initially formed adduct rearranges to form excited HCOCHOO Crigiee biradicals. The subsequent reaction of this excited biradical is unknown, but it is assumed that decomposition is dominant, forming CO + HCO + OH half the time and  $HCO_2 + HCO$  the other half.
- Benzene is added as an explicitly-represented compound in the current base mechanism 81 because of its non-negligible emissions and the fact that it is not well represented by the other lumped aromatic species in the mechanism. The rate constant expression is as recommended by Atkinson and Arey (2003). The mechanism employs the general mechanism formulation used for aromatics in this version of the mechanism. The yield of phenol (represented by CRES) is the average of values of Berndt and Boge (2006) and Volkammer et al (2002). This is significantly higher than the values used in the SAPRC-99 mechanism (Carter, 2000a). The glyoxal yield is as determined by Berndt and Boge (2006), which is reasonably consistent with previous studies. AFG1 and AFG2 represent the co-product(s) formed with the alphadicarbonyls, which react with the same mechanism except that AFG1 is highly photoreactive and AFG2 is not, and with their relative yields adjusted to fit ozone reactivity reseults in the benzene - NO_x chamber experiments. AFG3 is used to represent ring fragmentation products not involving alpha-dicarbonyl formation, which is assumed to involve formation of OH without NO to NO₂ conversions. The yields of OH, HO₂, and RO2R are derived as used for general aromatics mechanisms, and are equal to the yields of AFG3, phenol, and total alphadicarbonyls, respectively.

 Table A-3.
 Absorption cross sections and quantum yields for the all photolysis reactions in the base mechanism. (Available in electronic form only)

# Because of the size of this table, it is only available in as supplementary material in electronic form. See Appendix D.

 Table A-4.
 List of model species used in the base chlorine SAPRC-07 mechanism.

Name	Description
Active Inorga	nic Species.
CL2	Chlorine molecules
CLNO	CINO
CLONO	CIONO
CLNO2	CINO2
CLONO2	ClONO2
HOCL	HOCI
Active Radica	al Species and Operators.
CL	Chlorine atoms
CLO	ClO. Radicals
Steady state o	perators used to represent radical or product formation in peroxy radical reactions.
xCL	Formation of Cl radicals from alkoxy radicals formed in peroxy radical reactions with NO and NO ₃ (100% yields) and RO ₂ (50% yields)
xCLCCHO xCLACET	As above, but for CLCCHO As above, but for CLACET
Active Organ	ic Product Species
CLCCHO	Chloroacetaldehyde (and other alpha-chloro aldehydes that are assumed to be similarly photoreactive)
CLACET	Chloroacetone (and other alpha-chloro ketones that are assumed to be similarly photoreactive)
Low Reactivit	ty Compounds Represented as Unreactive
HCL	Hydrochloric acid
CLCHO	Formyl Chloride (assumed to be unreactive)

Label	Reaction and Products [a]	Ra	te Paramete	ers [b]		Refs &
Laber	Reaction and Products [a]	k(298)	А	Ea	В	Notes [c]
Base Chl	orine Mechanism					
CI01	CL2 + HV = #2 CL			1		
	CL + O2 + M = CLO2. + M		(Ignored	)		3
	CLO2. + M = CL + O2 + M		(Ignored	)		3
CI02	CL + NO + M = CLNO + M	7.60e-32	7.60e-32	0.00	-1.80	2
CI03	CLNO + HV = CL + NO	Phe	ot Set= CLN	NO-06		1
CI04	CL + NO2 = CLONO	0:	Falloff, F= 1.30e-30 1.00e-10	=0.60, N 0.00 0.00	-2.00	2
CI05	CL + NO2 = CLNO2	0:	Falloff, F= 1.80e-31 1.00e-10	=0.60, N 0.00 0.00	-2.00	2
CI06	CLONO + HV = CL + NO2	Pł	not Set= CL	ONO		1
CI07	CLNO2 + HV = CL + NO2	Pl	not Set= CL	NO2		1
CI08	CL + HO2 = HCL + O2	3.44e-11	3.44e-11	0.00	-0.56	1,4
CI09	CL + HO2 = CLO + OH	9.41e-12	9.41e-12	0.00	2.10	
CI10	CL + O3 = CLO + O2	1.22e-11	2.80e-11	0.50		1
CI11	CL + NO3 = CLO + NO2	2.40e-11				1
CI12	CLO + NO = CL + NO2	1.66e-11	6.20e-12	-0.59		1
CI13	CLO + NO2 = CLONO2	0:	Falloff, F= 1.80e-31 1.50e-11	0.60, N 0.00 0.00	-3.40	2
CI14	CLONO2 + HV = CLO + NO2	Pho	t Set= CLO	NO2-1		1
CI15	CLONO2 + HV = CL + NO3	Pho	t Set= CLO	NO2-2		1
CI16	CLONO2 = CLO + NO2	0:	Falloff, F= 4.48e-5 3.71e+15	24.90	-1.00	5
CI17	CL + CLONO2 = CL2 + NO3	1.01e-11	6.20e-12	-0.29		1
CI18	CLO + HO2 = HOCL + O2	6.83e-12	2.20e-12	-0.68		1
CI19	HOCL + HV = OH + CL	Ph	ot Set= HO	CL-06		1
CI20	CLO + CLO = #.29 CL2 + #1.42 CL + O2	1.82e-14	1.25e-11	3.89		6
CI21	OH + HCL = H2O + CL	7.90e-13	1.70e-12	0.46		1
CI22	CL + H2 = HCL + HO2	1.77e-14	3.90e-11	4.59		1
Chlorine	reactions with common organic products					
CP01	HCHO + CL = HCL + HO2 + CO	7.33e-11	8.10e-11	0.06		1
CP02	CCHO + CL = HCL + MECO3	8.00e-11	8.00e-11			1
CP03	MEOH + CL = HCL + HCHO + HO2	5.50e-11	5.50e-11	0.00		1

Table A-5.	Listing of reactions and rate parameters added to represent the reactions of chlorine
	species in the SAPRC-07 mechanism.

Table A-5 (continued)

Label	Reaction and Products [a]	Ra	te Paramete	ers [b]		Refs &
Laber	Reaction and Froducis [a]	k(298)	А	Ea	В	Notes [c]
CP04	$RCHO + CL = HCL + #.9 RCO3 + #.1 \{RO2C + xCCHO + xCO + xHO2 + yROOH\}$	1.23e-10				7
CP05	ACET + CL = HCL + RO2C + xHCHO + xMECO3 + yROOH	2.75e-12	7.70e-11	1.99		2
CP06	MEK + CL = HCL + #.975 RO2C + #.039 RO2XC + #.039 zRNO3 + #.84 xHO2 + #.085 xMECO3 + #.036 xRCO3 + #.065 xHCHO + #.07 xCCHO + #.84 xRCHO + yROOH + #.763 XC	3.60e-11				1,8
CP07	RNO3 + CL = HCL + #.038 NO2 + #.055 HO2 + #1.282 RO2C + #.202 RO2XC + #.202 zRNO3 + #.009 RCHO + #.018 MEK + #.012 PROD2 + #.055 RNO3 + #.159 xNO2 + #.547 xHO2 + #.045 xHCHO + #.300 xCCHO + #.020 xRCHO + #.003 xACET + #.041 xMEK + #.046 xPROD2 + #.547 xRNO3 + #.908 yR6OOH + #.202 XN + #149 XC	1.92e-10				8,9
CP08	PROD2 + CL = HCL + #.314 HO2 + #.680 RO2C + #.116 RO2XC + #.116 zRNO3 + #.198 RCHO + #.116 PROD2 + #.541 xHO2 + #.007 xMECO3 + #.022 xRCO3 + #.237 xHCHO + #.109 xCCHO + #.591 xRCHO + #.051 xMEK + #.040 xPROD2 + #.686 yR6OOH + #1.262 XC	2.00e-10				8,9
CP09	GLY + CL = HCL + #.63 HO2 + #1.26 CO + #.37 RCO3 + #37 XC	7.33e-11	8.10e-11	0.06		10
CP10	MGLY + CL = HCL + CO + MECO3	8.00e-11				10
CP11	CRES + CL = HCL + xHO2 + xBALD + yR6OOH	6.20e-11				11
CP12	BALD + CL = HCL + BZCO3	8.00e-11				12
CP13	ROOH + CL = HCL + #.414 OH + #.588 RO2C + #.414 RCHO + #.104 xOH + #.482 xHO2 + #.106 xHCHO + #.104 xCCHO + #.197 xRCHO + #.285 xMEK + #.586 yROOH + #-0.287 XC	1.66e-10				8
CP14	R6OOH + CL = HCL + #.145 OH + #1.078 RO2C + #.117 {RO2XC + zRNO3} + #.145 PROD2 + #.502 xOH + #.237 xHO2 + #.186 xCCHO + #.676 xRCHO + #.28 xPROD2 + #.855 yR6OOH + #.348 XC	3.00e-10				8

Table A-5 (continued)

Label	Reaction and Products [a]		te Paramet		Refs &
Laber		k(298)	А	Ea E	3 Notes [c]
CP15	RAOOH + CL = #.404 HCL + #.045 OH + #.192 HO2 + #.630 RO2C + #.132 {RO2XC +zRNO3} + #.1 PROD2 + #.093 MGLY + #.045 IPRD + #.032 xOH + #.598 xHO2 + #.594 xRCHO + #.021 xMEK + #.205 xMGLY + #.021 xAFG1 + #.021 xAFG2 + #.763 yR6OOH + #3.413 XC	4.29e-10			13
CP16	MACR + CL = #.25 HCL + #.165 MACO3 + #.802 RO2C + #.033 RO2XC + #.033 zRNO3 + #.802 xHO2 + #.541 xCO + #.082 xIPRD + #.18 xCLCCHO + #.541 xCLACET + #.835 yROOH + #.208 XC	3.85e-10			8
CP17	MVK + CL = #1.283 RO2C + #.053 {RO2XC + zRNO3} + #.322 xHO2 + #.625 xMECO3 + #.947 xCLCCHO + yROOH + #.538 XC	2.32e-10			8
CP18	IPRD + CL = #.401 HCL + #.084 HO2 + #.154 MACO3 + #.73 RO2C + #.051 RO2XC + #.051 zRNO3 + #.042 AFG1 + #.042 AFG2 + #.712 xHO2 + #.498 xCO + #.195 xHCHO + #.017 xMGLY + #.009 xAFG1 + #.009 xAFG2 + #.115 xIPRD + #.14 xCLCCHO + #.42 xCLACET + #.762 yR6OOH + #.709 XC	4.12e-10			8,14
Reactions	of Chlorinated Organic Product Species				
CP19	CLCCHO + HV = HO2 + CO + RO2C + xCL + xHCHO + yROOH	Ph	ot Set= CL	ССНО	15
CP20	CLCCHO + OH = RCO3 + #-1 XC	3.10e-12			16
CP21	CLCCHO + CL = HCL + RCO3 + #-1 XC	1.29e-11			16
CP22	CLACET + HV = MECO3 + RO2C + xHO2 + xHCHO + yROOH	Phot Se	t= CLACE	T, qy= 0.50	17
Steady-St	ate Peroxy Radical operators (for formation of ch	nlorine radio	cal and pro	duct species	<u>s)</u>
CP23	xCL = CL	k is variab	e paramete	er: RO2RO	18
CP24	xCL =	k is variabl	e paramete	er: RO2XRO	) 18
CP25	xCLCCHO = CLCCHO	k is variab	e paramete	er: RO2RO	18
CP26	xCLCCHO = #2 XC	k is variabl	e paramete	er: RO2XRO	) 18
CP27	xCLACET = CLACET	k is variab	e paramete	er: RO2RO	18
CP28	xCLACET = #3 XC	k is variabl	e paramete	er: RO2XRO	) 18
Chlorine	Reactions with Explicitly Represented Primary C	Organics			
CE01	CH4 + CL = HCL + MEO2	1.02e-13	7.30e-12	2.54	1
CE02	ETHENE + CL = #2 RO2C + xHO2 + xHCHO + CLCHO	1.04e-10	Falloff, F	=0.60, N=1.	00 2

Table A-5 (continued)

Label	Reaction and Products [a]	Ra		Refs &		
Laber	Reaction and Floducis [a]	k(298)	А	Ea	В	Notes [c]
CE03	ISOPRENE + CL = #.15 HCL + #1.168 RO2C + #.085 RO2XC + #.085 zRNO3 + #.738 xHO2 + #.177 xCL + #.275 xHCHO + #.177 xMVK + #.671 xIPRD + #.067 xCLCCHO + yR6OOH + #.018 XC	4.80e-10				19
CE04	ACETYLEN + CL = HO2 + CO + XC	0:	Falloff, F= 5.20e-30 2.20e-10	0.00		2,20

- [a] Format of reaction listing: "=" separates reactants from products; "#number" indicates stoichiometric coefficient, "#coefficient {product lis }" means that the stoichiometric coefficient is applied to all the products listed.
- [b] Except as indicated, the rate constants are given by  $k(T) = A \cdot (T/300)^B \cdot e^{-Ea/RT}$ , where the units of k and A are cm³ molec⁻¹ s⁻¹, Ea are kcal mol⁻¹, T is °K, and R=0.0019872 kcal mol⁻¹ deg⁻¹. The following special rate constant expressions are used:

<u>Phot Set = name</u>: The absorption cross sections and (if applicable) quantum yields for the photolysis reaction are given in Table A-6, where "*name*" indicates the photolysis set used. If a "qy=*number*" notation is given, the number given is the overall quantum yield, which is assumed to be wavelength independent.

<u>Falloff</u>: The rate constant as a function of temperature and pressure is calculated using  $k(T,M) = {k0(T) \cdot [M]/[1 + k0(T) \cdot [M]/kinf(T)]} \cdot F^{Z}$ , where  $Z = {1 + [log10 \{k0(T) \cdot [M])/kinf(T)\}/N]^{2}}^{-1}$ , [M] is the total pressure in molecules cm⁻³, F and N are as indicated on the table, and the temperature dependences of k0 and kinf are as indicated on the table.

Same K as Rxn xx: Uses the same rate constant as the reaction in the base mechanism with the same label (see Table A-2)

- [c] Footnotes documenting sources of rate constants and mechanisms are as follows.
  - 1 Rate constant or absorption coefficients and quantum yields based on IUPAC (2006) recommendation. Mechanism is also as recommended unless indicated by other footnotes.
  - 2 Rate constant or absorption coefficients and quantum yields based on NASA (2006) recommendation. Mechanism is also as recommended unless indicated by other footnotes.
  - 3 Reaction is rapidly reversed and can be ignored.
  - 4 IUPAC (2006) gives a recommendation for the total  $CL + HO_2$  rate constant and for the temperature dependence of the rate constant ratio. Temperature-dependent parameters derived to give best fits to the recommended temperature dependence expression for the temperature range 270-330°K.
  - 5 No information could be found concerning the kinetics of this reaction. The temperature- and pressure-dependence expression for the rate constant was estimated from that for the reverse reaction and the equilibrium constant obtained from the thermochemical data given by NASA (2006) for 298°K. The falloff parameters were derived by fitting the falloff expression to the rate constant derived from the rate constant calculated for the reverse reaction and the equilibrium constant as a function of temperature and pressure.

- 6 This reaction is not important under most atmospheric conditions, but may be non-negligible under certain situations near  $Cl_2$  emissions sources. The reaction can form either  $Cl_2 + O_2$ , Cl + ClOO, or Cl + OClO. To avoid introducing new species into the mechanism for this relatively unimportant reaction, OClO is represented by Cl. ClOO is also represented by Cl because it is expected to rapidly decompose to Cl. The rate expression for the total reaction is derived by fitting an Arrhenius expression to the sum of the temperature-dependent rate constants recommended by IUPAC (2006). The relative product yields are the IUPAC (2006) recommended values for 298K; the temperature dependence of the relative product yields is ignored.
- 7 The rate constant used for the reaction of Cl with propionaldehyde is the average of values listed by Le Crane et al (2005), who also obtained data indicating that abstraction from -CHO occurs ~88% of the time. The rest of the reaction is assumed to occur at the CH₂ group, resulting in ultimate formation of the corresponding alkoxy radical, which is estimated to decompose primarily to acetaldehyde and HCO (Carter, 2000a).
- 8 Mechanism estimated using the current mechanism generation system, with rates of initial reactions determined by estimated rates of Cl reactions at various positions. In most cases the reactions of the radicals formed are the same as derived for the SAPRC-99 mechanism generation system documented by Carter (2000a). The total rate constant also estimated, unless another footnote indicates otherwise.
- 9 Mechanism derived using the mechanism generation system based on the mixture of organic nitrate or higher ketone product compounds used to derive the other mechanistic parameters for the RNO3 or PROD2 model species.
- 10 Same rate constant as used for formaldehyde (for glyoxal) or acetaldehyde (for methyl glyoxal). Same mechanism as for OH reaction, except HCl formed.
- 11 Assumed to have same rate constant as used for toluene, which is average of values tabulated by Wang et al (2005). Mechansim based on assuming reaction only involves abstraction from CH₃.
- 12 Same rate constant as used for acetaldehyde. Reaction is assumed to proceed only by abstraction from -CHO.
- 13 Mechanism could not be generated completely. The mechanism estimation system was used to estimate the total rate contstat and the HCL yield. The set of products formed in the OH reaction are used to approximate the reminder of the products radicals formed.
- 14 Mechanism derived for HCOC(CH₃)=CHCH₂OH, which is taken as representative of the compounds represented by this model species.
- 15 This is used to represent alpha-chloro aldehydes, which need to be represented separately because of their significantly higher photolysis rates (see Carter and Malkina, 2007). Absorption cross sections from NASA (2006), and are given in Table 5. Unit quantum yields assumed. See Carter and Malkina (2007) for a discussion of the mechanism.
- 16 Rate constants from Scollard et al (1993). Represented as forming same products as corresponding reaction of propionaldehyde.
- 17 Absorption cross sections from NASA (2006) evaluation. Overall quantum yield of 0.5 assumed, based on quantum yields measured at 308 and 351 nm (NASA, 2006).
- 18 See footnotes in Table A-2 for a discussion of these xPROD operators.

- 19 Rate constant is Atkinson (1997b) recommendation. Mechanism derived using the mechanism generation system, with assignments for the formation and reactions of the initially formed radicals based on the mechanism of Fan and Zhang (2004). Note that if it is desired to represent CMBO and CMBA explicitly, the "IPRD" yield should be reduced to 0.272 and the CMBO and CMBA should be added with yields of 0.221 and 0.178, respectively. Their subsequent reactions can be approximated by the mechanism of IPRD.
- 20 Mechanism based on assuming that reaction involves formation of ClCH=CH· radicals, which react with O₂ to form HCO and ClCHO. The latter is assumed to be relatively unreactive and is not represented.

 Table A-6.
 Absorption cross sections and quantum yields for the all photolysis reactions added for the chlorine chemistry mechanism.

wl	abs	wl	abs								
280	2.60e-20	320	2.37e-19	360	1.32e-19	400	1.80e-20	440	5.40e-21	480	-
290	6.20e-20	330	2.55e-19	370	8.40e-20	410	1.30e-20	450	3.80e-21		
300	1.19e-19	340	2.35e-19	380	5.00e-20	420	9.60e-21	460	2.60e-21		
310	1.85e-19	350	1.88e-19	390	2.90e-20	430	7.30e-21	470	1.60e-21		

a) Phot set <u>CL2</u>: Chlorine absorption cross sections.

Wavelengths in nm and absorption cross sections in cm⁻². IUPAC (2006) recommendation for absorpton cross sections. Unit quantum yield assumed.

wl	abs										
280	1.06e-19	304	1.05e-19	328	1.46e-19	355	1.36e-19	415	3.38e-20	475	2.61e-20
282	1.02e-19	306	1.08e-19	330	1.47e-19	360	1.29e-19	420	2.89e-20	480	2.53e-20
284	9.99e-20	308	1.11e-19	332	1.49e-19	365	1.20e-19	425	2.45e-20	485	2.33e-20
286	9.84e-20	310	1.15e-19	334	1.51e-19	370	1.10e-19	430	2.21e-20	490	2.07e-20
288	9.71e-20	312	1.19e-19	336	1.53e-19	375	9.95e-20	435	2.20e-20	495	1.78e-20
290	9.64e-20	314	1.22e-19	338	1.53e-19	380	8.86e-20	440	2.20e-20	500	1.50e-20
292	9.63e-20	316	1.25e-19	340	1.52e-19	385	7.82e-20	445	2.07e-20	527	-
294	9.69e-20	318	1.30e-19	342	1.53e-19	390	6.86e-20	450	1.87e-20		
296	9.71e-20	320	1.34e-19	344	1.51e-19	395	5.97e-20	455	1.79e-20		
298	9.89e-20	322	1.36e-19	346	1.51e-19	400	5.13e-20	460	1.95e-20		
300	1.00e-19	324	1.40e-19	348	1.49e-19	405	4.40e-20	465	2.25e-20		
302	1.03e-19	326	1.43e-19	350	1.45e-19	410	3.83e-20	470	2.50e-20		

b) Phot Set CLNO-06: CINO absorption cross sections.

Wavelengths in nm and absorption cross sections in cm⁻². IUPAC (2006) recommendation. Unit quantum yields assumed. Wavelength where absorption goes to zero estimated by extrapolation.

wl	abs	wl	abs								
280	1.32e-18	305	1.14e-18	330	5.87e-19	355	2.29e-19	380	4.10e-20	405	-
285	1.44e-18	310	1.05e-18	335	5.77e-19	360	1.61e-19	385	3.30e-20		
290	1.44e-18	315	9.81e-19	340	4.37e-19	365	1.13e-19	390	2.20e-20		
295	1.42e-18	320	8.03e-19	345	3.57e-19	370	9.00e-20	395	1.50e-20		
300	1.29e-18	325	7.54e-19	350	2.69e-19	375	6.90e-20	400	6.00e-21		

c) Phot set CLONO: CIONO absorption cross sections.

Wavelengths in nm and absorption cross sections in cm⁻². IUPAC (2006) recommendation for absorpton cross sections. Unit quantum yield assumed.

wl	abs	wl	abs	wl	abs	wl	abs
280	2.20e-19	310	1.21e-19	340	3.54e-20	370	6.90e-21
290	1.73e-19	320	8.87e-20	350	2.04e-20	380	-
300	1.49e-19	330	5.84e-20	360	1.15e-20		

d) Phot set <u>CLNO2</u>: ClNO2 absorption cross sections

Wavelengths in nm and absorption cross sections in cm⁻². IUPAC (2006) recommendation. Unit quantum yields assumed.

-	wl	abs	qy									
-	280	1.19e-19	0.400	305	2.24e-20	0.400	330	4.66e-21	0.243	355	2.08e-21	0.064
	285	8.80e-20	0.400	310	1.60e-20	0.386	335	3.67e-21	0.207	360	2.00e-21	0.029
	290	6.41e-20	0.400	315	1.14e-20	0.350	340	3.02e-21	0.171	365	1.80e-21	0.000
	295	4.38e-20	0.400	320	8.31e-21	0.314	345	2.58e-21	0.136			
	300	3.13e-20	0.400	325	6.13e-21	0.279	350	2.29e-21	0.100			

e) Phot Set CLONO2-1: CIONO2 + hv = CLO + NO2

Wavelengths in nm and absorption cross sections in cm⁻². Absorption cross sections and quantum yields recommended by IUPAC (2005).

			· · · · · ·								
wl	abs	qy	wl	abs	qy	wl	abs	qy	wl	abs	qy
280	1.19e-19	0.600	320	8.31e-21	0.686	360	2.00e-21	0.971	400	6.40e-22	1.000
285	8.80e-20	0.600	325	6.13e-21	0.721	365	1.80e-21	1.000	405	5.40e-22	1.000
290	6.41e-20	0.600	330	4.66e-21	0.757	370	1.59e-21	1.000	410	4.40e-22	1.000
295	4.38e-20	0.600	335	3.67e-21	0.793	375	1.41e-21	1.000	415	3.60e-22	1.000
300	3.13e-20	0.600	340	3.02e-21	0.829	380	1.21e-21	1.000	420	3.20e-22	1.000
305	2.24e-20	0.600	345	2.58e-21	0.864	385	1.37e-21	1.000	425	2.30e-22	1.000
310	1.60e-20	0.614	350	2.29e-21	0.900	390	9.10e-22	1.000	430	1.90e-22	1.000
315	1.14e-20	0.650	355	2.08e-21	0.936	395	7.60e-22	1.000	435	-	1.000

f) Phot Set  $\underline{\text{CLONO2-2}}$ : ClONO2 + hv = Cl + NO3

Wavelengths in nm and absorption cross sections in cm⁻². Absorption cross sections and quantum yields recommended by IUPAC (2005).

g) Phot set HOCL-06: HOCl absorption cross sections.

wl	abs										
280	4.64e-20	304	6.12e-20	328	3.79e-20	352	1.33e-20	376	7.86e-21	400	2.88e-21
282	4.62e-20	306	6.12e-20	330	3.50e-20	354	1.24e-20	378	7.48e-21	402	2.54e-21
284	4.68e-20	308	6.07e-20	332	3.21e-20	356	1.17e-20	380	7.08e-21	404	2.22e-21
286	4.79e-20	310	5.97e-20	334	2.94e-20	358	1.11e-20	382	6.67e-21	406	1.94e-21
288	4.95e-20	312	5.84e-20	336	2.68e-20	360	1.06e-20	384	6.24e-21	408	1.68e-21
290	5.13e-20	314	5.66e-20	338	2.44e-20	362	1.02e-20	386	5.80e-21	410	1.44e-21
292	5.33e-20	316	5.45e-20	340	2.22e-20	364	9.85e-21	388	5.35e-21	412	1.24e-21
294	5.52e-20	318	5.21e-20	342	2.03e-20	366	9.51e-21	390	4.91e-21	414	1.05e-21
296	5.71e-20	320	4.95e-20	344	1.84e-20	368	9.19e-21	392	4.47e-21	416	8.90e-22
298	5.86e-20	322	4.67e-20	346	1.69e-20	370	8.88e-21	394	4.05e-21	418	7.50e-22
300	5.99e-20	324	4.38e-20	348	1.55e-20	372	8.55e-21	396	3.64e-21	420	6.30e-22

302	6.08e-20	326	4.09e-20	350	1.43e-20	374	8.22e-21	398	3.25e-21	422	-
-----	----------	-----	----------	-----	----------	-----	----------	-----	----------	-----	---

Wavelengths in nm and absorption cross sections in cm⁻². IUPAC (2006) recommendation for absorption cross sections. Unit quantum yields assumed.

2814.23e-202945.48e-203075.34e-203203.84e-203331.42e-203461.36e-22824.09e-202955.47e-203085.44e-203213.43e-203341.36e-203479.77e-222834.15e-202965.64e-203095.37e-203223.26e-203351.06e-203487.91e-222844.31e-202975.56e-203105.03e-203232.49e-203367.47e-213496.23e-222854.55e-202985.75e-203114.61e-203242.11e-203376.22e-213505.45e-222864.64e-202995.63e-203123.92e-203251.92e-203385.02e-213515.58e-222874.80e-203005.57e-203133.71e-203261.87e-203394.11e-213526.03e-222884.99e-203015.10e-203143.73e-203271.87e-203403.40e-213536.33e-222895.03e-203024.92e-203153.96e-203281.70e-203412.81e-213545.65e-222905.20e-203035.01e-203163.85e-203291.92e-203422.47e-213553.77e-222914.95e-203045.30e-203174.16e-203301.64e-203432.13e-213562.39e-22				<i>,</i>									
2814.23e-202945.48e-203075.34e-203203.84e-203331.42e-203461.36e-22824.09e-202955.47e-203085.44e-203213.43e-203341.36e-203479.77e-222834.15e-202965.64e-203095.37e-203223.26e-203351.06e-203487.91e-222844.31e-202975.56e-203105.03e-203232.49e-203367.47e-213496.23e-222854.55e-202985.75e-203114.61e-203242.11e-203376.22e-213505.45e-222864.64e-202995.63e-203123.92e-203251.92e-203385.02e-213515.58e-222874.80e-203005.57e-203133.71e-203261.87e-203394.11e-213526.03e-222884.99e-203015.10e-203143.73e-203271.87e-203403.40e-213536.33e-222895.03e-203024.92e-203153.96e-203281.70e-203412.81e-213545.65e-222905.20e-203035.01e-203163.85e-203291.92e-203422.47e-213553.77e-222914.95e-203045.30e-203174.16e-203301.64e-203432.13e-213562.39e-222924.94e-	-	wl	abs	wl	abs	wl	abs	wl	abs	wl	abs	wl	abs
282       4.09e-20       295       5.47e-20       308       5.44e-20       321       3.43e-20       334       1.36e-20       347       9.77e-22         283       4.15e-20       296       5.64e-20       309       5.37e-20       322       3.26e-20       335       1.06e-20       348       7.91e-22         284       4.31e-20       297       5.56e-20       310       5.03e-20       323       2.49e-20       336       7.47e-21       349       6.23e-22         285       4.55e-20       298       5.75e-20       311       4.61e-20       324       2.11e-20       337       6.22e-21       350       5.45e-22         286       4.64e-20       299       5.63e-20       312       3.92e-20       325       1.92e-20       338       5.02e-21       351       5.58e-22         287       4.80e-20       300       5.57e-20       313       3.71e-20       326       1.87e-20       339       4.11e-21       352       6.03e-22         288       4.99e-20       301       5.10e-20       314       3.73e-20       327       1.87e-20       340       3.40e-21       353       6.33e-22         289       5.03e-20       302       4.92e-20	-	280	3.99e-20	293	5.14e-20	306	5.48e-20	319	3.78e-20	332	1.68e-20	345	1.59e-21
2834.15e-202965.64e-203095.37e-203223.26e-203351.06e-203487.91e-222844.31e-202975.56e-203105.03e-203232.49e-203367.47e-213496.23e-222854.55e-202985.75e-203114.61e-203242.11e-203376.22e-213505.45e-222864.64e-202995.63e-203123.92e-203251.92e-203385.02e-213515.58e-222874.80e-203005.57e-203133.71e-203261.87e-203394.11e-213526.03e-222884.99e-203015.10e-203143.73e-203271.87e-203403.40e-213536.33e-222895.03e-203024.92e-203153.96e-203281.70e-203412.81e-213545.65e-222905.20e-203035.01e-203163.85e-203291.92e-203422.47e-213553.77e-222914.95e-203045.30e-203174.16e-203301.64e-203432.13e-213562.39e-222924.94e-203055.27e-203183.84e-203311.52e-203441.90e-213571.23e-22		281	4.23e-20	294	5.48e-20	307	5.34e-20	320	3.84e-20	333	1.42e-20	346	1.36e-21
284       4.31e-20       297       5.56e-20       310       5.03e-20       323       2.49e-20       336       7.47e-21       349       6.23e-22         285       4.55e-20       298       5.75e-20       311       4.61e-20       324       2.11e-20       337       6.22e-21       350       5.45e-22         286       4.64e-20       299       5.63e-20       312       3.92e-20       325       1.92e-20       338       5.02e-21       351       5.58e-22         287       4.80e-20       300       5.57e-20       313       3.71e-20       326       1.87e-20       339       4.11e-21       352       6.03e-22         288       4.99e-20       301       5.10e-20       314       3.73e-20       327       1.87e-20       340       3.40e-21       353       6.33e-22         289       5.03e-20       302       4.92e-20       315       3.96e-20       328       1.70e-20       341       2.81e-21       354       5.65e-22         290       5.20e-20       303       5.01e-20       316       3.85e-20       329       1.92e-20       342       2.47e-21       355       3.77e-22         291       4.95e-20       304       5.30e-20		282	4.09e-20	295	5.47e-20	308	5.44e-20	321	3.43e-20	334	1.36e-20	347	9.77e-22
2854.55e-202985.75e-203114.61e-203242.11e-203376.22e-213505.45e-222864.64e-202995.63e-203123.92e-203251.92e-203385.02e-213515.58e-222874.80e-203005.57e-203133.71e-203261.87e-203394.11e-213526.03e-222884.99e-203015.10e-203143.73e-203271.87e-203403.40e-213536.33e-222895.03e-203024.92e-203153.96e-203281.70e-203412.81e-213545.65e-222905.20e-203035.01e-203163.85e-203291.92e-203422.47e-213553.77e-222914.95e-203045.30e-203174.16e-203301.64e-203432.13e-213562.39e-222924.94e-203055.27e-203183.84e-203311.52e-203441.90e-213571.23e-22		283	4.15e-20	296	5.64e-20	309	5.37e-20	322	3.26e-20	335	1.06e-20	348	7.91e-22
2864.64e-202995.63e-203123.92e-203251.92e-203385.02e-213515.58e-222874.80e-203005.57e-203133.71e-203261.87e-203394.11e-213526.03e-222884.99e-203015.10e-203143.73e-203271.87e-203403.40e-213536.33e-222895.03e-203024.92e-203153.96e-203281.70e-203412.81e-213545.65e-222905.20e-203035.01e-203163.85e-203291.92e-203422.47e-213553.77e-222914.95e-203045.30e-203174.16e-203301.64e-203432.13e-213562.39e-222924.94e-203055.27e-203183.84e-203311.52e-203441.90e-213571.23e-22		284	4.31e-20	297	5.56e-20	310	5.03e-20	323	2.49e-20	336	7.47e-21	349	6.23e-22
2874.80e-203005.57e-203133.71e-203261.87e-203394.11e-213526.03e-222884.99e-203015.10e-203143.73e-203271.87e-203403.40e-213536.33e-222895.03e-203024.92e-203153.96e-203281.70e-203412.81e-213545.65e-222905.20e-203035.01e-203163.85e-203291.92e-203422.47e-213553.77e-222914.95e-203045.30e-203174.16e-203301.64e-203432.13e-213562.39e-222924.94e-203055.27e-203183.84e-203311.52e-203441.90e-213571.23e-22		285	4.55e-20	298	5.75e-20	311	4.61e-20	324	2.11e-20	337	6.22e-21	350	5.45e-22
288       4.99e-20       301       5.10e-20       314       3.73e-20       327       1.87e-20       340       3.40e-21       353       6.33e-22         289       5.03e-20       302       4.92e-20       315       3.96e-20       328       1.70e-20       341       2.81e-21       354       5.65e-22         290       5.20e-20       303       5.01e-20       316       3.85e-20       329       1.92e-20       342       2.47e-21       355       3.77e-22         291       4.95e-20       304       5.30e-20       317       4.16e-20       330       1.64e-20       343       2.13e-21       356       2.39e-22         292       4.94e-20       305       5.27e-20       318       3.84e-20       331       1.52e-20       344       1.90e-21       357       1.23e-22		286	4.64e-20	299	5.63e-20	312	3.92e-20	325	1.92e-20	338	5.02e-21	351	5.58e-22
2895.03e-203024.92e-203153.96e-203281.70e-203412.81e-213545.65e-222905.20e-203035.01e-203163.85e-203291.92e-203422.47e-213553.77e-222914.95e-203045.30e-203174.16e-203301.64e-203432.13e-213562.39e-222924.94e-203055.27e-203183.84e-203311.52e-203441.90e-213571.23e-22		287	4.80e-20	300	5.57e-20	313	3.71e-20	326	1.87e-20	339	4.11e-21	352	6.03e-22
2905.20e-203035.01e-203163.85e-203291.92e-203422.47e-213553.77e-222914.95e-203045.30e-203174.16e-203301.64e-203432.13e-213562.39e-222924.94e-203055.27e-203183.84e-203311.52e-203441.90e-213571.23e-22		288	4.99e-20	301	5.10e-20	314	3.73e-20	327	1.87e-20	340	3.40e-21	353	6.33e-22
291       4.95e-20       304       5.30e-20       317       4.16e-20       330       1.64e-20       343       2.13e-21       356       2.39e-22         292       4.94e-20       305       5.27e-20       318       3.84e-20       331       1.52e-20       344       1.90e-21       357       1.23e-22		289	5.03e-20	302	4.92e-20	315	3.96e-20	328	1.70e-20	341	2.81e-21	354	5.65e-22
292 4.94e-20 305 5.27e-20 318 3.84e-20 331 1.52e-20 344 1.90e-21 357 1.23e-22		290	5.20e-20	303	5.01e-20	316	3.85e-20	329	1.92e-20	342	2.47e-21	355	3.77e-22
		291	4.95e-20	304	5.30e-20	317	4.16e-20	330	1.64e-20	343	2.13e-21	356	2.39e-22
358 -		292	4.94e-20	305	5.27e-20	318	3.84e-20	331	1.52e-20	344	1.90e-21	357	1.23e-22
												358	-

h) Phot set <u>CLCCHO</u>: Chloroacetaldehyde absorption cross sections.

Wavelengths in nm and absorption cross sections in cm⁻². Absorption cross sections from NASA (2006) evaluation. Unit quantum yields assumed.

g) Phot set <u>CLACET</u>: Chloroacetone absorption cross sections.

wl	abs										
280	9.03e-20	294	1.01e-19	308	7.34e-20	322	3.04e-20	336	5.06e-21	350	4.58e-22
281	9.23e-20	295	1.00e-19	309	7.06e-20	323	2.80e-20	337	4.27e-21	351	4.11e-22
282	9.41e-20	296	9.89e-20	310	6.77e-20	324	2.58e-20	338	3.61e-21	352	3.28e-22
283	9.56e-20	297	9.77e-20	311	6.50e-20	325	2.37e-20	339	3.02e-21	353	3.19e-22
284	9.69e-20	298	9.66e-20	312	6.22e-20	326	2.16e-20	340	2.52e-21	354	2.20e-22
285	9.80e-20	299	9.54e-20	313	5.93e-20	327	1.95e-20	341	2.12e-21	355	1.93e-22
286	9.89e-20	300	9.41e-20	314	5.61e-20	328	1.73e-20	342	1.76e-21	356	1.38e-22
287	9.98e-20	301	9.25e-20	315	5.28e-20	329	1.52e-20	343	1.45e-21	357	1.34e-22
288	1.00e-19	302	9.04e-20	316	4.92e-20	330	1.33e-20	344	1.20e-21	358	9.17e-23
289	1.01e-19	303	8.80e-20	317	4.57e-20	331	1.14e-20	345	1.03e-21	359	1.55e-22
290	1.02e-19	304	8.53e-20	318	4.22e-20	332	9.79e-21	346	8.87e-22	360	1.28e-22
291	1.02e-19	305	8.24e-20	319	3.89e-20	333	8.32e-21	347	7.57e-22	365	-
292	1.02e-19	306	7.94e-20	320	3.58e-20	334	7.07e-21	348	6.42e-22		
293	1.02e-19	307	7.63e-20	321	3.30e-20	335	5.98e-21	349	5.47e-22		

Wavelengths in nm and absorption cross sections in cm⁻². NASA (2006) recommendation for absorption cross sections. Unit quantum yields assumed.

Label	Reaction and Products [a]	Rate Parameters [b]			
Laber	Reaction and Floducts [a]	k(298)	А	Ea	
Reactions	Added to the Standard Base Mechanism				
BL01	ALK1 + OH = RO2C + xHO2 + xCCHO + yROOH	2.54e-13	1.34e-12	0.99	
BL02	ALK2 + OH = #.965 RO2C + #.035 {RO2XC + zRNO3} + #.965 xHO2 + #.261 xRCHO + #.704 xACET + yROOH + #- .105 XC	1.11e-12	1.49e-12	0.17	
BL03	ALK3 + OH = #1.253 RO2C + #.07 {RO2XC + zRNO3} + #.694 xHO2 + #.236 xTBUO + #.026 xHCHO + #.445 xCCHO + #.122 xRCHO + #.024 xACET + #.332 xMEK + yROOH + #046 XC	2.31e-12	1.51e-12	-0.25	
BL04	ALK4 + OH = #1.773 RO2C + #.144 {RO2XC + zRNO3} + #.834 xHO2 + #.011 xMEO2 + #.011 xMECO3 + #.002 xCO + #.030 xHCHO + #.454 xCCHO + #.242 xRCHO + #.442 xACET + #.110 xMEK + #.128 xPROD2 + yR6OOH + #097 XC	4.26e-12	3.67e-12	-0.09	
BL05	ALK5 + OH = #1.597 RO2C + #.348 {RO2XC + zRNO3} + #.652 xHO2 + #.037 xHCHO + #.099 xCCHO + #.199 xRCHO + #.066 xACET + #.080 xMEK + #.425 xPROD2 + yR6OOH + #2.012 XC	9.22e-12	2.65e-12	-0.74	
BL06	OLE1 + OH = #1.138 RO2C + #.095 {RO2XC + zRNO3} + #.904 xHO2 + #.001 xMEO2 + #.700 xHCHO + #.301 xCCHO + #.470 xRCHO + #.005 xACET + #.119 xPROD2 + #.026 xMACR + #.008 xMVK + #.006 xIPRD + yROOH + #.822 XC	3.29e-11	6.18e-12	-1.00	
BL07	OLE1 + O3 = #.193 OH + #.116 HO2 + #.104 MEO2 + #.063 RO2C + #.004 {RO2XC + zRNO3} + #.368 CO + #.125 CO2 + #.500 HCHO + #.147 CCHO + #.353 RCHO + #.006 MEK + #.189 PROD2 + #.185 HCOOH + #.022 CCOOH + #.112 RCOOH + #.040 xHO2 + #.007 xCCHO + #.031 xRCHO + #.002 xACET + #.044 yR6OOH + #.69 XC	1.09e-17	3.15e-15	3.38	
BL08	OLE1 + NO3 = #1.312 RO2C + #.176 {RO2XC + zRNO3} + #.824 xHO2 + #.009 xCCHO + #.002 xRCHO + #.024 xACET + #.546 xRNO3 + yR6OOH + #.454 XN + #.572 XC	1.44e-14	4.73e-13	2.08	
BL09	OLE1 + O3P = #.450 RCHO + #.437 MEK + #.113 PROD2 + #1.224 XC	5.02e-12	1.49e-11	0.65	
BL10	OLE2 + OH = #.966 RO2C + #.086 {RO2XC + zRNO3} + #.914 xHO2 + #.209 xHCHO + #.787 xCCHO + #.483 xRCHO + #.136 xACET + #.076 xMEK + #.021 xPROD2 + #.027 xMACR + #.002 xMVK + #.037 xIPRD + yR6OOH + #.113 XC	6.41e-11	1.26e-11	-0.97	

Table A-7.Listing of reactions and rate parameters used for the lumped model species in the fixed<br/>parameter version of the lumped SAPRC-07 mechanism.

Table A-7 (continued)

Label	Reaction and Products [a]	Rate Parameters [b]				
Lauei	Reaction and Floducts [a]	k(298)	А	Ea		
BL11	OLE2 + O3 = #.421 OH + #.093 HO2 + #.290 MEO2 + #.199 RO2C + #.003 {RO2XC + zRNO3} + #.296 CO + #.162 CO2 + #.152 HCHO + #.426 CCHO + #.316 RCHO + #.048 ACET + #.031 MEK + #.042 PROD2 + #.028 MACR + #.021 MVK + #.033 HCOOH + #.061 CCOOH + #.222 RCOOH + #.039 xHO2 + #.147 xMECO3 + #.007 xRCO3 + #.108 xHCHO + #.066 xCCHO + #.019 xRCHO + #.196 yR6OOH + #.133 XC	1.24e-16	8.15e-15	2.49		
BL12	OLE2 + NO3 = #1.185 RO2C + #.136 {RO2XC + zRNO3} + #.409 xNO2 + #.423 xHO2 + #.033 xMEO2 + #.074 xHCHO + #.546 xCCHO + #.153 xRCHO + #.110 xACET + #.002 xMEK + #.026 xMVK + #.007 xIPRD + #.322 xRNO3 + yR6OOH + #.270 XN + #.117 XC	7.70e-13	2.15e-13	-0.76		
BL13	OLE2 + O3P = #.014 HO2 + #.013 RO2C + #.074 RCHO + #.709 MEK + #.203 PROD2 + #.007 xHO2 + #.007 xMACO3 + #.006 xCO + #.006 xMACR + #.014 yR6OOH + #.666 XC	2.06e-11	1.43e-11	-0.22		
BL14	ARO1 + OH = #.283 OH + #.166 HO2 + #.483 RO2C + #.068 {RO2XC + zRNO3} + #.166 CRES + #.283 AFG3 + #.483 xHO2 + #.217 xGLY + #.138 xMGLY + #.049 xBALD + #.079 xPROD2 + #.164 xAFG1 + #.192 xAFG2 + #.150 yR6OOH + #.402 yRAOOH+ #.004 XC	6.18e-12				
BL15	ARO2 + OH = #.199 OH + #.108 HO2 + #.582 RO2C + #.111 RO2XC + #.111 zRNO3 + #.108 CRES + #.199 AFG3 + #.582 xHO2 + #.111 xGLY + #.291 xMGLY + #.104 xBACL + #.033 xBALD + #.042 xPROD2 + #.223 xAFG1 + #.211 xAFG2 + #.074 xAFG3 + #.090 yR6OOH + #.603 yRAOOH+ #1.503 XC	2.20e-11				
BL16	TERP + OH = #1.147 RO2C + #.2 {RO2XC + zRNO3} + #.759 xHO2 + #.042 xRCO3 + #.002 xCO + #.264 xHCHO + #.533 xRCHO + #.036 xACET + #.005 xMEK + #.255 xPROD2 + #.009 xMGLY + #.014 xBACL + #.002 xMVK + #.001 xIPRD + yR6OOH + #5.055 XC	7.98e-11	1.87e-11	-0.86		
BL17	TERP + O3 = #.585 OH + #.052 HO2 + #.875 RO2C + #.203 RO2XC + #.203 zRNO3 + #.166 CO + #.045 CO2 + #.079 HCHO + #.004 MEK + #.409 PROD2 + #.107 HCOOH + #.043 RCOOH + #.067 xHO2 + #.126 xMECO3 + #.149 xRCO3 + #.019 xCO + #.150 xHCHO + #.220 xRCHO + #.165 xACET + #.001 xGLY + #.002 xMGLY + #.055 xBACL + #.001 xMACR + #.001 xIPRD + #.545 yR6OOH + #3.526 XC	6.99e-17	1.02e-15	1.60		
BL18	TERP + NO3 = #1.508 RO2C + #.397 RO2XC + #.397 zRNO3 + #.422 xNO2 + #.162 xHO2 + #.019 xRCO3 + #.010 xCO + #.017 xHCHO + #.001 xCCHO + #.509 xRCHO + #.174 xACET + #.001 xMGLY + #.003 xMACR + #.001 xMVK + #.002 xIPRD + #.163 xRNO3 + yR6OOH + #4.476 XC + #.415 XN	6.53e-12	1.28e-12	-0.97		
BL19	TERP + O3P = #.147 RCHO + #.853 PROD2 + #4.441 XC	3.71e-11				

Table A-7 (continued)

Labal	Paration and Products [a]	Rate P	Parameters [b] A Ea			
Label	Reaction and Products [a]	k(298)	А	Ea		
Reactions	Added to the Base Mechanism with Chlorine Chemistry					
CL01	ALK1 + CL = HCL + RO2C + xHO2 + xCCHO + yROOH	5.95e-11	8.30e-11	0.20		
CL02	ALK2 + CL = HCL + #.970 RO2C + #.030 RO2XC + #.030 zRNO3 + #.970 xHO2 + #.482 xRCHO + #.488 xACET + yROOH + #090 XC	1.37e-10	1.20e-10	-0.08		
CL03	ALK3 + CL = HCL + #1.361 RO2C + #.07 {RO2XC + zRNO3} + #.836 xHO2 + #.094 xTBUO + #.078 xHCHO + #.341 xCCHO + #.343 xRCHO + #.075 xACET + #.253 xMEK + yROOH + #.178 XC	1.86e-10				
CL04	ALK4 + CL = HCL + #1.744 RO2C + #.161 {RO2XC + #.161 zRNO3} + #.831 xHO2 + #.004 xMEO2 + #.004 xMECO3 + #.002 xCO + #.036 xHCHO + #.297 xCCHO + #.421 xRCHO + #.256 xACET + #.078 xMEK + #.114 xPROD2 + yR6OOH + #.363 XC	2.58e-10				
CL05	ALK5 + CL = HCL + #1.538 RO2C + #.348 {RO2XC + zRNO3} + #.652 xHO2 + #.021 xHCHO + #.074 xCCHO + #.250 xRCHO + #.041 xACET + #.038 xMEK + #.392 xPROD2 + yR6OOH + #2.366 XC	4.19e-10				
CL06	OLE1 + CL = #.325 HCL + #1.462 RO2C + #.105 {RO2XC + zRNO3} + #.895 xHO2 + #.027 xHCHO + #.159 xCCHO + #.056 xRCHO + #.194 xMACR + #.015 xMVK + #.030 xIPRD + #.218 xCLCCHO + #.383 xCLACET + yR6OOH + #1.286 XC	3.64e-10				
CL07	OLE2 + CL = #.304 HCL + #1.536 RO2C + #.126 {RO2XC + zRNO3} + #.410 xHO2 + #.001 xMEO2 + #.463 xCL + #.082 xHCHO + #.573 xCCHO + #.463 xRCHO + #.062 xMVK + #.204 xIPRD + #.146 xCLACET + yR6OOH + #080 XC	3.89e-10				
CL08	ARO1 + CL = #.881 RO2C + #.119 {RO2XC + zRNO3} + #.881 xHO2 + #.671 xBALD + #.210 xPROD2 + yR6OOH+ #.329 XC	1.02e-10				
CL09	ARO2 + CL = #.842 RO2C + #.158 {RO2XC + zRNO3} + #.842 xHO2 + #.614 xBALD + #.227 xPROD2 + yR6OOH+ #2.392 XC	1.92e-10				
CL10	TERP + CL = #.548 HCL + #2.258 RO2C + #.582 RO2XC + #.582 zRNO3 + #.252 xHO2 + #.034 xMECO3 + #.050 xRCO3 + #.016 xMACO3 + #.068 xCL + #.035 xCO + #.158 xHCHO + #.185 xRCHO + #.274 xACET + #.007 xGLY + #.003 xBACL + #.006 xAFG1 + #.006 xAFG2 + #.003 xMVK + #.158 xIPRD + #.109 xCLCCHO + yROOH + #3.55 XC	5.97e-10				

- [a] Format of reaction listing: "=" separates reactants from products; "#number" indicates stoichiometric coefficient, "#coefficient {product list}" means that the stoichiometric coefficient is applied to all the products listed.
- [b] The rate constants are given by  $k(T) = A \cdot e^{-Ea/RT}$ , where the units of k and A are cm³ molec⁻¹ s⁻¹, Ea are kcal mol⁻¹, T is °K, and R=0.0019872 kcal mol⁻¹ deg⁻¹.

# APPENDIX B. MECHANISM AND REACTIVITY LISTINGS FOR INDIVIDUAL VOCS

This Appendix contains the tables documenting the mechanisms and giving the calculated atmospheric reactivity values and associated codes for the individual VOCs for which mechanistic assignments have been made. These tables are also available in electronic form in an Excel file, as discussed in Appendix D. Because of their size, Table B-2 and Table B-3 are only available in this electronic format.

Description	CAS	MWt	Ð		Codes [	-	• •				g / gm VOC)
			Rep	k a	Expt	Bias	Unc	MIR	MOIR	EBIR	Base
carbon monoxide	630-08-0	28.01	Exp	1	2	0	1		0.038		$0.035 {\pm} 0.007$
methane	74-82-8	16.04	Exp	1		0	6	0.014	0.008	0.006	$0.008 \pm 0.002$
ethane	74-84-0	30.07	Exp	1	3	0	1	0.26	0.182	0.132	$0.163 \pm 0.043$
propane	74-98-6	44.10	Exp	1	3	0	1	0.46	0.32	0.23	$0.28 \pm 0.07$
n-butane	106-97-8	58.12	Exp	1	2	0	1	1.08	0.71	0.48	$0.62 \pm 0.17$
n-pentane	109-66-0	72.15	Exp	1		0	6	1.21	0.80	0.51	$0.69 \pm 0.20$
n-hexane	110-54-3	86.18	Exp	1	3	0	2	1.13	0.76	0.44	0.63±0.21
n-heptane	142-82-5	100.20	Exp	1		0	6	0.97	0.64	0.33	0.51±0.20
n-octane	111-65-9	114.23	Exp	1	1	0	2	0.80	0.53	0.23	$0.40{\pm}0.18$
n-nonane	111-84-2	128.26	Exp	1		0,+	6 a	0.68	0.45	0.171	0.32±0.17
n-decane	124-18-5	142.28	Exp	1		0,+	6 a	0.59	0.39	0.129	0.27±0.16
n-undecane	1120-21-4	156.31	Exp	1		0,+	6 a	0.52	0.35	0.104	0.23±0.15
n-dodecane	112-40-3	170.33	Exp	1	2	0,+	3 a	0.47	0.32	0.088	0.21±0.14
n-tridecane	629-50-5	184.36	Exp	1		0,+	6 a	0.45	0.30	0.083	0.20±0.14
n-tetradecane	629-59-4	198.39	Exp	1	2	0,+	3 a	0.43	0.29	0.084	0.194±0.134
n-pentadecane	629-62-9	212.41	Exp	1	4	0,+	3 a	0.42	0.28	0.085	0.189±0.129
n-c16	544-76-3	226.44	AdjP	1	3	0,+	3 a	0.36	0.25	0.051	0.156±0.135
n-c17	629-78-7	240.47	LM			0,+	7 a	0.34	0.24	0.048	0.147±0.127
n-c18	593-45-3	254.49	LM			0,+	7 a	0.32	0.23	0.046	0.138±0.120
n-c19	629-92-5	268.52	LM			0,+	7 a	0.31	0.21	0.043	0.131±0.114
n-c20	112-95-8	282.55	LM			0,+	7 a	0.29	0.20	0.041	0.125±0.108
n-c21	629-94-7	296.57	LM			0,+	7 a	0.28		0.039	0.119±0.103
n-c22	629-97-0	310.60	LM			0,+	7 a	0.27		0.037	0.113±0.098
isobutane	75-28-5	58.12	Exp	1	3	0	2	1.18	0.70	0.48	0.63±0.16
branched c5 alkanes	, 0 20 0	72.15	LM	-	5	0	8	1.35	0.88	0.61	0.78±0.20
neopentane	463-82-1	72.15	Exp	1		0	6	0.65	0.38	0.26	0.34±0.09
iso-pentane	78-78-4	72.15	Exp	1		0	6	1.35	0.88	0.61	0.78±0.20
branched c6 alkanes	/0/01	86.18	LM	1		0	8	1.22	0.77	0.51	0.67±0.18
2,2-dimethyl butane	75-83-2	86.18	Exp	1		0 0	6	1.11	0.67	0.43	0.59±0.17
2,3-dimethyl butane	79-29-8	86.18	Exp	1		0	6	0.90	0.61	0.41	0.53±0.13
2-methyl pentane	107-83-5	86.18	Exp	1		0	6	1.40	0.84	0.52	$0.33\pm0.13$ $0.72\pm0.23$
3-methylpentane	96-14-0	86.18	Exp	1		0	6	1.69	1.04	0.68	0.91±0.26
branched c7 alkanes	90 14 0	100.20	LM	1		0	8	1.37	0.81	0.00	$0.51\pm0.20$ $0.68\pm0.23$
2,2,3-trimethyl butane	464-06-2	100.20	Exp	1		0	6	1.05	0.62	0.39	0.54±0.15
2,2-dimethyl pentane	590-35-2	100.20	Ехр	1		0	6	1.03	0.62	0.39	$0.54\pm0.13$ $0.53\pm0.17$
2,3-dimethyl pentane	565-59-3	100.20	Ехр	1		0	7	1.25	0.03	0.38	$0.55\pm0.17$ 0.66±0.19
2,4-dimethyl pentane	108-08-7	100.20	Exp Exp	1		0	6	1.25	0.77	0.48	$0.00\pm0.19$ $0.72\pm0.22$
2-methyl hexane	591-76-4	100.20	AdjP	1		0	7	1.40	0.64	0.31	$0.72\pm0.22$ 0.55±0.20
3,3-dimethyl pentane	562-49-2	100.20	Exp			0	7	1.09	0.08	0.37	$0.33\pm0.20$ 0.61±0.18
	589-34-4	100.20	-			0	7	1.12	0.70	0.43	$0.01\pm0.18$ 0.74±0.25
3-methyl hexane 3-ethylpentane		100.20	Exp Exp			0	7	1.50	1.03	0.51	$0.74 \pm 0.23$ $0.89 \pm 0.28$
branched c8 alkanes	617-78-7	114.23	Exp I M					1.78	0.77		
	594-82-1		LM Evn	1		0 0	8	0.30		0.40 0.101	$0.63 \pm 0.24$ 0.151 \pm 0.053
2,2,3,3-tetramethyl butane		114.23	Exp Exp	1	2		6		0.183		$0.151 \pm 0.053$ 0.58 \pm 0.18
2,2,4-trimethyl pentane	540-84-1	114.23	Exp Evr	1	3	0	2	1.20	0.67	0.41	$0.58 \pm 0.18$
2,2-dimethyl hexane	590-73-8 565 75 3	114.23	Exp Exp	1		0	6	0.94	0.55	0.29	$0.45 \pm 0.17$
2,3,4-trimethyl pentane	565-75-3	114.23	Exp	1		0	6	0.95	0.60	0.35	0.50±0.16

Table B-1.Listing of detailed model species, their representation in the model, and calculated<br/>atmospheric reactivity values in various reactivity scales

2,4-dimethyl hexane $589-43-5$ $114.23$ Exp07 $1.61$ $0.90$ $0.48$ 2,5-dimethyl hexane $592-13-2$ $114.23$ Exp07 $1.34$ $0.78$ $0.42$ 2-methyl heptane $592-27-8$ $114.23$ Exp07 $0.97$ $0.61$ $0.29$ 3-methyl heptane $589-81-1$ $114.23$ Exp07 $1.12$ $0.70$ $0.35$ 4-methyl heptane $589-53-7$ $114.23$ Exp07 $1.14$ $0.68$ $0.34$ 2,3,3-trimethylpentane $560-21-4$ $114.23$ Exp07 $1.14$ $0.68$ $0.34$ 2,2,3-trimethylpentane $563-16-6$ $114.23$ Exp07 $1.15$ $0.68$ $0.38$ 2,2,3-trimethyl-pentane $564-02-3$ $114.23$ Exp07 $1.40$ $0.83$ $0.48$ 3,4-dimethylhexane $583-48-2$ $114.23$ Exp07 $1.40$ $0.83$ $0.48$ 3,ethyl 2-methyl pentane $609-26-7$ $114.23$ Exp07 $1.24$ $0.72$ $0.41$ branched c9 alkanes $128.26$ LM08 a $1.03$ $0.61$ $0.27$	$\begin{array}{c} 0.55 \pm 0.20 \\ 0.74 \pm 0.28 \\ 0.64 \pm 0.24 \\ 0.48 \pm 0.20 \\ 0.55 \pm 0.22 \\ 0.54 \pm 0.22 \\ 0.51 \pm 0.15 \\ 0.57 \pm 0.20 \\ 0.56 \pm 0.18 \\ 0.70 \pm 0.23 \\ 0.61 \pm 0.21 \end{array}$
2,4-dimethyl hexane $589-43-5$ $114.23$ Exp07 $1.61$ $0.90$ $0.48$ 2,5-dimethyl hexane $592-13-2$ $114.23$ Exp07 $1.34$ $0.78$ $0.42$ 2-methyl heptane $592-27-8$ $114.23$ Exp07 $0.97$ $0.61$ $0.29$ 3-methyl heptane $589-81-1$ $114.23$ Exp07 $1.12$ $0.70$ $0.35$ 4-methyl heptane $589-53-7$ $114.23$ Exp07 $1.14$ $0.68$ $0.34$ 2,3,3-trimethylpentane $560-21-4$ $114.23$ Exp07 $1.14$ $0.68$ $0.34$ 2,2,3-trimethylpentane $563-16-6$ $114.23$ Exp07 $1.15$ $0.68$ $0.38$ 2,2,3-trimethyl-pentane $564-02-3$ $114.23$ Exp07 $1.40$ $0.83$ $0.48$ 3,4-dimethylhexane $583-48-2$ $114.23$ Exp07 $1.40$ $0.83$ $0.48$ 3,ethyl 2-methyl pentane $609-26-7$ $114.23$ Exp07 $1.24$ $0.72$ $0.41$ branched c9 alkanes $128.26$ LM08a $1.03$ $0.61$ $0.27$	$0.74\pm0.28$ $0.64\pm0.24$ $0.48\pm0.20$ $0.55\pm0.22$ $0.54\pm0.22$ $0.51\pm0.15$ $0.57\pm0.20$ $0.56\pm0.18$ $0.70\pm0.23$ $0.61\pm0.21$
2,5-dimethyl hexane592-13-2114.23Exp071.340.780.422-methyl heptane592-27-8114.23Exp070.970.610.293-methyl heptane589-81-1114.23Exp071.120.700.354-methyl heptane589-53-7114.23Exp071.140.680.342,3,3-trimethylpentane560-21-4114.23Exp071.150.680.373,3-dimethylhexane563-16-6114.23Exp071.150.680.382,2,3-trimethyl-pentane564-02-3114.23Exp071.140.660.393,4-dimethylhexane583-48-2114.23Exp071.400.830.483-ethyl 2-methyl pentane609-26-7114.23Exp071.240.720.41branched c9 alkanes128.26LM08a1.030.610.27	$0.48\pm0.20$ $0.55\pm0.22$ $0.54\pm0.22$ $0.51\pm0.15$ $0.57\pm0.20$ $0.56\pm0.18$ $0.70\pm0.23$ $0.61\pm0.21$
3-methyl heptane589-81-1114.23Exp071.120.700.354-methyl heptane589-53-7114.23Exp071.140.680.342,3,3-trimethylpentane560-21-4114.23Exp070.950.600.373,3-dimethylhexane563-16-6114.23Exp071.150.680.382,2,3-trimethyl-pentane564-02-3114.23Exp071.140.660.393,4-dimethylhexane583-48-2114.23Exp071.400.830.483-ethyl 2-methyl pentane609-26-7114.23Exp071.240.720.41branched c9 alkanes128.26LM08 a1.030.610.27	$0.55\pm0.22$ $0.54\pm0.22$ $0.51\pm0.15$ $0.57\pm0.20$ $0.56\pm0.18$ $0.70\pm0.23$ $0.61\pm0.21$
4-methyl heptane589-53-7114.23Exp071.140.680.342,3,3-trimethylpentane560-21-4114.23Exp070.950.600.373,3-dimethylhexane563-16-6114.23Exp071.150.680.382,2,3-trimethyl-pentane564-02-3114.23Exp071.140.660.393,4-dimethylhexane583-48-2114.23Exp071.400.830.483-ethyl 2-methyl pentane609-26-7114.23Exp071.240.720.41branched c9 alkanes128.26LM08 a1.030.610.27	$0.54\pm0.22$ $0.51\pm0.15$ $0.57\pm0.20$ $0.56\pm0.18$ $0.70\pm0.23$ $0.61\pm0.21$
2,3,3-trimethylpentane560-21-4114.23Exp070.950.600.373,3-dimethylhexane563-16-6114.23Exp071.150.680.382,2,3-trimethyl-pentane564-02-3114.23Exp071.140.660.393,4-dimethylhexane583-48-2114.23Exp071.400.830.483-ethyl 2-methyl pentane609-26-7114.23Exp071.240.720.41branched c9 alkanes128.26LM08 a1.030.610.27	0.51±0.15 0.57±0.20 0.56±0.18 0.70±0.23 0.61±0.21
3,3-dimethylhexane563-16-6114.23Exp071.150.680.382,2,3-trimethyl-pentane564-02-3114.23Exp071.140.660.393,4-dimethylhexane583-48-2114.23Exp071.400.830.483-ethyl 2-methyl pentane609-26-7114.23Exp071.240.720.41branched c9 alkanes128.26LM08 a1.030.610.27	0.57±0.20 0.56±0.18 0.70±0.23 0.61±0.21
2,2,3-trimethyl-pentane564-02-3114.23Exp071.140.660.393,4-dimethylhexane583-48-2114.23Exp071.400.830.483-ethyl 2-methyl pentane609-26-7114.23Exp071.240.720.41branched c9 alkanes128.26LM08 a1.030.610.27	0.56±0.18 0.70±0.23 0.61±0.21
3,4-dimethylhexane583-48-2114.23Exp071.400.830.483-ethyl 2-methyl pentane609-26-7114.23Exp071.240.720.41branched c9 alkanes128.26LM08 a1.030.610.27	0.70±0.23 0.61±0.21
3-ethyl 2-methyl pentane609-26-7114.23Exp071.240.720.41branched c9 alkanes128.26LM08 a1.030.610.27	0.61±0.21
branched c9 alkanes 128.26 LM 0 8 a 1.03 0.61 0.27	
2.25 trimethyl haven $2522.04.0$ $122.26$ Even $0.72.1.05$ $0.50.0.21$	$0.47 \pm 0.21$
2,2,5-trimethyl hexane 3522-94-9 128.26 Exp 0 7a 1.05 0.59 0.31	0.49±0.18
2,3,5-trimethyl hexane 1069-53-0 128.26 AdjP 1 0 6 a 1.12 0.66 0.34	0.54±0.20
	0.56±0.24
2-methyl octane 3221-61-2 128.26 Exp 1 0,+ 6a 0.73 0.47 0.182	0.34±0.18
	0.57±0.20
	0.66±0.27
	0.51±0.22
	0.40±0.19
	0.58±0.22
	0.50±0.20
4,4-dimethylheptane 1068-19-5 128.26 Exp 0 7a 1.18 0.65 0.33	0.53±0.22
2,2-dimethylheptane 1071-26-7 128.26 Exp 0 7a 0.92 0.53 0.26	0.42±0.17
2,2,4-trimethylhexane 16747-26-5 128.26 Exp 0 7 a 1.17 0.64 0.31	0.52±0.21
2,6-dimethylheptane 1072-05-5 128.26 Exp 0 7 a 0.94 0.55 0.25	0.43±0.19
2,3-dimethylheptane 3074-71-3 128.26 Exp 0 7 a 0.98 0.61 0.30	0.48±0.20
2,5-dimethylheptane 2216-30-0 128.26 Exp 0 7 a 1.23 0.73 0.36	0.58±0.24
3-methyloctane 2216-33-3 128.26 Exp 0 7 a 0.88 0.55 0.24	0.42±0.20
3,4-dimethylheptane 922-28-1 128.26 Exp 0 7 a 1.13 0.69 0.35	0.55±0.21
3-ethylheptane 15869-80-4 128.26 Exp 0 7 a 0.99 0.60 0.27	0.46±0.21
branched c10 alkanes 142.28 LM 0 8 a 0.83 0.50 0.20	0.37±0.19
2,4,6-trimethyl heptane 2613-61-8 142.28 Exp 0 7 a 1.17 0.64 0.28	0.50±0.23
2,4-dimethyl octane 4032-94-4 142.28 Exp 0 7 a 0.92 0.54 0.22	$0.41 \pm 0.20$
2,6-dimethyl octane 2051-30-1 142.28 Exp 1 2 0,+ 2 a 0.97 0.56 0.25	0.43±0.21
	0.28±0.17
3,4-diethyl hexane 19398-77-7 142.28 Exp 1 2 0,+ 2 a 0.81 0.49 0.24	0.38±0.16
3-methyl nonane 5911-04-6 142.28 Exp 0 7 a 0.66 0.42 0.145	0.30±0.17
	0.34±0.18
4-propyl heptane 3178-29-8 142.28 Exp 0 7 a 0.91 0.54 0.23	$0.41 \pm 0.20$
2,4,4-trimethylheptane 142.28 Exp 0 7 a 1.22 0.65 0.31	0.53±0.22
	0.53±0.21
	0.46±0.19
1	0.47±0.21
	0.33±0.16
	$0.46 \pm 0.20$
	0.54±0.21
	0.37±0.18
2,3-dimethyloctane 7146-60-3 142.28 Exp 0 7 a 0.76 0.48 0.20	0.36±0.18

Description	CAS	MWt	Rep	odes [a Expt	-	Unc		ctivity MOIR	č	/ gm VOC) Base
2,5-dimethyloctane		142.28	Exp		0	7 a	0.92	0.55	0.22	0.41±0.21
2-methyl-3-ethylheptane	14676-29-0	142.28	Exp		0	7 a	0.89	0.54	0.24	0.41±0.19
4-ethyloctane	15869-86-0	142.28	AdjP		0	7 a	0.68	0.44	0.131	0.30±0.19
branched c11 alkanes		156.31	LM		0	8 a	0.63	0.40	0.130	0.28±0.17
2,3,4,6-tetramethyl heptane	61868-54-0	156.31	Exp		0	7 a	1.00	0.59	0.27	0.46±0.21
2,6-dimethyl nonane	17302-28-2	156.31	Exp		0	7 a	0.69	0.42	0.149	0.30±0.17
3,5-diethyl heptane	61869-02-1	156.31	Exp		0	7 a	0.99	0.58	0.23	$0.43 \pm 0.22$
3-methyl decane	13151-34-3	156.31	Exp		0	7 a	0.55	0.36	0.106	0.24±0.16
4-methyl decane	2847-72-5	156.31	Exp		0	7 a	0.59	0.38	0.118	0.26±0.16
branched c12 alkanes		170.33	LM		0	8 a	0.53	0.35	0.077	0.22±0.17
2,3,5,7-tetramethyl octane	62199-32-0	170.33	Exp		0	7 a	0.81	0.47	0.174	0.34±0.19
2,6-diethyl octane	62183-94-2	170.33	Exp		0	7 a	0.86	0.51	0.22	0.39±0.19
3,6-dimethyl decane	17312-53-7	170.33	AdjP		0	7 a	0.59	0.38	0.089	0.24±0.18
3-methyl undecane	1002-43-3	170.33	Exp		0	7 a	0.50	0.33	0.091	0.22±0.15
5-methyl undecane	1632-70-8	170.33	AdjP		0	7 a	0.46	0.31	0.040	0.179±0.167
branched c13 alkanes		184.36	LM		0	8 a	0.51	0.33	0.084	0.21±0.15
2,3,6-trimethyl 4-isopropyl heptane		184.36	Exp		0	7 a	0.83	0.48	0.20	0.36±0.18
2,4,6,8-tetramethyl nonane	14638-54-1	184.36	AdjP		0	7 a	0.66	0.38	0.105	0.26±0.18
3,6-dimethyl undecane	17301-28-9	184.36	Exp		0	7 a	0.60	0.37	0.119	0.26±0.16
3,7-diethyl nonane		184.36	Exp		0	7 a	0.79	0.45	0.176	0.34±0.18
3-methyl dodecane	17312-57-1	184.36	Exp		0	7 a	0.46	0.31	0.082	0.20±0.14
5-methyl dodecane	17453-93-9	184.36	AdjP		0	7 a	0.38	0.26	0.017	0.143±0.155
branched c14 alkanes		198.39	ĹŇ		0	8 a	0.47	0.30	0.077	0.20±0.14
2,4,5,6,8-pentamethyl nonane		198.39	Exp		0	7 a	0.84	0.51	0.20	0.37±0.20
2-methyl 3,5-diisopropyl heptane		198.39	AdjP		0	7 a	0.47	0.30	0.066	0.189±0.149
3,7-dimethyl dodecane	82144-67-0	198.39	Exp		0	7 a	0.54	0.34	0.107	0.23±0.15
3,8-diethyl decane	6224-52-8	198.39	AdjP		0	7 a	0.50	0.33	0.076	0.21±0.16
3-methyl tridecane	6418-41-3	198.39	Exp		0	7 a	0.43	0.29	0.077	$0.188 \pm 0.135$
6-methyl tridecane	13287-21-3	198.39	AdjP		0	7 a	0.37	0.25	0.019	0.139±0.150
branched c15 alkanes		212.41	LM		0	8 a	0.42	0.28	0.067	0.179±0.136
2,6,8-trimethyl 4-isopropyl nonane		212.41	Exp		0	7 a	0.54	0.33	0.099	0.23±0.15
3,7-dimethyl tridecane		212.41	Exp		0	7 a	0.47	0.30	0.091	$0.20{\pm}0.14$
3,9-diethyl undecane	13286-72-1	212.41	Exp		0	7 a	0.43	0.29	0.078	$0.188 \pm 0.136$
3-methyl tetradecane	18435-22-8	212.41	Exp		0	7 a	0.40	0.27	0.074	$0.178 \pm 0.129$
6-methyl tetradecane	26730-16-5	212.41	AdjP		0	7 a	0.34	0.24	0.015	$0.127 \pm 0.142$
branched c16 alkanes		226.44	LM		0	8 a	0.40	0.26	0.074	$0.174 \pm 0.126$
2,7-dimethyl 3,5-diisopropyl heptane		226.44	AdjP		0	7 a	0.44	0.28	0.057	0.176±0.147
3-methyl pentadecane	2882-96-4	226.44	Exp		0	7 a	0.38	0.26	0.072	$0.170{\pm}0.122$
4,8-dimethyl tetradecane	175032-36-7	226.44	Exp		0	7 a	0.41	0.27	0.076	$0.180{\pm}0.129$
7-methyl pentadecane	6165-40-8	226.44	Exp		0	7 a	0.38	0.26	0.071	$0.168 \pm 0.123$
branched c17 alkanes		240.47	LM		0	8 a	0.37	0.25	0.069	$0.164 \pm 0.118$
branched c18 alkanes		254.49	LM		0	8 a	0.35	0.24	0.066	$0.155 \pm 0.112$
branched c19 alkanes		268.52	LM		0	8 a	0.33	0.22	0.062	$0.147 \pm 0.106$
branched c20 alkanes		282.55	LM		0	8 a	0.32	0.21	0.059	$0.140 \pm 0.101$
branched c21 alkanes		296.57	LM		0	8 a	0.30	0.20	0.056	0.133±0.096

Description	CAS	MWt			Codes [	-					/ gm VOC)
Ĩ			Rep	k a	Expt	Bias	Unc	MIR	MOIR	EBIR	Base
branched c22 alkanes		310.60	LM			0	8 a	0.29	0.193	0.054	$0.127 \pm 0.092$
cyclopropane	75-19-4	42.08	Exp	1		0	6	0.081	0.056	0.039	$0.049 \pm 0.014$
cyclobutane	287-23-0	56.11	Exp	1		0	6	1.11	0.72	0.48	0.63±0.21
cyclopentane	287-92-3	70.13	AdjP	1		0	6	2.24	1.31	0.82	1.14±0.35
c6 cycloalkanes		84.16	LM			0	8	1.14	0.73	0.41	0.60±0.21
cyclohexane	110-82-7	84.16	AdjP	1	2	0	2	1.14	0.73	0.41	0.60±0.21
isopropyl cyclopropane	3638-35-5	84.16	Exp	1		0	6	1.14	0.74	0.49	0.65±0.18
methylcyclopentane	96-37-7	84.16	AdjP			0	7	2.05	1.14	0.66	0.97±0.33
1,1-dimethylcyclopentane	1638-26-2	98.19	AdjP			0	7	0.99	0.58	0.29	0.47±0.19
1,2-dimethylcyclopentane	2452-99-5	98.19	AdjP			0	7	1.86	1.00	0.54	0.84±0.32
c7 cycloalkanes	2102 99 0	98.19	LM			0	, 7	1.56	0.90	0.46	$0.72\pm0.29$
1,3-dimethyl cyclopentane	2453-00-1	98.19	AdjP			0	7	1.81	0.97	0.51	0.80±0.31
cycloheptane	291-64-5	98.19	AdjP	1		0	6	1.80	1.00	0.53	$0.82\pm0.32$
ethyl cyclopentane	1640-89-7	98.19	AdjP	1		0	7	1.87	1.00	0.55	$0.85\pm0.32$
methylcyclohexane	1040-89-7	98.19	AdjP	1		0	6	1.56	0.90	0.35	$0.33\pm0.33$ 0.72 $\pm0.29$
c8 bicycloalkanes	108-87-2	110.20	LM	1		0	8	1.30	0.90	0.40	$0.72\pm0.23$ $0.65\pm0.25$
1,1,2-trimethylcyclopentane	4259-00-1	110.20					8 7	1.02	0.80	0.41	$0.03\pm0.23$ $0.46\pm0.20$
551	4239-00-1 4516-69-2		Exp Evp			0	7	0.92	0.58	0.27	$0.40\pm0.20$ $0.41\pm0.19$
1,1,3-trimethylcyclopentane		112.21	Exp			0	7				
1,1-dimethyl cyclohexane	590-66-9	112.21	Exp			0		1.12	0.65	0.31	$0.51\pm0.22$
1,2,3-trimethylcyclopentane		112.21	Exp			0	7	1.50	0.83	0.41	$0.67 \pm 0.27$
1,2,4-trimethylcyclopentane		112.21	Exp			0	7	1.41	0.76	0.36	0.61±0.26
1-methyl-3-ethylcyclopentane		112.21	AdjP			0	7	1.51	0.82	0.39	0.66±0.29
1,2-dimethylcyclohexane	583-57-3	112.21	AdjP			0	7	1.27	0.77	0.35	0.59±0.27
1,4-dimethylcyclohexane	589-90-2	112.21	AdjP			0	7	1.48	0.81	0.37	0.64±0.29
c8 cycloalkanes		112.21	LM			0	8	1.35	0.77	0.38	0.62±0.26
1,3-dimethyl cyclohexane	591-21-9	112.21	AdjP			0	7	1.38	0.76	0.34	0.59±0.28
cyclooctane	292-64-8	112.21	AdjP	1		0	6	1.31	0.74	0.32	0.57±0.27
ethylcyclohexane	1678-91-7	112.21	Exp			0	7	1.35	0.77	0.38	$0.62 \pm 0.26$
propyl cyclopentane	2040-96-2	112.21	AdjP			0	7	1.55	0.84	0.40	$0.67 \pm 0.30$
cis-hydrindane;	496-10-6	124.22	AdjP			0	7 a	1.16	0.64	0.23	$0.47 \pm 0.27$
bicyclo[4.3.0]nonane											
c9 bicycloalkanes		124.22	LM			0	8 a	1.25	0.71	0.31	$0.55 \pm 0.26$
1,2,3-trimethylcyclohexane	1678-97-3	126.24	AdjP			0	7 a	1.08	0.65	0.26	0.48±0.25
1,3,5-trimethylcyclohexane	1839-63-0	126.24	Exp			0	7 a	1.03	0.57	0.21	$0.42 \pm 0.23$
c9 cycloalkanes		126.24	LM			0	8 a	1.23	0.69	0.31	$0.54 \pm 0.25$
1,1,3-trimethyl cyclohexane	3073-66-3	126.24	Exp	1		0	6 a	1.08	0.60	0.25	$0.46 \pm 0.22$
1-ethyl-4-methyl cyclohexane	e 3728-56-1	126.24	AdjP			0	7 a	1.30	0.72	0.30	$0.55 \pm 0.27$
propyl cyclohexane	1678-92-8	126.24	Exp			0	7 a	1.16	0.67	0.31	$0.52 \pm 0.24$
c10 bicycloalkanes		138.25	LM			0	8 a	0.97	0.57	0.24	$0.43 \pm 0.22$
isobutylclohexane; (2-	1678-98-4	140.27	LM			0	8 a	0.88	0.53	0.22	$0.40 \pm 0.20$
methylpropyl) cyclohexane											
sec-butylcyclohexane	7058-01-7	140.27	LM			0	8 a	0.88	0.53	0.22	$0.40\pm0.20$
c10 cycloalkanes		140.27	LM			0	8 a	0.96	0.56	0.23	$0.42{\pm}0.21$
1,3-diethyl-cyclohexane	1678-99-5	140.27	AdjP			0	7 a	1.13	0.64	0.26	0.48±0.25
1,4-diethyl-cyclohexane	1679-00-1	140.27	Exp			0	7 a	1.11	0.62	0.26	0.47±0.24
1-methyl-3-isopropyl	16580-24-8	140.27	Exp			0	7 a	0.90	0.54	0.22	$0.40\pm0.20$
cyclohexane	-		г								
butyl cyclohexane	1678-93-9	140.27	Exp	1		0	6 a	0.88	0.53	0.22	$0.40\pm0.20$
c11 bicycloalkanes		152.28	LM			0	8 a	0.80	0.48	0.171	0.34±0.20
,~		.= 0				-					

Description	CAS	MWt	Don		Codes [		Una		ctivity MOIR	0	/ gm VOC)
			Rep	ка	Expt		Unc				Base
c11 cycloalkanes		154.29	LM			0	8 a	0.79	0.47	0.169	$0.34 \pm 0.20$
1,3-diethyl-5-methyl cyclohexane	164259-42-1	154.29	Exp			0	7 a	0.93	0.52	0.20	0.38±0.21
1-ethyl-2-propyl cyclohexane	62238-33-9	154.29	AdjP			0	7 a	0.70	0.44	0.140	$0.30 \pm 0.20$
pentyl cyclohexane	4292-92-6	154.29	Exp			0	7 a	0.74	0.45	0.172	$0.33 \pm 0.18$
c12 tricycloalkanes		164.29	LM			0	8 a	0.71	0.42	0.130	$0.29 \pm 0.19$
c12 bicycloalkanes		166.30	LM			0	8 a	0.70	0.42	0.128	$0.29 \pm 0.19$
c12 cycloalkanes		168.32	LM			0	8 a	0.69	0.41	0.127	$0.29 \pm 0.18$
1,3,5-triethyl cyclohexane	164259-43-2	168.32	Exp			0	7 a	0.92	0.51	0.20	$0.38 \pm 0.20$
1-methyl-4-pentyl cyclohexane	75736-67-3	168.32	Exp			0	7 a	0.62	0.38	0.114	0.26±0.17
hexyl cyclohexane	4292-75-5	168.32	AdjP	1	2	0	2 a	0.54	0.34	0.065	0.21±0.18
c13 tricycloalkanes		178.31	LM			0	8 a	0.61	0.38	0.111	0.26±0.17
c13 bicycloalkanes		180.33	LM			0	8 a	0.61	0.37	0.110	0.25±0.17
c13 cycloalkanes		182.35	LM			0	8 a	0.60	0.37	0.109	$0.25 \pm 0.17$
1,3-diethyl-5-propyl cyclohexane		182.35	Exp			0	7 a	0.86	0.48	0.193	0.36±0.19
1-methyl-2-hexyl- cyclohexane	92031-93-1	182.35	Exp			0	7 a	0.49	0.32	0.086	0.21±0.15
heptyl cyclohexane	5617-41-4	182.35	AdjP			0	7 a	0.45	0.30	0.049	0.181±0.164
c14 tricycloalkanes		192.34	ĹŇ			0	8 a	0.57	0.35	0.101	0.24±0.16
c14 bicycloalkanes		194.36	LM			0	8 a	0.57	0.35	0.100	0.23±0.16
c14 cycloalkanes		196.37	LM			0	8 a	0.56	0.34	0.099	0.23±0.16
1,3-dipropyl-5-ethyl cyclohexane		196.37	Exp			0	7 a	0.82	0.46	0.186	0.34±0.18
trans 1-methyl-4-heptyl cyclohexane	205324-73-8	196.37	Exp			0	7 a	0.44	0.29	0.069	0.186±0.147
octyl cyclohexane	1795-15-9	196.37	AdjP		2	0	7 a	0.42	0.28	0.045	0.168±0.155
c15 tricycloalkanes		206.37	LM			0	8 a	0.54	0.33	0.097	0.22±0.15
c15 bicycloalkanes		208.38	LM			0	8 a	0.53	0.33	0.096	0.22±0.15
c15 cycloalkanes		210.40	LM			0	8 a	0.53	0.32	0.095	$0.22 \pm 0.15$
1,3,5-tripropyl cyclohexane		210.40	Exp			0	7 a	0.78	0.43	0.179	0.33±0.17
1-methyl-2-octyl cyclohexane	;	210.40	AdjP			0	7 a	0.42	0.28	0.075	$0.182 \pm 0.137$
nonyl cyclohexane	2883-02-5	210.40	AdjP			0	7 a	0.38	0.26	0.034	$0.149 \pm 0.147$
c16 tricycloalkanes		220.39	LM			0	8 a	0.50	0.31	0.091	0.21±0.14
c16 bicycloalkanes		222.41	LM			0	8 a	0.50	0.31	0.090	$0.21 \pm 0.14$
c16 cycloalkanes		224.43	LM			0	8 a	0.47	0.29		$0.20\pm0.14$
1,3-propyl-5-butyl cyclohexane		224.43	Exp			0	7 a	0.67	0.38	0.152	0.28±0.16
1-methyl-4-nonyl cyclohexane	39762-40-8	224.43	Exp			0	7 a	0.39	0.26	0.065	0.166±0.130
decyl cyclohexane	1795-16-0	224.43	AdjP			0	7 a	0.35	0.24	0.031	$0.138 \pm 0.139$
c17 tricycloalkanes		234.42	LM			0	8 a	0.47	0.29	0.086	$0.20\pm0.14$
c17 bicycloalkanes		236.44	LM			0	8 a	0.47	0.29	0.085	0.20±0.13
c17 cycloalkanes		238.45	LM			0	8 a	0.44	0.28	0.077	$0.184{\pm}0.132$
c18 tricycloalkanes		248.45	LM			0	8 a	0.45	0.27	0.081	0.186±0.128
c18 bicycloalkanes		250.46	LM			0	8 a	0.44	0.27	0.080	$0.185 \pm 0.127$
c18 cycloalkanes		252.48	LM			0	8 a	0.42	0.26	0.073	$0.174 \pm 0.125$
c19 tricycloalkanes		262.47	LM			0	8 a	0.42	0.26	0.076	0.176±0.121

Description	CAS	MWt	Dam		Codes [	-	Una				/ gm VOC)
			Rep	ка	Expt	Blas	Unc	MIK	MOIR	EBIK	Base
c19 bicycloalkanes		264.49	LM			0	8 a	0.42	0.26	0.076	$0.175 \pm 0.120$
c19 cycloalkanes		266.51	LM			0	8 a	0.39	0.25	0.069	$0.165 \pm 0.118$
c20 tricycloalkanes		276.50	LM			0	8 a	0.40	0.25	0.073	$0.167 \pm 0.115$
c20 bicycloalkanes		278.52	LM			0	8 a	0.40	0.24	0.072	$0.166 \pm 0.114$
c20 cycloalkanes		280.53	LM			0	8 a	0.37	0.23	0.066	$0.157 \pm 0.113$
c21 tricycloalkanes		290.53	LM			0	8 a	0.38	0.23	0.069	$0.159 \pm 0.109$
c21 bicycloalkanes		292.54	LM			0	8 a	0.38	0.23	0.069	$0.158 \pm 0.108$
c21 cycloalkanes		294.56	LM			0	8 a	0.36	0.22	0.062	$0.149 \pm 0.107$
c22 tricycloalkanes		304.55	LM			0	8 a	0.36	0.22	0.066	$0.152 \pm 0.104$
c22 bicycloalkanes		306.57	LM			0	8 a	0.36	0.22	0.065	0.151±0.104
c22 cycloalkanes		308.58	LM			0	8 a	0.34	0.21	0.060	$0.142 \pm 0.102$
ethene	74-85-1	28.05	Exp	1	1	0	3 d	8.88	3.72	2.29	3.47±1.29
propene	115-07-1	42.08	Exp	1	1	0	3 d	11.57	4.53	2.79	4.29±1.64
1-butene	106-98-9	56.11	Exp	1	3	0	3 d	9.57	3.83	2.35	3.59±1.32
c4 terminal alkenes		56.11	LM			0	7	9.57	3.83	2.35	3.59±1.32
1-pentene	109-67-1	70.13	Exp	1		0	6 d	7.07	2.87	1.75	$2.67 \pm 0.98$
3-methyl-1-butene	563-45-1	70.13	Exp	1		0	6 d	6.85	2.80	1.72	2.61±0.94
c5 terminal alkenes		70.13	ĹŃ			0	7	7.07	2.87	1.75	$2.67 \pm 0.98$
1-hexene	592-41-6	84.16	Exp	1	4	0	4 d	5.35	2.29	1.41	2.11±0.74
3,3-dimethyl-1-butene	558-37-2	84.16	Exp	1		0	8 d	5.68	2.41	1.50	2.23±0.77
3-methyl-1-pentene	760-20-3	84.16	Exp			0	8	6.00	2.50	1.52	2.31±0.82
4-methyl-1-pentene	691-37-2	84.16	Exp			0	8	5.55	2.28	1.37	2.11±0.77
c6 terminal alkenes		84.16	LM			0	8	5.35	2.29	1.41	2.11±0.74
1-heptene	592-76-7	98.19	AdjP	1		0	8 d	4.29	1.86	1.09	$1.68 \pm 0.61$
3,4-dimethyl-1-pentene	7385-78-6	98.19	Exp			0	8	4.72	1.97	1.18	1.81±0.66
3-methyl-1-hexene	3404-61-3	98.19	Exp			0	8	4.27	1.86	1.10	$1.69 \pm 0.61$
1-octene	111-66-0	112.21	Exp			0	8	3.14	1.37	0.77	1.22±0.46
c8 terminal alkenes		112.21	LM			0	8	3.14	1.37	0.77	$1.22\pm0.46$
2,4,4-trimethyl-1-pentene	107-39-1	112.21	Exp			0	8	3.30	1.23	0.66	1.13±0.51
1-nonene	124-11-8	126.24	Exp			0	8	2.49	1.11	0.60	0.97±0.38
c9 terminal alkenes	-	126.24	LM			0	8	2.49	1.11	0.60	0.97±0.38
1-decene	872-05-9	140.27	Exp			0	8	2.07	0.93	0.49	0.80±0.32
c10 terminal alkenes		140.27	LM			0	8	2.07	0.93	0.49	0.80±0.32
1-undecene	821-95-4	154.29	Exp			0	8	1.77	0.80	0.41	0.68±0.28
c11 terminal alkenes		154.29	LM			0	8	1.77	0.80	0.41	0.68±0.28
c12 terminal alkenes		168.32	LM			0	8	1.56	0.71	0.36	0.60±0.25
1-dodecene	112-41-4	168.32	Exp			0	8	1.56	0.71	0.36	0.60±0.25
1-tridecene	2437-56-1	182.35	Exp			0	8	1.40	0.64	0.32	0.54±0.23
c13 terminal alkenes	2137 30 1	182.35	LM			0	8	1.40	0.64	0.32	$0.54\pm0.23$
1-tetradecene	1120-36-1	196.37	Exp			0	8	1.27	0.58	0.29	0.49±0.21
c14 terminal alkenes	0 00 1	196.37	LM			0	8	1.27	0.58	0.29	$0.49\pm0.21$ 0.49±0.21
1-pentadecene	13360-61-7	210.40	LM			0	8	1.18	0.50	0.27	$0.49\pm0.21$ 0.46±0.20
c15 terminal alkenes	12200 01 /	210.40	LM			0	8	1.18	0.54	0.27	$0.46\pm0.20$ 0.46 $\pm0.20$
isobutene	115-11-7	56.11	Exp	1	3	0	3	6.31	2.23	1.23	$2.10\pm0.99$
2-methyl-1-butene	563-46-2	70.13	Exp	1	5	0	8	6.38	2.25	1.25	$2.10\pm0.99$ $2.21\pm0.97$
2,3-dimethyl-1-butene	563-78-0	84.16	Exp	1		0	8	4.71	1.77	1.01	$1.65\pm0.71$
2-ethyl-1-butene	760-21-4	84.16	Exp			0	8	5.04	1.77	1.01	$1.05\pm0.71$ 1.76±0.76
2-methyl-1-pentene	763-29-1	84.16 84.16	Ехр Ехр	1		0	8 8	5.04 5.25	1.88	1.00	$1.70\pm0.70$ $1.82\pm0.80$
2,4-dimethyl-1-pentene	2213-32-3	98.19	-	1		0	8 8	5.25 5.91	2.40	1.09	$1.82\pm0.80$ 2.21 $\pm0.85$
2,4-uniterryi-i-pentene	2213-32-3	70.19	AdjP			U	ð	5.91	∠.40	1.42	2.21±0.83

						-					
Description	CAS	MWt	Rep		Codes [ Expt		Unc		ctivity ( MOIR		/ gm VOC) Base
2,3-dimethyl-1-pentene	3404-72-6	98.19	Exp			0	8	5.04	2.10	1.21	1.91±0.74
3,3-dimethyl-1-pentene	3404-73-7	98.19	Exp			ů 0	8	4.75	2.13	1.35	1.96±0.64
2-methyl-1-hexene	6094-02-6	98.19	Exp			ů 0	8	4.99	2.08	1.19	1.89±0.74
2,3,3-trimethyl-1-butene	594-56-9	98.19	Exp			ů 0	8	4.41	1.79	1.06	$1.65 \pm 0.63$
c7 terminal alkenes	0,00,00,00,00,00,00,00,00,00,00,00,00,0	98.19	LM			0	8	4.29	1.86	1.09	1.68±0.61
3-methyl-2-isopropyl-1-	111823-35-9		AdjP			0	8	3.21	1.36	0.74	1.21±0.48
butene								•			
4,4-dimethyl-1-pentene	762-62-9	126.24	Exp			0	8	3.02	1.28	0.72	1.15±0.44
cis-2-butene	590-18-1	56.11	Exp	1		0	6	14.26	5.26	3.18	$5.06 \pm 2.16$
trans-2-butene	624-64-6	56.11	Exp	1	1	0	3	15.20	5.51	3.28	$5.30 \pm 2.35$
c4 internal alkenes		56.11	LM			0	7	14.73	5.38	3.23	5.17±2.26
2-methyl-2-butene	513-35-9	70.13	Exp	1		0	6	14.20	4.83	2.73	$4.68 \pm 2.39$
cis-2-pentene	627-20-3	70.13	Exp	1		0	6	10.28	3.99	2.46	3.79±1.46
trans-2-pentene	646-04-8	70.13	Exp	1		0	6	10.47	4.02	2.46	$3.82 \pm 1.50$
2-pentenes		70.13	LM			0	7	10.38	4.01	2.46	$3.80{\pm}1.48$
c5 internal alkenes		70.13	LM			0	7	10.38	4.01	2.46	$3.80{\pm}1.48$
3-methyl-trans-2-pentene	616-12-6	84.16	Exp			0	7	11.66	4.15	2.39	3.98±1.91
2,3-dimethyl-2-butene	563-79-1	84.16	Exp	1		0	8	12.58	4.03	2.14	$3.94 \pm 2.28$
2-methyl-2-pentene	625-27-4	84.16	Exp	1		0	8	11.03	3.88	2.22	3.73±1.78
cis 4-methyl-2-pentene		84.16	LM			0	8	8.04	3.14	1.91	2.96±1.15
cis-2-hexene	7688-21-3	84.16	Exp			0	8	8.22	3.22	1.98	3.04±1.16
cis-3-hexene	7642-09-3	84.16	Exp			0	8	7.44	3.03	1.89	$2.84{\pm}1.01$
cis-3-methyl-2-pentene	922-62-3	84.16	Exp			0	8	12.52	4.40	2.53	4.23±2.05
trans 3-methyl-2-pentene	20710-38-7	84.16	Exp			0	8	13.20	4.61	2.64	4.44±2.16
trans 4-methyl-2-pentene	674-76-0	84.16	Exp	1		0	8	8.04	3.14	1.91	2.96±1.15
trans-2-hexene	4050-45-7	84.16	Exp			0	8	8.55	3.29	1.99	3.11±1.23
trans-3-hexene	13269-52-8	84.16	Exp			0	8	7.42	3.01	1.87	$2.82{\pm}1.02$
2-hexenes	592-43-8	84.16	LM			0	8	8.38	3.25	1.98	$3.08 \pm 1.20$
c6 internal alkenes		84.16	LM			0	8	8.38	3.25	1.98	$3.08 \pm 1.20$
4,4-dimethyl-cis-2-pentene	762-63-0	98.19	Exp			0	8	6.59	2.56	1.53	$2.41 \pm 0.97$
2,4-dimethyl-2-pentene	625-65-0	98.19	Exp			0	8	9.31	3.27	1.84	$3.13 \pm 1.52$
2-methyl-2-hexene	2738-19-4	98.19	Exp			0	8	9.49	3.33	1.86	3.18±1.55
3-ethyl-2-pentene	816-79-5	98.19	Exp			0	8	9.76	3.54	2.05	$3.38 \pm 1.58$
3-methyl-trans-3-hexene	3899-36-3	98.19	Exp			0	8	9.70	3.54	2.05	3.37±1.53
cis-2-heptene	6443-92-1	98.19	Exp			0	8	7.08	2.79	1.69	$2.62 \pm 1.02$
2-methyl-trans-3-hexene	692-24-0	98.19	Exp			0	8	6.11	2.51	1.55	$2.34 \pm 0.84$
3-methyl-cis-3-hexene	4914-89-0	98.19	Exp			0	8	9.69	3.53	2.05	3.36±1.53
3,4-dimethyl-cis-2-pentene	4914-91-4	98.19	Exp			0	8	9.18	3.23	1.79	$3.08 \pm 1.55$
2,3-dimethyl-2-pentene	10574-37-5	98.19	Exp	1		0	8	9.78	3.27	1.75	3.15±1.72
cis-3-heptene	7642-10-6	98.19	Exp			0	8	6.18	2.54	1.56	$2.36 \pm 0.85$
trans 4,4-dimethyl-2-pentene	690-08-4	98.19	Exp	1		0	8	6.58	2.56	1.53	$2.41 \pm 0.97$
trans-2-heptene	14686-13-6	98.19	Exp	1		0	8	7.06	2.79	1.69	$2.62 \pm 1.02$
trans-3-heptene	14686-14-7	98.19	Exp			0	8	6.17	2.53	1.56	$2.36 \pm 0.85$
2-heptenes		98.19	LM			0	8	6.17	2.53	1.56	$2.36 \pm 0.85$
c7 internal alkenes		98.19	LM			0	8	6.17	2.53	1.56	$2.36 \pm 0.85$
trans-2-octene	13389-42-9	112.21	Exp			0	8	5.92	2.34	1.40	$2.19\pm0.86$
2-methyl-2-heptene	627-97-4	112.21	Exp			0	8	8.35	2.95	1.64	2.81±1.37
cis-4-octene	7642-15-1	112.21	AdjP			0	8	4.60	1.93	1.12	1.75±0.67
	/012 10 1	112.21	Auji			0	0	4.00	1.95	1.12	1.75±0.07

Description	CAS	MWt	Rep		Codes [a Expt		Unc		ctivity MOIR		/ gm VOC) Base
trans 2,5-dimethyl 3-hexene	692-70-6	112.21	AdjP			0	8	4.68	1.99	1.24	1.84±0.64
trans-3-octene	14919-01-8	112.21	AdjP			0	8	5.20	2.17	1.31	$2.00\pm0.74$
trans-4-octene	14850-23-8	112.21	AdjP	1		0	8	4.69	1.94	1.13	$1.77 \pm 0.68$
3-octenes		112.21	LM			0	8	5.20	2.17	1.31	$2.00\pm0.74$
c8 internal alkenes		112.21	LM			0	8	4.69	1.94	1.13	$1.77 \pm 0.68$
2,4,4-trimethyl-2-pentene	107-40-4	112.21	Exp			0	8	6.30	2.28	1.26	$2.14 \pm 1.02$
4-nonene	2198-23-4	126.24	LM			0	8	4.42	1.86	1.10	$1.69 \pm 0.64$
3-nonenes		126.24	LM			0	8	4.42	1.86	1.10	$1.69 \pm 0.64$
c9 internal alkenes		126.24	LM			0	8	4.42	1.86	1.10	$1.69 \pm 0.64$
trans-4-nonene	10405-85-3	126.24	AdjP			0	8	4.42	1.86	1.10	$1.69 \pm 0.64$
3,4-diethyl-2-hexene	59643-70-8	140.27	Exp			0	8	3.26	1.44	0.79	$1.28 \pm 0.51$
cis-5-decene	7433-78-5	140.27	AdjP			0	8	3.56	1.52	0.85	$1.36\pm0.55$
trans-4-decene	19398-89-1	140.27	AdjP			0	8	3.76	1.59	0.92	$1.44 \pm 0.55$
c10 3-alkenes		140.27	LM			0	8	3.76	1.59	0.92	$1.44 \pm 0.55$
c10 internal alkenes		140.27	LM			0	8	3.76	1.59	0.92	$1.44 \pm 0.55$
trans-5-undecene	764-97-6	154.29	AdjP			0	8	3.49	1.49	0.87	$1.35\pm0.52$
c11 3-alkenes		154.29	LM			0	8	3.49	1.49	0.87	1.35±0.52
c11 internal alkenes		154.29	LM			0	8	3.49	1.49	0.87	$1.35\pm0.52$
c12 2-alkenes		168.32	LM			0	8	3.04	1.31	0.74	1.17±0.46
c12 3-alkenes		168.32	LM			0	8	3.04	1.31	0.74	1.17±0.46
c12 internal alkenes		168.32	LM			0	8	3.04	1.31	0.74	1.17±0.46
trans-5-dodecene	7206-16-8	168.32	AdjP			0	8	3.04	1.31	0.74	1.17±0.46
trans-5-tridecene	23051-84-5	182.35	Exp			0	8	2.51	1.09	0.62	0.97±0.39
c13 3-alkenes		182.35	LM			0	8	2.51	1.09	0.62	0.97±0.39
c13 internal alkenes		182.35	LM			0	8	2.51	1.09	0.62	0.97±0.39
trans-5-tetradecene	41446-66-6	196.37	Exp			0	8	2.28	0.99	0.57	0.88±0.36
c14 3-alkenes		196.37	LM			0	8	2.28	0.99	0.57	0.88±0.36
c14 internal alkenes		196.37	LM			0	8	2.28	0.99	0.57	0.88±0.36
trans-5-pentadecene	74392-33-9	210.40	Exp			0	8	2.10	0.91	0.52	0.81±0.33
c15 3-alkenes		210.40	LM			0	8	2.10	0.91	0.52	0.81±0.33
c15 internal alkenes		210.40	LM			0	8	2.10	0.91	0.52	0.81±0.33
c4 alkenes		56.11	LM			0	8	12.15	4.61	2.79	4.38±1.77
c5 alkenes		70.13	LM			0	8	8.72	3.44	2.10	3.24±1.23
c6 alkenes		84.16	LM			0	8	6.69	2.71	1.63	$2.52 \pm 0.95$
c7 alkenes		98.19	LM			0	8	5.23	2.20	1.33	2.02±0.73
c8 alkenes		112.21	LM			0	8	3.91	1.65	0.95	1.50±0.57
c9 alkenes		126.24	LM			0	8	3.46	1.48	0.85	1.33±0.51
c10 alkenes		140.27	LM			0	8	2.92	1.26	0.71	1.12±0.44
c11 alkenes		154.29	LM			0	8	2.63	1.15	0.64	$1.02\pm0.40$
c12 alkenes		168.32	LM			0	8	2.30	1.01	0.55	0.89±0.36
c13 alkenes		182.35	LM			0	8	1.95	0.86	0.47	0.75±0.31
c14 alkenes		196.37	LM			ů 0	8	1.78	0.79	0.43	0.69±0.28
c15 alkenes		210.40	LM			0	8	1.64	0.73	0.39	0.63±0.26
cyclopentene	142-29-0	68.12	Exp	1		ů	8	6.69	2.55	1.53	2.41±0.95
3-methylcyclopentene	1120-62-3	82.14	Exp	1		0	8	5.00	2.03	1.25	$1.90\pm0.69$
1-methyl cyclopentene	693-89-0	82.14	AdjP			0	8	12.45	4.46	2.56	4.27±1.97
cyclohexene	110-83-8	82.14	Exp	1	4	0	4	4.89	2.02	1.25	$1.88\pm0.67$
1-methyl cyclohexene	591-49-1	96.17	Exp	1	•	0	8	6.58	2.48	1.42	$2.33 \pm 1.03$
4-methyl cyclohexene	591-47-9	96.17	Exp	1		0	8	4.08	1.68	1.03	$1.56\pm0.57$
	est 11 5	20.17	ълр			0	0		1.00	1.00	1.00-0.07

Description	CAS	MWt	Rep		Codes [a Expt	-	Unc		ctivity MOIR		3 / gm VOC) Base
1,2-dimethyl cyclohexene	1674-10-8	110.20	Exp			0	8	5.57	2.10	1.11	1.93±0.94
1,2-propadiene (allene)	463-49-0	40.06	Exp	1		0	11	8.15	3.90	2.48	3.55±1.13
1-buten-3-yne (vinyl	689-97-4	52.07	LM			0	11	10.32		2.54	3.87±1.42
acetylene)											
1,2-butadiene	590-19-2	54.09	Exp	1		0	11	9.09	3.98	2.50	3.67±1.24
1,3-butadiene	106-99-0	54.09	Exp	1		0	6	12.45	4.77	2.91	4.51±1.72
trans 1,3-pentadiene	2004-70-8	68.12	Exp			0	8	12.33	4.82	2.97	4.54±1.69
cis 1,3-pentadiene	1574-41-0	68.12	LM			0	8	12.33	4.82	2.97	4.54±1.69
1,4-pentadiene	591-93-5	68.12	Exp	1		0	8	9.05	3.73	2.39	3.51±1.19
1,2-pentadiene	591-95-7	68.12	Exp	1		0	11	7.68	3.21	1.99	2.98±1.04
3-methyl-1,2-butadiene	598-25-4	68.12	Exp	1		0	11	10.11	4.01	2.46	3.76±1.39
isoprene	78-79-5	68.12	Exp	1	2	0	1	10.48	3.97	2.36	$3.74 \pm 1.48$
trans, trans-2, 4-hexadiene	5194-51-4	82.14	LM			0	8	8.76	3.37	2.04	3.19±1.26
trans 1,3-hexadiene	20237-34-7	82.14	LM			0	8	10.23	3.99	2.47	3.77±1.40
trans 1,4-hexadiene	7319-00-8	82.14	Exp	1		0	8	8.52	3.35	2.04	3.15±1.20
c6 cyclic or di-olefins		82.14	LM			0	8	8.59	3.33	2.03	3.16±1.23
c7 cyclic or di-olefins		96.17	LM			0	8	7.21	2.85	1.72	2.67±1.04
c8 cyclic or di-olefins		110.20	LM			0	8	4.78	1.97	1.16	$1.80 \pm 0.69$
c9 cyclic or di-olefins		124.22	LM			0	8	4.49	1.89	1.12	$1.72 \pm 0.65$
c10 cyclic or di-olefins		138.25	LM			0	8	3.82	1.61	0.94	$1.46\pm0.56$
c11 cyclic or di-olefins		152.28	LM			0	8	3.54	1.51	0.88	1.37±0.53
c12 cyclic or di-olefins		166.30	LM			0	8	3.08	1.32	0.75	$1.18\pm0.46$
c13 cyclic or di-olefins		180.33	LM			0	8	2.54	1.10	0.63	$0.98 \pm 0.39$
c14 cyclic or di-olefins		194.36	LM			0	8	2.31	1.00	0.57	$0.89 \pm 0.36$
c15 cyclic or di-olefins		208.38	LM			0	8	2.12	0.92	0.52	$0.82 \pm 0.33$
cyclopentadiene	542-92-7	66.10	LM			0	8	6.89	2.63	1.58	$2.48 \pm 0.98$
3-carene	13466-78-9	136.23	Exp	1	3	0	4	3.18	1.26	0.73	1.17±0.47
a-pinene	80-56-8	136.23	Exp	1	2	0	4	4.49	1.66	0.88	$1.53 \pm 0.72$
b-pinene	127-91-3	136.23	Exp	1	2	0	4	3.43	1.41	0.76	$1.26 \pm 0.52$
d-limonene	5989-27-5	136.23	Exp	1	3	0	4	4.50	1.71	0.96	$1.60\pm0.72$
sabinene	3387-41-5	136.23	Exp	1	3	0	4	4.08	1.66	0.93	$1.51 \pm 0.61$
terpene		136.23	LM			0	8	3.98	1.54	0.84	$1.41 \pm 0.62$
styrene	100-42-5	104.15	Exp	1	2	0	2	1.66	0.186	-0.47	-0.008±0.516
allylbenzene	300-57-2	118.18	LM			0	8	1.46	0.164	-0.41	$-0.007 \pm 0.455$
a-methyl styrene	98-83-9	118.18	LM			0	8	1.46	0.164	-0.41	$-0.007 \pm 0.455$
c9 styrenes	637-50-3	118.18	LM			0	8	1.46	0.164	-0.41	$-0.007 \pm 0.455$
b-methyl styrene	637-50-3	118.18	Exp	1		0	8	0.94	0.113	-0.33	$-0.035 \pm 0.304$
c10 styrenes		132.20	LM			0	8	1.31	0.147	-0.37	$-0.006 \pm 0.407$
benzene	71-43-2	78.11	Exp	1	2	0?	4	0.69	0.104	-0.147	0.042±0.199
toluene	108-88-3	92.14	Exp	1	2	0	4	3.93	1.38	0.55	$1.20\pm0.69$
ethyl benzene	100-41-4	106.17	Exp	1	3	0	4	2.96	1.15	0.50	$0.99 \pm 0.51$
c9 monosubstituted benzenes		120.19	LM			0	8	1.96	0.80	0.35	$0.68 \pm 0.34$
n-propyl benzene	103-65-1	120.19	Exp	1		0	8	1.96	0.80	0.35	$0.68 \pm 0.34$
isopropyl benzene (cumene)	98-82-8	120.19	Exp	1		0	8	2.45	0.94	0.39	$0.81 \pm 0.43$
c10 monosubstituted benzenes		134.22	Exp			0	8	2.29	0.92	0.41	0.79±0.39
n-butyl benzene	104-51-8	134.22	LM			0	8	2.29	0.92	0.41	0.79±0.39
s-butyl benzene	135-98-8	134.22	LM			ů 0	8	2.29	0.92	0.41	0.79±0.39
t-butyl benzene	98-06-6	134.22	Exp	1		0	8	1.91	0.70	0.27	0.60±0.34
· · · · · ·			·- <b>r</b> ·	-		-	-			· · <del>-</del> ·	

Description	CAS	MWt	Rep		Codes [		Une		ctivity MOIR		/ gm VOC) Base
	520 (0.1	140.01	1	ка	Блрі						
n-pentylbenzene	538-68-1	148.24	LM E-m			0	8	2.04	0.84	0.38	$0.72\pm0.34$
c11 monosubstituted		148.24	Exp			0	8	2.04	0.84	0.38	$0.72 \pm 0.34$
benzenes c12 monosubstituted		162 27	Evn			0	8	1 9/	0.77	0.26	0.66±0.31
benzenes		162.27	Exp			0	õ	1.84	0.77	0.36	0.00±0.31
c13 monosubstituted		176.30	Exp			0	8	1.68	0.71	0.34	0.61±0.28
benzenes		170.30	Ехр			0	0	1.00	0.71	0.34	0.01±0.28
c14 monosubstituted		190.32	Exp			0	8	1.54	0.66	0.32	0.57±0.25
benzenes		170.52	цир			U	0	1.24	0.00	0.52	0.57±0.25
c15 monosubstituted		204.35	Exp			0	8	1.43	0.62	0.30	0.53±0.23
benzenes		201.50	Enp			Ū	Ū	1.10	0.02	0.20	0.00-0.20
c16 monosubstituted		218.38	Exp			0	8	1.33	0.58	0.29	0.50±0.22
benzenes			··-ŀ			-	~			>	
c17 monosubstituted		232.40	LM			0	8	1.25	0.55	0.27	0.47±0.20
benzenes			-			-	-				
c18 monosubstituted		246.43	LM			0	8	1.18	0.52	0.25	0.44±0.19
benzenes											
c19 monosubstituted		260.46	LM			0	8	1.11	0.49	0.24	$0.42 \pm 0.18$
benzenes											
c20 monosubstituted		274.48	LM			0	8	1.06	0.46	0.23	$0.40{\pm}0.17$
benzenes											
c21 monosubstituted		288.51	LM			0	8	1.01	0.44	0.22	0.38±0.16
benzenes											
c22 monosubstituted		302.54	LM			0	8	0.96	0.42	0.21	$0.36 \pm 0.16$
benzenes											
c8 disubstituted benzenes	1330-20-7	106.17	LM			0	8	7.72	2.59	1.21	2.37±1.25
m-xylene	108-38-3	106.17	Exp	1	1	0	4	9.73	3.20	1.55	2.97±1.55
o-xylene	95-47-6	106.17	Exp	1	2	0	4	7.58	2.58	1.20	2.34±1.23
p-xylene	106-42-3	106.17	Exp	1	3	0	4	5.78	1.98	0.86	1.77±0.96
c9 disubstituted benzenes		120.19	LM			0	8	5.77	2.01	0.94	$1.82\pm0.93$
m-ethyl toluene	620-14-4	120.19	Exp	1		0	8	7.39	2.49	1.20	2.29±1.18
o-ethyl toluene	611-14-3	120.19	Exp	1		0	8	5.54	1.96	0.91	$1.76\pm0.90$
p-ethyl toluene	622-96-8	120.19	Exp	1		0	8	4.39	1.59	0.72	1.41±0.72
o-cymene; 1-methyl-2-(1-	527-84-4	134.22	LM			0	8	5.43	1.91	0.91	$1.73 \pm 0.87$
methylethyl)benzene						-	-				
1-methyl-2-n-propylbenzene	1074-17-5	134.22	LM			0	8	5.43	1.91	0.91	1.73±0.87
m-cymene; 1-methyl-3-(1-	535-77-3	134.22	LM			0	8	7.08	2.38	1.17	2.21±1.12
methylethyl)benzene	1054 10 5	10.000				6	C		• • •		0.01.1.1-
1-methyl-3-n-propylbenzene	1074-43-7	134.22	LM			0	8	7.08	2.38	1.17	2.21±1.12
1-methyl-4-n-propylbenzene	1074-55-1	134.22	LM			0	8	4.39	1.58	0.73	1.41±0.71
c10 disubstituted benzenes		134.22	LM			0	8	5.64	1.96	0.94	1.78±0.90
m-c10 disubstituted benzenes		134.22	Exp			0	8	7.08	2.38	1.17	2.21±1.12
o-c10 disubstituted benzenes		134.22	Exp			0	8	5.43	1.91	0.91	1.73±0.87
p-c10 disubstituted benzenes		134.22	Exp			0	8	4.39	1.58	0.73	1.41±0.71
m-diethyl benzene	141-93-5	134.22	LM			0	8	7.08	2.38	1.17	2.21±1.12
o-diethyl benzene	135-01-3	134.22	LM			0	8	5.43	1.91	0.91	$1.73\pm0.87$
1-methyl-4-isopropylbenzene	99-87-6	134.22	Exp	1		0	8	4.41	1.57	0.71	$1.40\pm0.72$
(p-cymene)			_			_	_				
p-diethyl benzene	105-05-5	134.22	LM			0	8	4.39	1.58	0.73	1.41±0.71
m-c11 disubstituted benzenes		148.24	Exp			0	8	6.12	2.08	1.03	$1.92 \pm 0.97$

Description	CAS	MWt			Codes [				-		/ gm VOC)
I			Rep	k a	Expt	Bias	Unc	MIR	MOIR	EBIR	Base
o-c11 disubstituted benzenes		148.24	Exp			0	8	4.68	1.67	0.80	1.51±0.75
p-c11 disubstituted benzenes		148.24	Exp			0	8	3.82	1.40	0.66	$1.25 \pm 0.61$
1-butyl-2-methylbenzene		148.24	LM			0	8	4.68	1.67	0.80	1.51±0.75
1-ethyl-2-n-propylbenzene		148.24	LM			0	8	4.68	1.67	0.80	1.51±0.75
o-t-butyl toluene; 1-(1,1-	1074-92-6	148.24	LM			0	8	4.68	1.67	0.80	1.51±0.75
dimethylethyl)-2-											
methylbenzene											
1-methyl-3-n-butyl-benzene	1595-04-6	148.24	LM			0	8	6.12	2.08	1.03	$1.92 \pm 0.97$
p-Isobutyl toluene; 1-methyl-	5161-04-6	148.24	LM			0	8	3.82	1.40	0.66	$1.25 \pm 0.61$
4(2-methylpropyl) benzene											
c11 disubstituted benzenes		148.24	LM			0	8	4.87	1.72	0.83	$1.56 \pm 0.78$
m-c12 disubstituted benzenes		162.27	Exp			0	8	5.48	1.87	0.92	1.73±0.87
o-c12 disubstituted benzenes		162.27	Exp			0	8	4.18	1.50	0.72	$1.35 \pm 0.67$
p-c12 disubstituted benzenes		162.27	Exp			0	8	3.43	1.26	0.60	1.13±0.55
1,3-di-n-propylbenzene		162.27	LM			0	8	4.18	1.50	0.72	$1.35 \pm 0.67$
1,4 diisopropyl benzene		162.27	LM			0	8	3.43	1.26	0.60	$1.13\pm0.55$
3-isopropyl cumene; 1,3-	99-62-7	162.27	LM			0	8	5.48	1.87	0.92	$1.73 \pm 0.87$
diisopropyl benzene											
c12 disubstituted benzenes		162.27	LM			0	8	4.36	1.54	0.75	$1.40\pm0.69$
m-c13 disubstituted benzenes		176.30	Exp			0	8	4.89	1.68	0.83	$1.55 \pm 0.77$
o-c13 disubstituted benzenes		176.30	Exp			0	8	3.72	1.35	0.66	1.22±0.59
p-c13 disubstituted benzenes		176.30	Exp			0	8	3.08	1.15	0.55	$1.02 \pm 0.49$
c13 disubstituted benzenes		176.30	LM			0	8	3.90	1.39	0.68	1.27±0.62
m-c14 disubstituted benzenes		190.32	Exp			0	8	4.42	1.53	0.76	$1.41\pm0.70$
o-c14 disubstituted benzenes		190.32	Exp			0	8	3.36	1.23	0.60	1.11±0.53
p-c14 disubstituted benzenes		190.32	Exp			0	8	2.79	1.05	0.51	$0.93 \pm 0.44$
c14 disubstituted benzenes		190.32	LM			0	8	3.52	1.27	0.62	1.15±0.56
c15 disubstituted benzenes		204.35	LM			0	8	3.20	1.16	0.58	$1.06\pm0.50$
m-c15 disubstituted benzenes		204.35	Exp			0	8	4.02	1.40	0.70	1.29±0.63
o-c15 disubstituted benzenes		204.35	Exp			0	8	3.05	1.12	0.56	$1.01\pm0.48$
p-c15 disubstituted benzenes		204.35	Exp			0	8	2.54	0.96	0.47	$0.86 \pm 0.40$
m-c16 disubstituted benzenes		218.38	Exp			0	8	3.68	1.29	0.65	1.19±0.58
o-c16 disubstituted benzenes		218.38	Exp			0	8	2.79	1.04	0.51	$0.93 \pm 0.44$
p-c16 disubstituted benzenes		218.38	Exp			0	8	2.33	0.89	0.44	$0.80 \pm 0.37$
c16 disubstituted benzenes		218.38	LM			0	8	2.93	1.07	0.53	$0.97 \pm 0.46$
c17 disubstituted benzenes		232.40	LM			0	8	2.76	1.01	0.50	$0.91 \pm 0.43$
c18 disubstituted benzenes		246.43	LM			0	8	2.60	0.95	0.47	$0.86 \pm 0.41$
c19 disubstituted benzenes		260.46	LM			0	8	2.46	0.90	0.45	$0.82 \pm 0.39$
c20 disubstituted benzenes		274.48	LM			0	8	2.33	0.85	0.42	0.77±0.37
c21 disubstituted benzenes		288.51	LM			0	8	2.22	0.81	0.40	0.74±0.35
c22 disubstituted benzenes		302.54	LM			0	8	2.12	0.77	0.39	$0.70\pm0.33$
isomers of ethylbenzene		106.17	LM			0	8	5.38	1.88	0.86	$1.69 \pm 0.88$
isomers of propylbenzene		120.19	LM			0	8	6.19	2.18	1.10	2.00±0.96
c9 trisubstituted benzenes	25551-13-7	120.19	LM			0	8	10.84		2.02	3.50±1.64
1,2,3-trimethyl benzene	526-73-8	120.19	Exp	1	2	0	4	11.94		2.19	3.83±1.82
1,2,4-trimethyl benzene	95-63-6	120.19	Exp	1	2	0	4	8.83	3.14	1.71	2.93±1.33
1,3,5-trimethyl benzene	108-67-8	120.19	Exp	1	2	0	4	11.75		2.15	$3.76 \pm 1.80$
1,2,3-c10 trisubstituted		134.22	Exp			0	8	10.16	3.50	1.90	3.29±1.54
benzenes											

Description	CAS	MWt	Rep		des [a Expt	a] Bias	Une		ctivity ( MOIR		/ gm VOC) Base
			-	ка	Слрі						
1,2,4-c10 trisubstituted		134.22	Exp			0	8	7.54	2.71	1.48	2.53±1.13
benzenes		124.00	г			0	0	10.10	2.42	1.07	2 25 1 54
1,3,5-c10 trisubstituted		134.22	Exp			0	8	10.10	3.43	1.87	3.25±1.54
penzenes	400 22 2	124.22	тм			0	0	0.26	2 21	1 75	2 02 1 40
1,2,3,4-tetramethylbenzene	488-23-3	134.22	LM			0	8	9.26	3.21	1.75	$3.02\pm1.40$
	95-93-2	134.22	LM			0	8	9.26	3.21	1.75	$3.02\pm1.40$
1,2-dimethyl-3-ethylbenzene		134.22	LM			0	8	10.16	3.50	1.90	3.29±1.54
1,2-dimethyl-4-ethylbenzene		134.22	LM			0	8	7.54	2.71	1.48	2.53±1.13
, <u>,</u>	2870-04-4	134.22	LM			0	8	10.16	3.50	1.90	3.29±1.54
,3-dimethyl-4-ethylbenzene		134.22	LM			0	8	7.54	2.71	1.48	2.53±1.13
, J J	934-74-7	134.22	LM			0	8	10.10	3.43	1.87	3.25±1.54
,4-dimethyl-2-ethylbenzene		134.22	LM			0	8	7.54	2.71	1.48	2.53±1.13
,2,3,5 tetramethyl benzene	527-53-7	134.22	LM			0	8	9.26	3.21	1.75	3.02±1.40
somers of butylbenzene		134.22	LM			0	8	5.55	1.98	1.00	1.81±0.86
10 trisubstituted benzenes		134.22	LM			0	8	9.26	3.21	1.75	3.02±1.40
10 tetrasubstituted benzenes		134.22	LM			0	8	9.26	3.21	1.75	$3.02 \pm 1.40$
,2,3-c11 trisubstituted		148.24	Exp			0	8	8.88	3.07	1.66	2.89±1.34
benzenes			_								
,2,4-c11 trisubstituted		148.24	Exp			0	8	6.61	2.39	1.31	2.23±0.99
benzenes			_								
,3,5-c11 trisubstituted		148.24	Exp			0	8	8.91	3.03	1.65	2.87±1.36
benzenes											
entamethylbenzene	700-12-9	148.24	LM			0	8	8.13	2.83	1.54	2.66±1.23
	2050-24-0	148.24	LM			0	8	8.91	3.03	1.65	2.87±1.36
somers of pentylbenzene		148.24	LM			0	8	4.86	1.75	0.89	1.60±0.75
11 trisubstituted benzenes		148.24	LM			0	8	8.13	2.83	1.54	2.66±1.23
11 tetrasubstituted benzenes		148.24	LM			0	8	8.13	2.83	1.54	2.66±1.23
11 pentasubstituted benzenes		148.24	LM			0	8	8.13	2.83	1.54	2.66±1.23
,2,3-c12 trisubstituted		162.27	Exp			0	8	7.95	2.76	1.49	2.59±1.21
benzenes			_								
,2,4-c12 trisubstituted		162.27	Exp			0	8	5.93	2.15	1.18	2.00±0.89
enzenes		1 (0.07				0	0	0 0 <b>0</b>		1 40	0.50.1.00
,3,5-c12 trisubstituted		162.27	Exp			0	8	8.02	2.73	1.49	2.58±1.22
enzenes	00.10.1	1 (0.07				0	0	0.00	0.70	1 40	0.50+1.00
-(1,1-dimethylethyl)-3,5-	98-19-1	162.27	LM			0	8	8.02	2.73	1.49	2.58±1.22
limethylbenzene		1 (0.07				0	0	4.27	1	0.00	1 44:0 (0
somers of hexylbenzene		162.27	LM			0	8	4.37	1.57	0.80	1.44±0.68
12 trisubstituted benzenes		162.27	LM			0	8	7.30	2.55	1.39	2.39±1.11
12 tetrasubstituted benzenes		162.27	LM			0	8	7.30	2.55	1.39	2.39±1.11
12 pentasubstituted benzenes		162.27	LM			0	8	7.30	2.55	1.39	2.39±1.11
12 hexasubstituted benzenes		162.27	LM			0	8	7.30	2.55	1.39	2.39±1.11
,2,3-c13 trisubstituted		176.30	Exp			0	8	7.11	2.48	1.34	2.33±1.08
penzenes		1 =	F			~	~		1.0.1	1	1.00.000
,2,4-c13 trisubstituted		176.30	Exp			0	8	5.33	1.94	1.06	$1.80\pm0.80$
penzenes		1				c	C		o ·-	1.0-	
,3,5-c13 trisubstituted		176.30	Exp			0	8	7.23	2.47	1.35	2.34±1.10
benzenes		176.20				0	C	<u> </u>	0.00	1.05	0.15:0.00
13 trisubstituted benzenes		176.30	LM			0	8	6.56	2.30	1.25	2.15±0.99
,2,3-c14 trisubstituted		190.32	Exp			0	8	6.48	2.26	1.23	2.12±0.98
enzenes											

Description	CAS	MWt			Codes [						3 / gm VOC)
Description	CHU	101 00 0	Rep	k a	Expt	Bias	Unc	MIR	MOIR	EBIR	Base
1,2,4-c14 trisubstituted		190.32	Exp			0	8	4.86	1.77	0.97	1.65±0.73
benzenes			-								
1,3,5-c14 trisubstituted		190.32	Exp			0	8	6.63	2.27	1.23	$2.14{\pm}1.01$
benzenes											
c14 trisubstituted benzenes		190.32	LM			0	8	5.98	2.10	1.14	1.97±0.91
c15 trisubstituted benzenes		204.35	LM			0	8	5.48	1.93	1.05	$1.81\pm0.83$
1,2,3-c15 trisubstituted		204.35	Exp			0	8	5.92	2.07	1.13	1.94±0.90
benzenes											
1,2,4-c15 trisubstituted		204.35	Exp			0	8	4.45	1.63	0.89	1.51±0.67
benzenes											
1,3,5-c15 trisubstituted		204.35	Exp			0	8	6.09	2.09	1.14	1.97±0.93
penzenes			1								
1,2,3-c16 trisubstituted		218.38	Exp			0	8	5.43	1.91	1.04	$1.79\pm0.82$
benzenes			-								
1,2,4-c16 trisubstituted		218.38	Exp			0	8	4.08	1.50	0.82	1.39±0.61
benzenes			-								
1,3,5-c16 trisubstituted		218.38	Exp			0	8	5.62	1.93	1.05	$1.82 \pm 0.85$
benzenes			1								
c16 trisubstituted benzenes		218.38	LM			0	8	5.04	1.78	0.97	1.67±0.76
c17 trisubstituted benzenes		232.40	LM			0	8	4.74	1.67	0.91	1.57±0.72
18 trisubstituted benzenes		246.43	LM			0	8	4.47	1.58	0.86	$1.48 \pm 0.68$
19 trisubstituted benzenes		260.46	LM			0	8	4.23	1.49	0.81	1.40±0.64
20 trisubstituted benzenes		274.48	LM			0	8	4.01	1.42	0.77	1.33±0.61
21 trisubstituted benzenes		288.51	LM			0	8	3.82	1.35	0.74	1.26±0.58
22 trisubstituted benzenes		302.54	LM			0	8	3.64	1.29	0.70	1.20±0.55
ndene	95-13-6	116.16	LM			0	10	1.49	0.167	-0.42	-0.007±0.46
ndan	496-11-7	118.18	LM			0	10	3.23	1.15	0.44	0.99±0.55
aphthalene	91-20-3	128.17	Exp	1	4	+	5	3.28	1.14	0.48	1.01±0.53
nethyl indans	<i>J</i> 1 20 5	132.20	LM	1		0	10	2.89	1.03	0.39	0.89±0.49
etralin	119-64-2	132.20	Exp	1	4	+	5	2.89	1.03	0.39	$0.89\pm0.49$
nethyl naphthalenes	1321-94-4	142.20	Ехр	1	-	+	10	3.00	1.03	0.37	$0.09\pm0.49$ 0.90±0.50
l-methyl naphthalene	90-12-0	142.20	LM			+	10	3.00	1.02	0.41	0.90±0.50 0.90±0.50
2-methyl naphthalene	90-12-0 91-57-6	142.20	LM			+	10	3.00	1.02	0.41	0.90±0.30 0.90±0.50
	91-37-0										
c11 tetralin or indan	1127 76 0	146.23	LM			+	10	2.61	0.93	0.35	0.80±0.45
l-ethylnaphthalene	1127-76-0	156.22	LM			+	10	2.73	0.93	0.37	0.82±0.46
12 naphthalenes		156.22	LM			+	10	3.84	1.30	0.60	1.19±0.62
:12 monosubstituted		156.22	LM			+	10	2.73	0.93	0.37	$0.82 \pm 0.46$
aphthalene		156.00	114				10	1.07	1 (7	0.02	1 55+0 70
:12 disubstituted		156.22	LM			+	10	4.96	1.67	0.82	1.55±0.78
haphthalenes	501 40 0	156.00	г	1	4		-	1.01	1.47	0.00	1.55.0.50
2,3-dimethyl naphthalene	581-40-8	156.22	Exp	1	4	+	5	4.96	1.67	0.82	1.55±0.78
limethyl naphthalenes		156.22	LM			+	10	4.96	1.67	0.82	1.55±0.78
12 tetralin or indan		160.26	LM			0	10	2.39	0.85	0.32	0.73±0.41
13 naphthalenes		170.25	LM			0	10	3.52	1.19	0.55	1.09±0.56
e13 monosubstituted		170.25	LM			0	10	2.51	0.85	0.34	$0.76\pm0.42$
naphthalene											
e13 disubstituted		170.25	LM			0	10	4.55	1.53	0.75	$1.42\pm0.71$
naphthalenes											
:13 trisubstituted		170.25	LM			0	10	4.55	1.53	0.75	$1.42\pm0.71$
aphthalenes											

Description	CAS	MWt	_		Codes [	-					/ gm VOC)
			Rep	k a	Expt	Bias	Unc	MIR	MOIR	EBIR	Base
c13 tetralin or indan		174.28	LM			0	10	2.19	0.78	0.30	0.67±0.37
c14 naphthalenes		184.28	LM			0	10	3.26	1.10	0.51	$1.01 \pm 0.52$
c14 tetralin or indan		188.31	LM			0	10	2.03	0.72	0.27	$0.62 \pm 0.35$
c15 naphthalenes		198.30	LM			0	10	3.03	1.02	0.47	$0.93 \pm 0.49$
c15 tetralin or indan		202.34	LM			0	10	1.89	0.67	0.26	$0.58 \pm 0.32$
c16 naphthalenes		212.33	LM			0	10	2.83	0.96	0.44	$0.87 \pm 0.45$
c16 tetralin or indan		216.36	LM			0	10	1.77	0.63	0.24	$0.54 \pm 0.30$
c17 naphthalenes		226.36	LM			0	10	2.65	0.90	0.41	$0.82 \pm 0.42$
c17 tetralin or indan		230.39	LM			0	10	1.66	0.59	0.22	$0.51 \pm 0.28$
c18 naphthalenes		240.38	LM			0	10	2.50	0.84	0.39	$0.77 \pm 0.40$
c18 tetralin or indan		244.41	LM			0	10	1.56	0.56	0.21	$0.48 \pm 0.27$
c19 naphthalenes		254.41	LM			0	10	2.36	0.80	0.37	$0.73 \pm 0.38$
c19 tetralin or indan		258.44	LM			0	10	1.48	0.53	0.20	$0.45 \pm 0.25$
c20 naphthalenes		268.44	LM			0	10	2.24	0.76	0.35	$0.69 \pm 0.36$
c20 tetralin or indan		272.47	LM			0	10	1.40	0.50	0.190	$0.43 \pm 0.24$
c21 naphthalenes		282.46	LM			0	10	2.13	0.72	0.33	$0.66 \pm 0.34$
c21 tetralin or indan		286.49	LM			0	10	1.33	0.47	0.181	0.41±0.23
c22 naphthalenes		296.49	LM			0	10	2.03	0.68	0.31	$0.63 \pm 0.32$
c22 tetralin or indan		300.52	LM			0	10	1.27	0.45	0.172	$0.39 \pm 0.22$
acetylene	74-86-2	26.04	Exp	1	2	-	3	0.95	0.38	0.20	0.35±0.16
methyl acetylene	74-99-7	40.06	Exp	1		-	7	6.67	2.51	1.39	2.33±1.04
1,3-butadiyne	460-12-8	50.06	Exp			0	11	5.56	2.56	1.65	2.36±0.79
2-butyne	503-17-3	54.09	Exp	1		0	10	16.34	5.63	3.19	5.38±2.48
ethyl acetylene	107-00-6	54.09	Exp	1		-	7	6.05	2.27	1.26	$2.10\pm0.93$
methanol	67-56-1	32.04	Exp	1	3	0	2	0.66	0.32	0.20	0.29±0.10
ethanol	64-17-5	46.07	Exp	1	3	0	2	1.45	0.84	0.57	$0.75 \pm 0.22$
isopropyl alcohol	67-63-0	60.10	Exp	1	2	0	2	0.59	0.35	0.26	$0.32 \pm 0.07$
n-propyl alcohol	71-23-8	60.10	Exp	1		0	6	2.39	1.23	0.79	$1.10\pm0.37$
isobutyl alcohol	78-83-1	74.12	Exp	1		0	6	2.41	1.16	0.72	1.04±0.35
n-butyl alcohol	71-36-3	74.12	Exp	1		0	6	2.77	1.38	0.88	$1.24 \pm 0.41$
s-butyl alcohol	78-92-2	74.12	Exp	1		0	6	1.29	0.73	0.50	$0.66 \pm 0.18$
t-butyl alcohol	75-65-0	74.12	Exp	1	2	+	2	0.39	0.22	0.141	0.195±0.056
cyclopentanol	96-41-3	86.13	Exp	1		0	6	1.65	0.87	0.57	0.78±0.23
2-pentanol	6032-29-7	88.15	Exp	1		0	6	1.53	0.83	0.55	0.74±0.21
3-pentanol	584-02-1	88.15	Exp	1		0	6	1.56	0.82	0.55	0.75±0.22
pentyl alcohol	71-41-0	88.15	Exp	1		0	6	2.72	1.33	0.84	$1.20\pm0.40$
isoamyl alcohol (3-methyl-1-		88.15	Exp	1		0	6	3.06	1.42	0.90	1.30±0.42
butanol)			1								
2-methyl-1-butanol	137-32-6	88.15	Exp			0	7	2.31	1.14	0.72	$1.03 \pm 0.33$
cyclohexanol	108-93-0	100.16	AdjP	1		0	6	1.83	1.01	0.63	$0.88 \pm 0.28$
1-hexanol	111-27-3	102.17	AdjP	1		0	6	2.56	1.29	0.81	1.15±0.38
2-hexanol	626-93-7	102.17	AdjP	1		0	6	1.96	1.14	0.73	$1.00\pm0.31$
4-methyl-2-pentanol (methyl isobutyl carbinol)		102.17	AdjP			0	7	2.52	1.34	0.87	1.20±0.36
1-heptanol	111-70-6	116.20	Exp	1		0	6	1.74	0.91	0.55	$0.80 \pm 0.27$
dimethylpentanol (2,3- dimethyl-1-pentanol)	10143-23-4	116.20	Exp			0	7	2.13	1.05	0.64	0.94±0.31
	111 07 5	130.23	Exp	1	2	+	2	1.33	0.73	0.40	0.61±0.22
1-octanol											
1-octanol 2-ethyl-1-hexanol	111-87-5 104-76-7	130.23	Ехр	1	2	0	7	1.90	0.94	0.54	$0.82\pm0.29$

Description	CAS	MWt			Codes [a	-			•		/ gm VOC)
Description	CIIIS	101 00 0	Rep	k a	Expt	Bias	Unc	MIR	MOIR	EBIR	Base
2-octanol	4128-31-8	130.23	Exp	1	2	+	2	1.84	0.98	0.59	0.85±0.29
3-octanol	20296-29-1	130.23	Exp	1	2	+	2	2.15	1.10	0.67	0.96±0.32
4-octanol	589-62-8	130.23	AdjP	1		0	6	2.09	1.10	0.65	0.95±0.33
5-methyl-1-heptanol	7212-53-5	130.23	AdjP			0	7	1.69	0.85	0.47	0.73±0.27
trimethylcyclohexanol	1321-60-4	142.24	AdjP			0	7	1.73	0.92	0.50	0.77±0.30
dimethylheptanol (2,6-	13254-34-7	144.25	Exp			0	7	0.87	0.48	0.24	0.39±0.16
dimethyl-2-heptanol)			-								
2,6-dimethyl-4-heptanol	108-82-7	144.25	AdjP			0	7	1.96	0.99	0.56	0.85±0.32
menthol	89-78-1	156.27	Exp			0	7	1.34	0.70	0.40	0.60±0.22
8-methyl-1-nonanol (isodecyl	25339-17-7	158.28	Exp			0	7	0.97	0.53	0.26	0.43±0.18
alcohol)											
1-decanol	112-30-1	158.28	Exp			0	7	0.98	0.53	0.27	$0.43 \pm 0.18$
3,7-dimethyl-1-octanol	106-21-8	158.28	Exp			0	7	1.11	0.58	0.30	0.48±0.19
trimethylnonanolthreoerythro	; 123-17-1	186.33	AdjP			0	7	1.23	0.64	0.31	$0.52 \pm 0.22$
2,6,8-trimethyl-4-nonanol											
ethylene glycol	107-21-1	62.07	Exp	1	2	0	2	3.02	1.49	1.00	$1.37 \pm 0.41$
propylene glycol	57-55-6	76.09	AdjP	1	2	0	2	2.50	1.16	0.75	$1.07 \pm 0.34$
glycerol	56-81-5	92.09	AdjP			0	7	3.07	1.36	0.84	$1.25\pm0.45$
1,3-butanediol	107-88-0	90.12	Exp	1		0	6	3.22	1.58	1.02	$1.43\pm0.45$
1,2-butandiol	584-03-2	90.12	AdjP	1		0	6	2.45	1.11	0.72	$1.03 \pm 0.33$
1,4-butanediol	110-63-4	90.12	Exp			0	7	2.62	1.24	0.78	1.13±0.39
2,3-butanediol		90.12	AdjP	1		0	6	4.25	1.86	1.08	1.68±0.69
pentaerythritol	115-77-5	136.15	AdjP			0	7	2.09	0.98	0.62	$0.89 \pm 0.30$
1,2-dihydroxy hexane	6920-22-5	118.17	AdjP			0	7	2.45	1.18	0.73	$1.06\pm0.36$
2-methyl-2,4-pentanediol	107-41-5	118.17	Exp	1		0	6	1.40	0.68	0.44	$0.62 \pm 0.19$
2-ethyl-1,3-hexanediol	94-96-2	146.23	AdjP			0	7	1.94	0.98	0.60	$0.87 \pm 0.29$
dimethyl ether	115-10-6	46.07	Exp	1	3	0	2	0.76	0.54	0.43	$0.50\pm0.09$
trimethylene oxide	503-30-0	58.08	Exp	1		0	6	4.31	2.41	1.74	$2.22 \pm 0.60$
1,3-dioxolane	646-06-0	74.08	Exp			0	7	4.77	2.21	1.59	$2.10\pm0.57$
dimethoxy methane	109-87-5	76.09	AdjP	1		0	6	0.89	0.64	0.50	$0.59 \pm 0.10$
tetrahydrofuran	109-99-9	72.11	Exp	1		0	6	4.11	2.11	1.41	$1.92 \pm 0.56$
diethyl ether	60-29-7	74.12	Exp	1	2	0	2	3.65	1.73	1.12	1.59±0.49
1,4-dioxane	123-91-1	88.11	Exp			0	7	2.49	1.29	0.90	$1.19\pm0.31$
alpha-methyltetrahydrofuran		86.13	Exp	1		0	6	3.78	1.87	1.22	$1.69 \pm 0.51$
tetrahydropyran	142-68-7	86.13	Exp	1		0	6	3.04	1.65	1.07	$1.47 \pm 0.43$
ethyl isopropyl ether	625-54-7	88.15	Exp			0	7	3.65	1.62	1.04	$1.50\pm0.49$
methyl n-butyl ether	628-28-4	88.15	Exp	1		0	6	3.00	1.57	1.04	$1.42\pm0.42$
methyl t-butyl ether	1634-04-4	88.15	Exp	1	3	0	2	0.70	0.43	0.29	0.38±0.10
2,2-dimethoxy propane	77-76-9	104.15	Exp			0	7	0.46	0.29	0.20	0.26±0.06
di n-propyl ether	111-43-3	102.17	Exp	1		0	6	2.93	1.55	1.04	1.40±0.39
ethyl n-butyl ether	628-81-9	102.17	Exp	1		0	6	3.34	1.61	1.03	$1.46 \pm 0.45$
ethyl t-butyl ether	637-92-3	102.17	Exp	1		0	6	1.94	0.97	0.62	$0.88 \pm 0.27$
methyl t-amyl ether	994-05-8	102.17	Exp	1		0	6	1.61	0.90	0.59	$0.80 \pm 0.22$
diisopropyl ether	108-20-3	102.17	Exp			0	7	3.44	1.45	0.89	$1.34\pm0.48$
ethylene glycol diethyl ether; 1,2-diethoxyethane	629-14-1	118.17	Exp			0	7	2.82	1.40	0.90	1.26±0.38
acetal (1,1-diethoxyethane)	105-57-7	118.17	Exp			0	7	3.47	1.51	0.97	$1.40\pm0.46$
4,4-dimethyl-3-oxahexane	919-94-8	116.20	Exp			0	7	1.87	0.94	0.58	0.84±0.26
2-butyl tetrahydrofuran	1004-29-1	128.21	Exp			0	7	1.99	0.99	0.55	0.85±0.32

Description	CAS	MWt	P		Codes [a				-		/ gm VOC)
1			Rep	k a	Expt	Bias	Unc	MIR	MOIR	EBIR	Base
di-isobutyl ether	628-55-7	130.23	Exp	1		0	6	1.11	0.63	0.38	0.54±0.17
di-n-butyl ether	142-96-1	130.23	Exp	1		0	6	2.70	1.33	0.82	1.18±0.39
2-methoxy-1-(2-methoxy-1-	89399-28-0	162.23	AdjP			0	7	1.91	0.95	0.62	$0.86 \pm 0.25$
methylethoxy)-propane											
di-n-pentyl ether	693-65-2	158.28	AdjP	1		0	6	2.00	1.07	0.64	$0.92 \pm 0.31$
2-methoxyethanol	109-86-4	76.09	Exp	1		0	6	2.86	1.29	0.84	$1.20\pm0.38$
1-methoxy-2-propanol	107-98-2	90.12	AdjP	1	2	0	2	2.34	1.22	0.85	$1.12\pm0.30$
2-ethoxyethanol	110-80-5	90.12	Exp	1	3	0	2	3.61	1.62	1.02	$1.49 \pm 0.49$
2-methoxy-1-propanol	1589-47-5	90.12	Exp			0	7	2.96	1.21	0.75	$1.13\pm0.41$
3-methoxy-1-propanol	1320-67-8	90.12	Exp			0	7	3.76	1.63	1.03	$1.52 \pm 0.51$
diethylene glycol	111-46-6	106.12	AdjP			0	7	3.27	1.43	0.90	$1.32 \pm 0.45$
tetrahydro-2-furanmethanol	97-99-4	102.13	Exp			0	7	3.22	1.40	0.87	$1.29\pm0.44$
1-ethoxy-2-propanol	1569-02-4	104.15	Exp			0	7	2.96	1.47	0.94	$1.33 \pm 0.41$
2-propoxyethanol	2807-30-9	104.15	AdjP			0	7	3.19	1.50	0.98	$1.38\pm0.42$
3-ethoxy-1-propanol	111-35-3	104.15	Exp	1		0	6	3.98	1.75	1.09	$1.61\pm0.54$
3-methoxy-1-butanol	2517-43-3	104.15	Exp	1		0	6	3.81	1.56	0.97	$1.46\pm0.53$
2-(2-methoxyethoxy) ethanol		120.15	AdjP			0	7	2.55	1.26	0.85	$1.16\pm0.33$
l-propoxy-2-propanol	1569-01-3	118.17	AdjP			0	7	2.56	1.32	0.89	$1.20\pm0.34$
(propylene glycol n-propyl ether)											
2-butoxyethanol	111-76-2	118.17	Exp	1	2	0	2	2.80	1.26	0.76	1.14±0.39
3 methoxy -3 methyl-butanol	56539-66-3	118.17	Exp			0	7	1.46	0.77	0.49	0.69±0.22
n-propoxypropanol	30136-13-1	118.17	Exp			0	7	3.65	1.66	1.05	1.52±0.50
2-(2-ethoxyethoxy) ethanol	111-90-0	134.17	Exp	1	3	0	2	3.13	1.46	0.91	1.32±0.43
dipropylene glycol isomer (1-	110-98-5	134.17	AdjP			0	7	2.20	1.14	0.76	1.04±0.30
[2-hydroxypropyl]-2-			·								
propanol)											
triethylene glycol	112-27-6	150.17	Exp			0	7	3.13	1.46	0.91	$1.32 \pm 0.43$
1-tert-butoxy-2-propanol	57018-52-7	132.20	AdjP			0	7	1.53	0.81	0.51	$0.72 \pm 0.22$
2-tert-butoxy-1-propanol	94023-15-1	132.20	Exp			0	7	1.78	0.72	0.41	$0.66 \pm 0.26$
n-butoxy-2-propanol	5131-66-8	132.20	Exp			0	7	2.59	1.28	0.81	1.15±0.36
propylene glycol n-butyl ether)											
2-(2-propoxyethoxy) ethanol	6881-94-3	148.20	Exp			0	7	2.72	1.32	0.83	1.18±0.38
dipropylene glycol methyl	5001 J-T-J	148.20	-			0	7	1.88	0.96	0.64	0.87±0.24
ether isomer (1-methoxy-2-		110.20	2 10J1			0	,	1.00	0.90	0.04	0.07-0.24
[2-hydroxypropoxy]-propane)	1										
dipropylene glycol methyl	13588-28-8	148.20	AdiP			0	7	2.48	1.13	0.72	1.04±0.33
ether isomer (2-[2-			<b>j</b>			-		-	-		
nethoxypropoxy]-1-											
propanol)											
2-[2-(2-methoxyethoxy)	112-35-6	164.20	Exp			0	7	2.44	1.22	0.77	1.09±0.35
ethoxy] ethanol			-								
2-hexyloxyethanol	112-25-4	146.23	AdjP			0	7	1.98	0.99	0.58	0.86±0.29
2,2,4-trimethyl-1,3-	144-19-4	146.23	Exp			0	7	1.46	0.77	0.48	0.68±0.22
pentanediol			-								
2-(2-butoxyethoxy)-ethanol	112-34-5	162.23	Exp		2	0	7	2.27	1.09	0.65	0.96±0.34
dipropylene glycol ethyl ether		162.23	Exp			0	7	2.61	1.20	0.72	1.07±0.37
2-[2-(2-ethoxyethoxy)	112-50-5	178.23	Exp			0	7	2.33	1.15	0.71	$1.02\pm0.34$
ethoxy] ethanol			-								

Table B-1 (	(continued)
-------------	-------------

Description	CAS	MWt	Rep		Codes [a Expt		Unc		ctivity MOIR		/ gm VOC) Base
tetraethylene glycol	112-60-7	194.23	Exp			0	7	2.39	1.15	0.71	1.03±0.34
1-(butoxyethoxy)-2-propanol		176.25	AdjP			0	7	1.81	0.95	0.59	0.83±0.26
2-[2-(2-propoxyethoxy)	23305-64-8	192.25	Exp			0	7	2.05	1.02	0.62	0.90±0.30
ethoxy] ethanol											
2,5,8,11-tetraoxatridecan-13-ol	23783-42-8	208.25	Exp			0	7	1.85	0.94	0.57	0.83±0.28
2-(2-ethylhexyloxy) ethanol	1559-35-9	174.28	AdjP			0	7	1.44	0.76	0.38	$0.62 \pm 0.25$
2-(2-hexyloxyethoxy) ethanol	112-59-4	190.28	AdjP			0	7	1.72	0.90	0.52	$0.77 \pm 0.27$
glycol ether dpnb {1-(2- butoxy-1-methylethoxy)-2-	29911-28-2	190.28	AdjP			0	7	1.72	0.87	0.53	0.77±0.25
propanol} 2-[2-(2-butoxyethoxy) ethoxy] ethanol	143-22-6	206.28	Exp			0	7	1.85	0.92	0.55	0.81±0.28
tripropylene glycol monomethyl ether	25498-49-1	206.28	Exp			0	7	1.81	0.91	0.55	0.80±0.27
3,6,9,12-tetraoxahexadecan- 1-ol	1559-34-8	250.33	AdjP			0	7	1.61	0.82	0.49	0.71±0.25
methyl formate	107-31-3	60.05	Exp	1		0	6	0.053	0.043	0.035	$0.040 \pm 0.007$
ethyl formate	109-94-4	74.08	Exp	1		0	6	0.45		0.193	$0.25 \pm 0.07$
methyl acetate	79-20-9	74.08	Exp	1	2	0	2	0.067	0.055	0.043	0.050±0.010
gamma- butyrolactone	96-48-0	86.09	Exp			0	7	0.90	0.56	0.38	0.50±0.14
ethyl acetate	141-78-6	88.11	Exp	1	2	0	3	0.59	0.35	0.23	0.31±0.09
methyl propionate	554-12-1	88.11	Exp	1		0	6	0.63	0.32	0.20	$0.29 \pm 0.10$
n-propyl formate	110-74-7	88.11	Exp	1		0	6	0.72	0.44	0.29	0.39±0.13
isopropyl formate	625-55-8	88.11	Exp			0	7	0.34	0.24	0.176	$0.22 \pm 0.05$
ethyl propionate	105-37-3	102.13	Exp	1		0	6	0.72	0.42	0.27	$0.37 \pm 0.11$
isopropyl acetate	108-21-4	102.13	Exp	1	2	0	2	1.03	0.57	0.39	$0.52 \pm 0.14$
methyl butyrate	623-42-7	102.13	Exp	1		0	6	1.05	0.55	0.34	$0.49 \pm 0.16$
methyl isobutyrate	547-63-7	102.13	Exp	1	2	0	2	0.58	0.33	0.21	$0.29 \pm 0.09$
n-butyl formate	592-84-7	102.13	Exp	1		0	6	0.77	0.48	0.32	$0.42 \pm 0.13$
propyl acetate	109-60-4	102.13	Exp	1		0	6	0.72	0.45	0.30	$0.40\pm0.12$
ethyl butyrate	105-54-4	116.16	Exp	1		0	6	1.11	0.60	0.38	0.53±0.16
isobutyl acetate	110-19-0	116.16	Exp		•	0	7	0.58	0.40	0.28	0.35±0.08
methyl pivalate	598-98-1	116.16		1	2	0	2	0.33			0.169±0.055
n-butyl acetate	123-86-4	116.16	-	1	2	0,+	2	0.77	0.49	0.31	$0.42\pm0.13$
n-propyl propionate	106-36-5	116.16	Exp	1		0	6	0.78	0.47	0.30	$0.41\pm0.13$
s-butyl acetate	105-46-4	116.16	Exp	1	2	0	6	1.24	0.75	0.51	0.67±0.18
t-butyl acetate	540-88-5	116.16	Exp	1	3	0	2	0.172	0.097		$0.084 \pm 0.026$
butyl propionate	590-01-2	130.18	Exp			0	7	0.78	0.48	0.29	$0.40\pm0.13$
amyl acetate n-propyl butyrate	628-63-7	130.18 130.18	AdjP	1		0	7 6	0.77 0.98	0.49 0.56	0.28 0.34	0.41±0.14 0.49±0.16
isoamyl acetate (3-	105-66-8 123-92-2	130.18	Exp Exp	1		0 0	7	1.01	0.50	0.34	$0.49\pm0.10$ 0.51±0.17
methylbutyl acetate)											
2-methyl-1-butyl acetate	624-41-9	130.18	Exp			0	7	1.01	0.62	0.40	$0.54 \pm 0.15$
ethyl 3-ethoxy propionate	763-69-9	146.18	AdjP			0	7	3.50	1.44	0.84	$1.32\pm0.51$
hexyl acetates		144.21	LM Euro			0	7	0.72	0.46	0.24	$0.37\pm0.14$
2,3-dimethylbutyl acetate		144.21	Exp Exp			0	7 7	0.69	0.43	0.25	$0.36\pm0.11$
2-methylpentyl acetate 3-methylpentyl acetate		144.21 144.21	Exp			0 0	7	0.90 0.99	0.53 0.59	0.29 0.33	0.44±0.16 0.49±0.17
5-memyipentyl acetate		144.21	AdjP			U	/	0.99	0.39	0.33	0.49±0.1/

Description	CAS	MWt		C	Codes [a	a]		Rea	ctivity	(gm O3	/ gm VOC)
Description	CAS	IVI W L	Rep	k a	Expt	Bias	Unc	MIR	MOIR	EBIR	Base
4-methylpentyl acetate		144.21	Exp			0	7	0.75	0.45	0.24	0.36±0.14
isobutyl isobutyrate	97-85-8	144.21	Exp			0	7	0.55	0.35	0.20	$0.29 \pm 0.09$
n-butyl butyrate	109-21-7	144.21	Exp	1		0	6	1.01	0.57	0.32	$0.48 \pm 0.17$
n-hexyl acetate	142-92-7	144.21	AdjP			0	7	0.62	0.41	0.20	$0.32 \pm 0.13$
methyl amyl acetate (4- methyl-2-pentanol acetate)	108-84-9	144.21	Exp			0	7	1.27	0.67	0.37	0.56±0.20
	624-54-4	144.21	AdjP			0	7	0.65	0.40	0.20	0.32±0.13
2,4-dimethylpentyl acetate	021511	158.24	Exp			0	, 7	0.84	0.47	0.20	0.32±0.15
2-methylhexyl acetate		158.24	AdjP			0	7	0.62	0.39	0.162	$0.29\pm0.14$
3-ethylpentyl acetate		158.24	Exp			0	7	1.01	0.59	0.31	$0.29\pm0.14$ $0.48\pm0.18$
3-methylhexyl acetate		158.24	Exp			0	7	0.81	0.49	0.24	0.38±0.16
4-methylhexyl acetate		158.24	Exp			0	7	0.74	0.44	0.24	$0.35\pm0.15$ 0.35±0.15
5-methylhexyl acetate		158.24	AdjP			0	7	0.52	0.33	0.123	$0.33\pm0.13$ $0.24\pm0.13$
	2050-01-3	158.24	Exp			0	7	0.32	0.33	0.123	$0.24\pm0.13$ $0.35\pm0.14$
5 5	112-06-1	158.24	Ехр			0	7	0.73	0.45	0.22	$0.33\pm0.14$ $0.28\pm0.14$
2,4-dimethylhexyl acetate	112-00-1	172.26	AdjP			0	7	0.68	0.38	0.162	$0.20\pm0.14$ $0.30\pm0.15$
2-ethyl-hexyl acetate	103-09-3	172.26	AdjP			0	7	0.58	0.41	0.102	$0.30\pm0.13$ $0.26\pm0.15$
3,4-dimethylhexyl acetate	105-09-5	172.26	AdjP			0	7	0.79	0.30	0.125	$0.20\pm0.15$ $0.38\pm0.16$
3,5-dimethylhexyl acetate		172.26	Exp			0	7	0.90	0.48	0.23	$0.33\pm0.10$ $0.40\pm0.18$
3-ethylhexyl acetate		172.20	Exp			0	7	0.90	0.31	0.23	$0.40\pm0.13$ $0.38\pm0.17$
3-methylheptyl aceate		172.20	Ехр Ехр			0	7	0.82	0.49	0.23	$0.38\pm0.17$ $0.28\pm0.14$
4,5-dimethylhexyl acetate		172.20	-			0	7	0.59	0.38	0.149	$0.28\pm0.14$ $0.28\pm0.14$
4-methylheptyl acetate		172.20	AdjP Evn			0	7	0.58	0.37	0.130	$0.28\pm0.14$ $0.26\pm0.14$
5-methylheptyl aceate		172.20	Exp			0	7	0.58	0.30	0.142	$0.20\pm0.14$ $0.24\pm0.14$
	112-14-1	172.20	AdjP Evn			0	7	0.55	0.34	0.113	$0.24\pm0.14$ $0.23\pm0.13$
-	112-14-1		Exp				7	0.30		0.120	
2,3,5-teimethylhexyl acetate		186.29	AdjP			0 0	7	0.77	0.45 0.40	0.20	0.35±0.16 0.30±0.15
2,3-dimethylheptyl acetate		186.29 186.29	Exp AdjP			0	7	0.60	0.40	0.107	$0.30\pm0.13$ $0.25\pm0.15$
2,4-dimethylheptyl acetate 2,5-dimethylheptyl acetate		186.29				0	7	0.00	0.30	0.111	$0.23\pm0.13$ $0.32\pm0.16$
2-methyloctyl acetate		186.29	Exp AdjP			0	7	0.70	0.43	0.180	$0.32\pm0.10$ 0.185±0.137
3,5-dimethylheptyl acetate		186.29				0	7	0.44	0.29	0.008	$0.183\pm0.137$ $0.31\pm0.17$
			AdjP				7	0.72	0.42	0.158	
3,6-dimethylheptyl acetate		186.29	Exp Evp			0 0	7				$0.31\pm0.16$
3-ethylheptyl acetate		186.29	Exp					0.55	0.35	0.126	$0.25\pm0.14$
4,5-dimethylheptyl acetate		186.29 186.29				0	7	0.61 0.70		0.148 0.160	$0.28 \pm 0.14$
4,6-dimethylheptyl acetate			Exp Evr			0	7 7				$0.30\pm0.16$
4-methyloctyl acetate		186.29	Exp			0		0.54		0.122	$0.24\pm0.14$
5-methyloctyl acetate	142 12 5	186.29	AdjP			0	7	0.48	0.31	0.082	$0.20\pm0.14$
n-nonyl acetate	143-13-5	186.29	Exp			0	7	0.45		0.096	$0.20\pm0.13$
3,6-dimethyloctyl acetate		200.32	Exp			0	7	0.70		0.171	$0.31\pm0.16$
3-isopropylheptyl acetate			-			0	7	0.46		0.082	$0.20\pm0.14$
4,6-dimethyloctyl acetate			Exp			0	7	0.68		0.153	$0.29\pm0.16$
3,5,7-trimethyloctyl acetate		214.34	-			0	7	0.57		0.104	$0.24 \pm 0.15$
3-ethyl-6-methyloctyl acetate		214.34	5			0	7	0.54		0.104	0.23±0.15
4,7-dimethylnonyl acetate	111.00.0	214.34				0	7	0.43		0.057	0.171±0.135
methyl dodecanoate {methyl laurate}	111-82-0	214.34	Exp			0	7	0.40	0.26	0.074	0.175±0.116
2,3,5,7-tetramethyloctyl acetate		228.37	Exp			0	7	0.54	0.33	0.113	0.23±0.14
3,5,7-trimethylnonyl acetate		228.37	AdjP			0	7	0.54	0.32	0.099	0.22±0.14

Description	CAS	MWt	Don		Codes [		Uno		•	(gm O3 EBIR	/ gm VOC)
			Rep	ка	Expt		Unc		MOIK		Base
3,6,8-trimethylnonyl acetate		228.37	2			0	7	0.51	0.31	0.078	$0.20\pm0.15$
2,4,6,8-tetramethylnonyl acetate		242.40	AdjP			0	7	0.43	0.26	0.057	0.168±0.132
3-ethyl-6,7-dimethylnonyl acetate		242.40	AdjP			0	7	0.53	0.33	0.104	0.23±0.15
4,7,9-trimethyldecyl acetate		242.40	AdjP			0	7	0.35	0.22	0.022	0.126±0.126
nethyl myristate {methyl etradecanoate}	124-10-7	242.40	Exp			0	7	0.37	0.24	0.067	0.159±0.108
2,3,5,6,8-pentaamethylnonyl acetate		256.42	Exp			0	7	0.57	0.36	0.136	0.26±0.14
3,5,7,9-tetramethyldecyl acetate		256.42	AdjP			0	7	0.40	0.25	0.046	0.155±0.134
5-ethyl-3,6,8-trimethylnonyl acetate		256.42	AdjP			0	7	0.69	0.40	0.154	0.30±0.16
limethyl carbonate	616-38-6	90.08	Exp	1	2	0	2	0.055	0.045	0.035	0.041±0.008
propylene carbonate	108-32-7	102.09	Exp	1	2	+	2	0.26		0.137	0.166±0.037
nethyl lactate	547-64-8	104.10	Exp	1		0	6	2.63	1.06	0.58	0.96±0.42
-methoxyethyl acetate	110-49-6	118.13	Exp			0	7	1.08	0.65	0.47	0.59±0.13
thyl lactate	97-64-3	118.13	Exp	1		0	6	2.42	1.04	0.60	0.94±0.38
nethyl isopropyl carbonate	51729-83-0	118.13	Exp	1	2	0	2	0.59	0.34	0.23	0.31±0.08
-methoxy-2-propyl acetate	108-65-6	132.16	Exp	1	2	0,+	2	1.63	0.83	0.56	0.76±0.21
-ethoxyethyl acetate	111-15-9	132.16	Exp			0	7	1.76	0.89	0.58	0.80±0.23
	70657-70-4	132.16	Exp			0	7	1.06	0.59	0.41	0.54±0.13
nethoxypropanol acetate	84540-57-8	132.16	Exp			0	7	1.76	0.93	0.60	0.83±0.25
limethyl succinate	106-65-0	146.14	Exp	1	2	0	2	0.21	0.131	0.081	0.113±0.03
thylene glycol diacetate	111-55-7	146.14	Exp			0	7	0.62	0.37	0.24	0.32±0.11
liisopropyl carbonate	6482-34-4	146.18	Exp			0	7	0.94	0.49	0.30	0.43±0.13
,2-propylene glycol liacetate	623-84-7	160.17	Exp			0	7	0.57	0.36	0.24	0.32±0.08
limethyl glutarate	1119-40-0	160.17	AdjP	1	2	0	2	0.39	0.22	0.108	0.179±0.074
2-butoxyethyl acetate	112-07-2	160.21	Exp			0	7	1.52	0.80	0.50	$0.70 \pm 0.22$
limethyl adipate	627-93-0	174.19	AdjP	1		0	6	1.72	0.80	0.44	$0.70 \pm 0.27$
-(2-ethoxyethoxy) ethyl cetate	112-15-2	176.21	AdjP			0	7	1.39	0.74	0.47	0.65±0.19
ipropylene glycol n-propyl ther isomer #1		176.25	AdjP			0	7	1.89	0.96	0.60	0.85±0.26
lipropylene glycol methyl ther acetate isomer #1		190.24	AdjP			0	7	1.30	0.68	0.42	0.59±0.18
lipropylene glycol methyl ther acetate isomer #2		190.24	AdjP			0	7	1.43	0.72	0.44	0.64±0.21
lipropylene glycol methyl ther acetate isomers	88917-22-0	190.24	LM			0	7	1.36	0.70	0.43	0.62±0.19
lyceryl triacetate	102-76-1	218.20	Exp			0	7	0.50	0.31	0.178	0.26±0.09
-(2-butoxyethoxy) ethyl cetate	124-17-4	204.26	Exp			0	7	1.29	0.68	0.40	0.58±0.20
ubstituted c7 ester (c12)		216.32	LM			0	7	0.75	0.39	0.20	0.32±0.13
-hydroxy-2,2,4- rimethylpentyl-3-isobutyrate	18491-15-1	216.32	Exp			0	7	0.84	0.40	0.21	0.34±0.13
B-hydroxy-2,2,4- rimethylpentyl-1-isobutyrate	77-68-9	216.32	AdjP			0	7	0.71	0.39	0.191	0.31±0.13

Description	CAS	MWt	D -		Codes [a	-	TT.				/ gm VOC)
-			Rep	ка	Expt	Bias	Unc	MIK	MOIR	EBIK	Base
texanol isomers	25265-77-4	216.32	LM	1	2	0	2	0.75	0.39	0.20	$0.32{\pm}0.13$
substituted c9 ester (c12)		216.32	LM			0	7	0.75	0.39	0.20	$0.32 \pm 0.13$
dimethyl sebacate	106-79-6	230.30	Exp			0	7	0.38	0.23	0.070	0.161±0.100
diisopropyl adipate	6938-94-9	230.30	Exp			0	7	1.22	0.52	0.22	$0.43 \pm 0.21$
ethylene oxide	75-21-8	44.05	Exp	1		0	6	0.036	0.032	0.026	0.029±0.005
propylene oxide	75-56-9	58.08	Exp	1		0	6	0.28	0.21	0.159	0.188±0.037
1,2-epoxybutane	106-88-7	72.11	Exp	1		0	6	0.85	0.62	0.46	0.55±0.13
formic acid	64-18-6	46.03	Exp	1		0	6	0.062	0.045	0.035	0.041±0.008
acetic acid	64-19-7	60.05	Exp	1		0	6	0.67	0.32	0.20	0.29±0.10
glycolic acid	79-14-1	76.05	AdjP			0	8	2.35	0.92	0.49	$0.84 \pm 0.39$
peroxyacetic acid	79-21-0	76.05	LM			0	8	0.53	0.26	0.161	$0.23 \pm 0.08$
acrylic acid	79-10-7	72.06	AdjP			0	8	11.38	4.00	2.26	3.81±1.74
propionic acid	79-09-4	74.08	Exp			0	7	1.18	0.57	0.34	0.51±0.18
methacrylic acid	79-41-4	86.09	Exp			0	8	18.56	6.17	3.52	5.95±2.83
sobutyric acid	79-31-2	88.11	Exp			0	7	1.16	0.59	0.38	0.53±0.17
outanoic acid	107-92-6	88.11	AdjP			0	7	1.76	0.88	0.55	0.79±0.26
nalic acid	6915-15-7	134.09	AdjP			0	8	6.92	2.44	1.33	2.29±1.07
3-methylbutanoic acid	503-74-2	102.13	AdjP			0	7	4.17	1.69	0.98	$1.56\pm0.64$
adipic acid	124-04-9	146.14	AdjP			0	8	2.95	1.41	0.88	1.27±0.43
2-ethyl hexanoic acid	149-57-5	144.21	Exp			0	7	3.21	1.39	0.75	1.23±0.49
methyl acrylate	96-33-3	86.09	Exp			0	8	11.50	3.90	2.18	3.73±1.76
vinyl acetate	108-05-4	86.09	Exp			0	8	3.16	1.21	0.72	1.14±0.46
2-methyl-3-butene-2-ol	115-18-4	86.13	Exp	1		0	8	4.81	2.00	1.29	$1.88 \pm 0.64$
ethyl acrylate	140-88-5	100.12	Exp			0	8	7.71	2.87	1.67	2.70±1.12
methyl methacrylate	80-62-6	100.12	Exp			0	8	15.67	5.20	2.95	5.02±2.39
ethyl methacrylate	97-63-2	114.14	Exp			0	8	12.50	4.21	2.38	4.04±1.90
hydroxypropyl acrylate	2918-23-2	130.14	Exp			0	8	4.82	1.94	1.16	$1.80\pm0.67$
n-butyl acrylate	141-32-2	128.17	Exp			0	8	4.95	1.91	1.08	1.76±0.72
isobutyl acrylate	106-63-8	128.17	AdjP			0	8	4.64	1.81	1.01	1.66±0.69
butyl methacrylate	97-88-1	142.20	Exp			0	8	8.71	2.96	1.64	2.82±1.33
isobutyl methacrylate	97-86-9	142.20	Exp			0	8	8.63	2.93	1.62	2.79±1.33
a-terpineol	98-55-5	154.25	Exp			0	8	4.62	1.67	0.90	1.57±0.77
2-ethyl-hexyl acrylate	103-11-7	184.28	Exp			0	8	2.46	0.96	0.47	0.85±0.39
furan	110-00-9	68.07	Exp	1	3	-	4	9.03	3.57	2.10	3.33±1.33
2-methyl furan	534-22-5	82.10	Exp	1	3	0	4	8.20	3.19	1.88	2.99±1.20
3-methyl furan	930-27-8	82.10	Exp	1	3	0	4	6.77	2.77	1.67	2.58±0.97
2-ethyl furan	3208-16-0	96.13	LM			0	8	7.01	2.72	1.61	2.55±1.02
2,5-dimethyl furan	625-86-5	96.13	Exp	1	3	0	4	7.78	2.96	1.74	2.79±1.14
penzyl alcohol	100-51-6	108.14	Exp	1	2	0	4	5.08	1.77	0.85	1.62±0.82
formaldehyde	50-00-0	30.03	Exp	1	1	0	1 a	9.59	2.89	1.40	2.79±1.67
acetaldehyde	75-07-0	44.05	Exp	1	2	0	1	6.46	2.52	1.62	2.42±0.85
propionaldehyde	123-38-6	58.08	Exp	1		0	6	6.96	2.72	1.72	2.58±0.92
2-methylpropanal	78-84-2	72.11	Exp	1		0	7	5.15	2.08	1.35	1.98±0.67
butanal	123-72-8	72.11	Exp	1		0	, 7	5.85	2.30	1.45	$2.18\pm0.77$
c4 aldehydes		72.11	LM	-		0	7	5.85	2.30	1.45	2.18±0.77
2,2-dimethylpropanal	630-19-3	86.13	Exp	1		0	8	4.80	1.88	1.13	$1.80\pm0.62$
(pivaldehyde) 3-methylbutanal (isovaleraldehyde)	590-86-3	86.13	Exp	1		0	8	4.89	1.91	1.22	1.82±0.64

Description	CAS	MWt		C	Codes [a	-					/ gm VOC)
	CAS	IVI VV L	Rep	k a	Expt	Bias	Unc	MIR	MOIR	EBIR	Base
pentanal (valeraldehyde)	110-62-3	86.13	Exp	1		0	8	4.98	1.98	1.26	1.88±0.65
c5 aldehydes		86.13	LM			0	8	4.98	1.98	1.26	$1.88 \pm 0.65$
glutaraldehyde	111-30-8	100.12	Exp			0	8	4.21	1.70	1.13	$1.62 \pm 0.53$
hexanal	66-25-1	100.16	Exp	1		0	8	4.26	1.70	1.07	$1.60\pm0.56$
c6 aldehydes		100.16	LM			0	8	4.26	1.70	1.07	$1.60\pm0.56$
heptanal	111-71-7	114.19	Exp	1		0	8	3.60	1.43	0.90	$1.35 \pm 0.48$
c7 aldehydes		114.19	LM			0	8	3.60	1.43	0.90	$1.35 \pm 0.48$
2-methyl-hexanal	925-54-2	114.19	Exp			0	8	3.45	1.41	0.88	$1.32 \pm 0.46$
octanal	124-13-0	128.21	Exp			0	8	3.08	1.22	0.74	$1.14 \pm 0.42$
c8 aldehydes		128.21	LM			0	8	3.08	1.22	0.74	$1.14\pm0.42$
glyoxal	107-22-2	58.04	Exp	1		0	6	12.59	3.94	2.02	3.81±2.17
methyl glyoxal	78-98-8	72.06	Exp	1		0	6	16.60	5.25	2.85	5.10±2.68
acrolein	107-02-8	56.06	Exp	1	3	0	2	7.37	2.69	1.62	2.56±1.01
crotonaldehyde	4170-30-3	70.09	Exp	1		0	8	9.34	3.35	1.98	3.20±1.33
methacrolein	78-85-3	70.09	Exp	1	2	0	2	5.96	2.19	1.34	$2.09 \pm 0.81$
hydroxy methacrolein	40364-84-9	86.09	Exp			0	8	6.16	2.35	1.42	2.22±0.85
lumped c5+ unsaturated		100.12	Exp			0	8	6.33	2.34	1.38	2.22±0.89
carbonyl species			1								
benzaldehyde	100-52-7	106.12	Exp	1	3	0	2	-0.71	-0.73	-1.05	-0.89±0.26
tolualdehyde		120.15	LM			0	7	-0.63	-0.65	-0.93	$-0.78 \pm 0.23$
acetone	67-64-1	58.08	Exp	1	1	0	2	0.35	0.146	0.088	0.135±0.049
cyclobutanone	1191-95-3	70.09	Exp	1		0	8	0.58	0.34	0.23	0.30±0.09
methyl ethyl ketone	78-93-3	72.11	Exp	1	2	0	2	1.45	0.62	0.37	0.56±0.20
cyclopentanone	120-92-3	84.12	Exp	1		0	8	1.08	0.65	0.42	0.57±0.17
c5 cyclic ketones		84.12	LM			0	8	1.08	0.65	0.42	0.57±0.17
2-pentanone	107-87-9	86.13	Exp	1	2	0	2	2.72	1.33	0.85	1.21±0.37
3-pentanone	96-22-0	86.13	Exp	1		0	6	1.18	0.59	0.37	0.52±0.18
c5 ketones		86.13	LM			0	7	2.72	1.33	0.85	1.21±0.37
methyl isopropyl ketone	563-80-4	86.13	Exp	1		0	6	1.60	0.79	0.50	0.71±0.22
2,4-pentanedione	123-54-6	100.12	Exp			0	8	0.99	0.38	0.22	0.35±0.14
cyclohexanone	108-94-1	98.14	Exp	1	2	0	2	1.25	0.72	0.42	0.61±0.22
c6 cyclic ketones	100 / 11	98.14	LM	•	-	0	7	1.25	0.72	0.42	0.61±0.22
4-methyl-2-pentanone	108-10-1	100.16	Exp	1	2	0	3	3.78	1.67	1.07	1.55±0.51
methyl n-butyl ketone	591-78-6	100.16	Exp	1	-	0	8	3.02	1.49	0.94	1.34±0.43
methyl t-butyl ketone	75-97-8	100.16	Exp	1		0	8	0.62	0.32	0.20	0.29±0.09
c6 ketones	10 91 0	100.16	LM	1		0	8	3.02	1.49	0.94	1.34±0.43
c7 cyclic ketones		112.17	LM			0	8	1.09	0.63	0.37	0.53±0.19
2-heptanone	110-43-0	114.19	Exp	1	3	?	4	2.23	1.16	0.69	1.01±0.34
2-methyl-3-hexanone	7379-12-6	114.19	Exp	1	5	0	8	1.44	0.77	0.47	$0.67\pm0.23$
di-isopropyl ketone	565-80-0	114.19	Exp	1		0	8	1.23	0.67	0.40	0.58±0.21
c7 ketones	505-80-0	114.19	LM	1		0	8	2.23	1.16	0.40	1.01±0.34
5-methyl-2-hexanone	110-12-3	114.19	AdjP	1		0	8	2.23	1.19	0.76	$1.01\pm0.34$ $1.06\pm0.33$
3-methyl-2-hexanone	2550-21-2	114.19	Exp	1		0	8	2.28	1.19	0.70	1.10±0.35
c8 cyclic ketones	2330-21-2	126.20	LXP LM			0	8	2.43 0.97	0.56	0.77	$1.10\pm0.30$ 0.47±0.17
2-octanone	111-13-7	126.20	Exp	1		0	8 8	1.29	0.30	0.33	$0.47\pm0.17$ $0.60\pm0.23$
c8 ketones	111-13-/	128.21	Ехр LM	1		0	8 8	1.29	0.73	0.39	$0.60\pm0.23$ $0.60\pm0.23$
								0.87			
c9 cyclic ketones	04 65 5	140.22				0	8		0.50	0.30	$0.43\pm0.15$
2-propyl cyclohexanone	94-65-5		AdjP			0	8	1.40	0.76	0.38	$0.62 \pm 0.26$
4-propyl cyclohexanone	40649-36-3	140.22	Exp			0	8	1.72	0.89	0.49	0.75±0.29

				(	Codes [	al		Rea	ctivity	(gm O ²	3 / gm VOC)
Description	CAS	MWt	Rep		Expt		Unc		MOIR		Base
2-nonanone	821-55-6	142.24	Exp	1		0	8	0.98	0.57	0.27	0.44±0.19
di-isobutyl ketone (2,6- dimethyl-4-heptanone)	108-83-8	142.24	Exp	1		0	8	2.57	1.15	0.68	1.03±0.36
c9 ketones		142.24	LM			0	8	0.98	0.57	0.27	0.44±0.19
camphor	76-22-2	152.23	Exp			0	8	0.43	0.26	0.089	$0.184 \pm 0.111$
c10 cyclic ketones		154.25	LM			0	8	0.79	0.46	0.27	$0.39 \pm 0.14$
2-decanone	693-54-9	156.27	AdjP	1		0	8	0.80	0.48	0.187	0.35±0.18
c10 ketones		156.27	LM			0	8	0.80	0.48	0.187	0.35±0.18
2,6,8-trimethyl-4-nonanone; isobutyl heptyl ketone	123-18-2	184.32	Exp			0	8	1.56	0.75	0.39	0.63±0.25
biacetyl	431-03-8	86.09	Exp	1		0	6	20.10	6.46	3.68	6.31±3.13
methylvinyl ketone	78-94-4	70.09	Exp	1	3	0	2	9.56	3.67	2.23	3.47±1.34
mesityl oxide (2-methyl-2- penten-4-one)	141-79-7	98.14	LM			0	8	6.46	2.39	1.41	2.26±0.92
isophorone {3,5,5-trimethyl- 2-cyclohexenone}	78-59-1	138.21	LM			0	8	4.58	1.70	1.00	1.60±0.65
1-nonene-4-one	61168-10-3	140.22	Exp			0	8	3.00	1.24	0.71	$1.12\pm0.43$
hydroxy acetone	116-09-6	74.08	Exp	1		0	8	3.21	1.20	0.66	1.11±0.49
dihydroxyacetone	96-26-4	90.08	Exp			0	8	3.72	1.43	0.80	1.32±0.57
methoxy acetone	5878-19-3	88.11	Exp	1		0	8	1.96	0.95	0.63	0.88±0.25
diacetone alcohol	123-42-2	116.16	Exp			0	8	0.56	0.30	0.184	$0.26 \pm 0.09$
phenol	108-95-2	94.11	LM			0	8	2.75	0.163	-0.89	-0.057±0.867
c7 alkyl phenols	1319-77-3	108.14	LM			0	5	2.40	0.142	-0.78	$-0.050\pm0.754$
m-cresol	108-39-4	108.14	LM		4	-,0	5	2.40	0.142	-0.78	$-0.050\pm0.754$
p-cresol	106-44-5	108.14	LM		4	0?	5	2.40	0.142	-0.78	$-0.050\pm0.754$
o-cresol	95-48-7	108.14	Exp	1	4	?	5	2.40	0.142	-0.78	$-0.050\pm0.754$
2,4-dimethyl phenol	105-67-9	122.16	LM			0	8	2.12	0.126	-0.69	$-0.044 \pm 0.668$
2,5-dimethyl phenol		122.16	LM			0	8	2.12	0.126	-0.69	$-0.044 \pm 0.668$
3,4-dimethyl phenol	95-65-8	122.16	LM			0	8	2.12	0.126	-0.69	$-0.044 \pm 0.668$
2,3-dimethyl phenol	526-75-0	122.16	LM			0	8	2.12	0.126	-0.69	$-0.044 \pm 0.668$
2,6-dimethyl phenol	576-26-1	122.16	LM			0	8	2.12	0.126	-0.69	$-0.044 \pm 0.668$
c8 alkyl phenols		122.16	LM			0	8	2.12	0.126	-0.69	$-0.044 \pm 0.668$
2,3,5-trimethyl phenol	697-82-5	136.19	LM			0	8				$-0.039 \pm 0.599$
2,3,6-trimethyl phenol	2416-94-6	136.19	LM			0	8	1.90	0.113	-0.62	-0.039±0.599
c9 alkyl phenols		136.19	LM			0	8	1.90			-0.039±0.599
c10 alkyl phenols		150.22	LM			0	8	1.73			$-0.036 \pm 0.543$
c11 alkyl phenols		164.24	LM			0	8	1.58			$-0.033 \pm 0.497$
c12 alkyl phenols		178.27	LM			0	8	1.45		-0.47	$-0.030 \pm 0.458$
methoxybenzene; anisole	100-66-3	108.14	Exp	1		0	8	6.61	2.25	1.04	$2.05 \pm 1.08$
2-phenoxyethanol; ethylene glycol phenyl ether	122-99-6	138.16	Exp			0	8	4.43	1.64	0.85	1.50±0.68
phthalic anhydride	85-44-9	148.12	Exp			0	8	2.53	0.92	0.41	$0.81 \pm 0.43$
1-phenoxy-2-propanol	770-35-4	152.19	LM			0	8	1.55	0.63	0.28	$0.54 \pm 0.27$
1,2-diacetyl benzene	704-00-7	162.19	Exp	1		0	8	2.20	0.80	0.34	$0.70 \pm 0.38$
diethyl phthalate	84-66-2	222.24	Exp			0	8	1.58	0.59	0.26	$0.52 \pm 0.27$
dibutyl phthalate	84-74-2	278.34	Exp			0	8	1.21	0.48	0.22	$0.42 \pm 0.20$
nitrobenzene	98-95-3	123.11	Exp	1		0	8	0.054		-0.013	
m-nitrotoluene	99-08-1	137.14	Exp	1		0	8	0.49			$0.130 \pm 0.100$
para toluene isocyanate	622-58-2	133.15	Exp	1	2	0	5	1.04	-0.077	-0.52	-0.167±0.372

Description	CAS	MWt	Rep		Codes [ Expt		Unc	Reactivity (gm O3 / gm VOC) MIR MOIR EBIR Base
2,4-toluene diisocyanate	584-84-9	174.16	Exp	1	2	0	5	-0.084 -0.54 -0.82 -0.61±0.23
2,6-toluene diisocyanate	91-08-7	174.16	LM		4	0	5	-0.084 -0.54 -0.82 -0.61±0.23
toluene diisocyanate (mixed	26471-62-5	174.16	LM			0	5	-0.084 -0.54 -0.82 -0.61±0.23
isomers)								
methylene diphenylene	101-68-8	250.25	Exp			0	8	0.88 0.020 -0.31 -0.044±0.269
diisocyanate								
methylamine	74-89-5	31.06	[b]	1				
dimethyl amine	124-40-3	45.08	[b]	1				
ethyl amine	75-04-7	45.08	[b]	1				
trimethyl amine	75-50-3	59.11	[b]	1				
triethyl amine	121-44-8	101.19	[b]					
ethanolamine	141-43-5	61.08	[b]		3a			
dimethylaminoethanol	108-01-0	89.14	[b]	1				
2-amino-1-butanol	96-20-8	89.14	[b]					
2-amino-2-methyl-1-propanol	124-68-5	89.14	[b]		3a			
diethanol amine	111-42-2	105.14	[b]					
triethanolamine	102-71-6	149.19	[b]					
triisopropanolamine	122-20-3	191.27	[b]					
methyl nitrite	624-91-9	61.04	Exp	1		0	6	10.94 4.76 4.20 5.05±1.34
acrylonitrile	107-13-1	53.06	Exp	1		0	10	2.18 1.09 0.73 1.01±0.29
n-methyl-2-pyrrolidone	872-50-4	99.13	Exp	1	2	0	2	2.28 1.16 0.68 1.01±0.35
methyl chloride	74-87-3	50.49	Exp	1		0	10	0.037 0.020 0.013 0.018±0.005
dichloromethane	75-09-2	84.93	Exp	1		0	10	0.038 0.026 0.018 0.023±0.006
methyl bromide	74-83-9	94.94	Exp	1		0	10	0.018 0.010 0.006 0.009±0.003
chloroform	67-66-3	119.38	Exp	1		0	10	0.020 0.014 0.010 0.012±0.003
carbon tetrachloride	56-23-5	153.82	LM			0	1	0 0 0 0
methylene bromide	74-95-3	173.83	LM			0	1	0 0 0 0
ethyl chloride	75-00-3	64.51	Exp	1		0	10	0.27 0.168 0.111 0.147±0.043
1,1-dichloroethane	75-34-3	98.96	Exp	1		0	10	0.065 0.043 0.030 0.038±0.009
1,2-dichloroethane	107-06-2	98.96	Exp	1		0	10	0.21 0.099 0.058 0.088±0.031
ethyl bromide	74-96-4	108.97	Exp	1		0	20	0.121 0.075 0.050 0.066±0.020
1,1,1-trichloroethane	71-55-6	133.40	Exp	1		0	10	0.005 0.003 0.002 0.003±0.001
1,1,2-trichloroethane	79-00-5	133.40	Exp	1		0	10	0.082 0.043 0.026 0.038±0.012
1,2-dibromoethane	106-93-4	187.86	Exp	1		0	20	0.098 0.047 0.028 0.042±0.015
1,2-dichloropropane	78-87-5	112.99	Exp			0	10	0.28 0.136 0.082 0.121±0.041
n-propyl bromide	106-94-5	122.99	Exp	1	2x	-,+2	20	0.40 0.22 0.135 0.190±0.061
1-chlorobutane	109-69-3	92.57	Exp			0	10	1.04 0.59 0.37 0.52±0.16
n-butyl bromide	109-65-9	137.02	Exp	1	2x	-,+2	20	0.78 0.44 0.28 0.38±0.12
3-(chloromethyl)-heptane	123-04-6	148.67	LM	-		0	10	$0.86  0.53  0.27  0.42 \pm 0.17$
vinyl chloride	75-01-4	62.50	Exp	1		ů	10	2.71 1.42 0.95 1.29±0.37
1,1-dichloroethene	75-35-4	96.94	Exp	-		ů	10	2.76 1.22 0.82 1.13±0.36
trans-1,2-dichloroethene	156-60-5	96.94	Exp	1		0	10	1.66 0.75 0.44 0.67±0.25
cis-1,2-dichloroethene		96.94	LM	•		0	10	1.66 0.75 0.44 0.67±0.25
trichloroethylene	79-01-6	131.39	Exp	1	2x	+2	20	$0.61$ $0.33$ $0.21$ $0.29\pm0.09$
perchloroethylene	127-18-4	165.83	Exp	1	<u></u>	0	10	0.029 0.020 0.013 0.017±0.005
3-chloropropene	, 10 1	76.52	Exp			0	10	$12.20 \ 4.04 \ 2.20 \ 3.84 \pm 1.87$
trans-1,3-dichloropropene	10061-02-6	110.97	Exp	1	2m	0	3	$5.00  1.83  1.03  1.71\pm0.75$
cis-1,3-dichloropropene	10061-02-0	110.97	Exp	1	2m	0	3	$3.66  1.44  0.83  1.33 \pm 0.55$
1,3-dichloropropene mixture	10001-01-5	110.97	LM	1	2	0	2	4.25 1.61 0.92 1.49±0.63
1,5-diemotopropene mixture		110.7/	LIVI	1	4	U	4	T.25 1.01 0.92 1.49±0.03

Table B-1 (continued)						1		n	,,	( 02	
Description	CAS	MWt	Rep		Codes [ Expt	-	Unc		MOIR		/ gm VOC) Base
2-(cl-methyl)-3-cl-propene	1871-57-4	125.00	Exp	1	4	-	20	6.75	2.30	1.30	2.18±1.00
monochlorobenzene	108-90-7	112.56	Exp	1		0	8	0.31		-0.068	
p-dichlorobenzene	106-46-7	147.00	Exp			0	10	0.171		-0.039	
hexafluorobenzene	392-56-3	186.05	Exp	1		0	8			-0.011	0.002±0.013
benzotrifluoride	98-08-8	146.11	Exp	1		0	8	0.29		0.042	0.092±0.053
p-trifluoromethyl-cl-benzene		180.55	Exp	1		0	8	0.122			$0.039 \pm 0.023$
chloroacetaldehyde	107-20-0	78.50	Exp	1		0	7	12.44		1.85	3.58±2.03
chloropicrin	76-06-2	164.38	Exp	1	2	0	1	1.87	1.08	1.16	$1.18\pm0.19$
hexamethyldisiloxane	107-46-0	162.38	Exp	1	3	0	5		0.020		$0.020\pm0.020$
hydroxymethyldisiloxane	107 10 0	164.35	Exp	1	3	0	5		-0.019		$-0.015\pm0.042$
d4 cyclosiloxane	556-67-2	296.62	Ехр	1	3	0	5				$-0.013\pm0.042$ $-0.011\pm0.016$
d5 cyclosiloxane	541-02-6	370.77	Ехр	1	4	0	5				$-0.011\pm0.010$ $-0.014\pm0.019$
carbon disulfide	75-15-0	76.14	Ехр	1	2	0	2	0.23		0.001	$0.147 \pm 0.019$
methyl isothiocyanate		73.12	-	1	2	0	2	0.23	0.139	0.125	$0.147\pm0.020$ $0.20\pm0.03$
5	556-61-6		Exp Evr	1	2		2 4	0.51 6.63	0.21 2.47	1.54	
dimethyl sulfoxide	67-68-5	78.13	Exp		2	-2,0					$2.37\pm0.96$
eptc (s-ethyl	759-94-4	189.32	Exp	1	2	0	2	1.57	0.82	0.50	0.72±0.24
dipropylthiocarbamate)		107 20	Eme			0	7	1 42	0.70	0.42	0 (2) 0 21
molinate		187.30	Exp			0	7	1.43	0.70	0.43	$0.62 \pm 0.21$
pebulate		203.34	Exp			0	7	1.58	0.79	0.46	$0.69 \pm 0.24$
thiobencarb		257.78	Exp			0	8	0.64	0.27	0.100	0.21±0.11
Base ROG Mixture		14.44	Mix			0	7	3.56	1.46	0.81	1.32±0.53
Final LEV RFA		14.03	Mix			0	7	3.48	1.43	0.77	$1.28 \pm 0.53$
TLEV Exhaust RFA		14.04	Mix			0	7	3.95	1.58	0.86	$1.43 \pm 0.61$
TLEV Exhaust Phase 2		14.12	Mix			0	7	3.91	1.57	0.87	1.43±0.59
Final LEV Phase 2		14.22	Mix			0	7	3.39	1.40	0.77	1.26±0.51
TLEV Exhaust LPG		14.86	Mix			0	7	2.02	0.89	0.55	$0.82 \pm 0.28$
TLEV Exhaust CNG		15.22	Mix			0	7	0.71	0.34	0.22	0.31±0.10
TLEV Exhaust E-85		20.74	Mix			0	7	2.48	1.18	0.75	$1.08\pm0.34$
TLEV Exhaust M-85		27.45	Mix			0	7	1.56	0.62	0.35	0.57±0.24
Composite mineral spirit		14.06	Mix			0	7	1.75	0.80	0.36	$0.66 \pm 0.30$
(naphthas or lactol spirits) (CARB Profile ID 802)											
Thinning Solvent/Mineral Spirits (Cal Poly Slo. 1996)		14.40	Mix			0	7	1.79	0.85	0.41	0.71±0.30
Safety-Kleen Mineral Spirits "A" (Type I-B, 91% Alkanes)	)	14.08	Mix		2	0,+	7	1.09	0.57	0.23	0.44±0.22
Safety-Kleen Mineral Spirits "B" (Type II-C)		14.10	Mix		2	0,+	7	0.62	0.38	0.127	0.27±0.17
Safety-Kleen Mineral Spirits "C" (Type II-C)		14.11	Mix		2	0,+	7	0.62	0.39	0.126	0.27±0.17
Safety-Kleen Mineral Spirits "D" (Type II-C)		14.12	Mix		2	0,+	7	0.62	0.39	0.127	0.27±0.17
Exxon Exxol(r) D95 Fluid		14.11	Mix		2	0	7	0.53	0.33	0.105	0.23±0.15
Exxon Isopar(r) M Fluid		14.15	Mix		2	ů 0	7	0.51	0.33	0.099	0.22±0.15
VMP Naphtha		14.16	Mix		2	0	7	1.10	0.64	0.29	0.50±0.23
Kerosene		13.94	Mix		2	0	, 7	1.45	0.67	0.29	0.54±0.25
NUI USEIIE		13.94	IVIIX		2	U	/	1.43	0.07	0.29	0.34±0.23

Description	CAS	MWt		Codes [a		Reactivity (gm O3 / gm VOC)					
	0115		Rep	k a Expt	Bias	Unc	MIR MOIR EBIR Base				
Dearomatized Alkanes, mixed, predominately C10- C12		14.09	Mix	2	0	7	0.77	0.46	0.172	0.34±0.19	
Synthetic isoparaffinic alkane nixture, predominately C10- C12		14.20	Mix	2	0	7	0.66	0.41	0.139	0.29±0.17	
ASTM-3C1 "Highly Branched" rep'n		14.20	Mix		0	7	1.00	0.59	0.26	0.45±0.21	
Reduced Aromatics Mineral Spirits		14.05	Mix	2	0	7	1.06	0.56	0.22	0.43±0.22	
Regular mineral spirits		13.97	Mix	2	0	7	1.73	0.78	0.34	0.64±0.30	
Aromatic 100		13.36	Mix	2	0	7	7.55	2.62	1.34	2.43±1.18	
Dxo-Decyl Acetate		16.71	Mix	2	0	7	0.64	0.39	0.151	0.29±0.15	
Dxo-Dodecyl Acetate		16.30	Mix	-	0	7	0.56	0.33	0.114	0.24±0.14	
Oxo-Tridecyl Acetate		16.19	Mix		0	7	0.50	0.33	0.106	$0.24\pm0.14$ $0.22\pm0.13$	
Oxo-Hexyl Acetate		18.02	Mix		0	7	0.83	0.51	0.100	$0.22\pm0.12$ 0.41±0.16	
Dxo-Heptyl Acetate		17.58	Mix		0	7	0.85	0.31	0.27	$0.41\pm0.10$ 0.37±0.16	
Dxo-Octyl Acetate		17.38	Mix		0	7	0.79	0.47	0.23	$0.37\pm0.10$ $0.35\pm0.16$	
Dxo-Nonyl Acetate		17.25	Mix		0	7	0.76	0.40	0.20	$0.33\pm0.16$ $0.30\pm0.16$	
,					0	/	0.07		0.159	0.30±0.10	
Jnspeciated C6 Alkanes n-, br-, and cyc-)		14.25	Mix		0	8	1.25	0.80	0.48	0.68±0.22	
Jnspeciated C7 Alkanes n-, br-, and cyc-)		14.22	Mix		0	8	1.26	0.77	0.41	0.62±0.23	
Unspeciated C8 Alkanes		14.19	Mix		0	8	1.16	0.70	0.34	0.55±0.23	
(n-, br-, and cyc-) Unspeciated C9 Alkanes		14.18	Mix		0	8	0.96	0.57	0.24	0.43±0.21	
(n-, br-, and cyc-) Unspeciated C10 Alkanes		14.16	Mix		0	8	0.79	0.48	0.19	0.35±0.19	
(n-, br-, and cyc-) Unspeciated C11 Alkanes		14.15	Mix		0	8	0.64	0.40	0.13	0.28±0.17	
(n-, br-, and cyc-) Jnspeciated C12 Alkanes		14.14	Mix		0	8	0.59	0.37	0.12	0.26±0.16	
(n-, br-, and cyc-) Unspeciated C13 Alkanes		14.13	Mix		0	8	0.53	0.34	0.10	0.23±0.15	
n-, br-, and cyc-) Jnspeciated C14 Alkanes		14.12	Mix		0	8	0.50	0.32	0.10	0.22±0.15	
n-, br-, and cyc-) Unspeciated C15 Alkanes		14.12	Mix		0	8	0.47	0.30	0.09	0.21±0.14	
n-, br-, and cyc-) Jnspeciated C16 Alkanes		14.11	Mix		0	8	0.43	0.28	0.09	0.19±0.13	
n-, br-, and cyc-) Jnspeciated C8 Aromatics		13.27	Mix		0	8	7.56	2.56	1.20	2.34±1.23	
Unspeciated C9 Aromatics		13.34	Mix		0	8	8.11	2.82	1.47	$2.62 \pm 1.27$	
Juspeciated C10 Aromatics		13.34	Mix		0	8	7.21	2.82	1.47	$2.02\pm1.27$ $2.34\pm1.12$	
-					0						
Juspeciated C11 Aromatics		13.43	Mix			8	7.02	2.46	1.31	2.29±1.08	
Inspeciated C12 Aromatics		13.32	Mix		0	8	5.70	1.98	1.03	1.84±0.88	
Unspeciated C13 Aromatics		13.53	Mix		0	8	5.72	2.01	1.07	1.88±0.88	
<b>Unspeciated C14 Aromatics</b>		13.56	Mix		0	8	5.22	1.84	0.98	$1.72 \pm 0.80$	

Description	CAS	MWt		Codes [	a]		Reactivity (gm O3 / gm VOC)			
			Rep	k a Expt	Bias	Unc	MIR	MOIR	EBIR	Base
Unspeciated C15 Aromatics		13.59	Mix		0	8	4.78	1.69	0.90	1.58±0.73
Unspeciated C16 Aromatics		13.62	Mix		0	8	4.39	1.56	0.83	$1.45 \pm 0.67$

[a] Codes used in this tabulation are as follows:

"Rep" ... Codes for method used to represent the VOC in the mechanism

- Exp An explicit mechanism assignment has been made for this compound or model species. See Table B-2 for the mechanism.
- AdjP An explicit mechanism assignment has been made for this compound and the adjusted product version of the mechanism has been used when calculating its atmospheric reactivity values. The adjusted product mechanism is given in Table B-3.
- LM This compound is represented using the "Lumped Molecule" method. See Table B-9.
- Mix This is represented by a complex mixture of detailed model species. The compositions of these mixtures are given in the speciation database at http://www.cert.ucr.edu/~carter/emitdb.

"k a" ... Codes indicating of measurement data for the reaction rate constants

- 1 The OH radical rate constant has been measured. See Table B-2 or Table B-4 for the rate constant and reference citation. If the compound is consumed primarily by photolysis, this code means that absorption cross section and quantum yield are available. In this case, see Table B-6 for the photolysis set, overall quantum yields (if applicable) and documentation, and Table A-3 or Table B-8 for the absorption cross sections and (if applicable) wavelength-dependent quantum yields.
- blank The OH radical rate constant or (if primarily photoreactive) the photolysis rate parameters had to be estimated. See Table B-2 or Table B-4 for the estimated OH rate constant and documentation on how the estimate was made, and Table B-6 for the method used to estimate the photolysis rate.

"Expt" ... Environmental Chamber Data Availability Codes (if blank, no suitable evaluation data are available).

- 1 Extensive evaluation data for a variety of conditions.
- 2 Sufficient data available. At least 2 and often 3 types of evaluation experiments to test data under different conditions.
- 3 Limited evaluation data; usually representing one set of conditions, or some inconsistencies in evaluation results.
- 3a Evaluation data exist for 2 or more sets of conditions, but uncertainties exist concerning amount of compound available to react in the gas phase. See Carte and Warren (2007).
- 4 Data from only a single experiment is available, results from different experiments gave inconsistent results, or problems exist with the data.
- m This compound was studied in a mixture with the other isomer. Since the reactivities of the two isomers are different, the uncertainty classification has been increased over that of the mixture that was studied.
- x No attempt was made to improve the mechanism performance to fit the available data.

"Bias" ... Probable reactivity prediction bias codes (if blank, this compound has not been rated)

	Chamber data available	No chamber data available
0	No apparent bias	Direction of bias is unknown
+	Some indication of positive bias	Positive bias considered to be more likely than not
-	Some indication of negative bias	Negative bias is considered to be more likely than not

- $\pm 2$  Bias found to be relatively large Bias may be relatively large
- x,x If two codes given, first indicates observed or probable bias for predictions of rates of NO oxidation and  $O_3$  formation, which is important in affecting MIR reactivity, and the second indicates observed or probable bias for low NO_x conditions. E.g. "0,+" if chamber data available indicates that the model simulated rates of NO oxidation and  $O_3$  formation but overpredicted final  $O_3$  yields in NO_x-limited experiments.
- ? There is some inconsistency in the data concerning this bias indication (or lack thereof).

"Unc" ... Uncertainty codes (if blank, this compound has not been rated)

The following codes are used when experimental data are available to evaluate the reactivity predictions of the mechanism and the mechanism was (or would have been) adjusted to fit the data as appropriate to improve the fits.

- 1 The mechanism appears to be reasonably well established or at least its predictions appear to be are reasonably well evaluated. This does not rule out possible changes in reactivity values if the base mechanism, scenario conditions, or reactivity metrics are changed. Also used for compounds known or expected to be inert or to have upper limit reactivities much less than methane.
- 2 The mechanism has been evaluated at least to some extent, rate constant data are available for its major reactions, and is not considered to have large uncertainties. If a likely bias is indicated it is probably not large.
- 3 The mechanism has been evaluated at least to some extent and rate constant data are available for its major reactions, but the mechanism has some uncertainties or apparent inconsistencies with available laboratory data, or there are some uncertainties in the evaluation data. If a likely bias is indicated it is probably not large.
- 4 The mechanism has been evaluated at least to some extent and rate constant data are available for its major reactions, but the mechanism has some uncertainties, apparent inconsistencies with available laboratory data exist that may be significant, or the available evaluation database is limited or has problems. If a likely bias is indicated it is probably not large.
- 5 A highly parameterized mechanism has been adjusted to simulate chamber data. The appropriateness of the parameterization, and its ability to extrapolate to ambient conditions, is uncertain.

The following codes are used for compounds for which no experimental data exist to evaluate reactivity predictions of the mechanism, or where such data, if any, were not taken into account when developing the mechanism.

- 6 The mechanism has not been evaluated but at least the important reaction rate(s) have been measured and the methods used to estimate the mechanism have been found to generally perform reasonably well for compounds where evaluation data are available, or the mechanisms are not expected to be highly complex. If a likely bias is indicated it is based on evaluation results for similar compounds.
- 7 The mechanism has not been evaluated and the reaction rates had to be estimated, but the methods used to estimate the rate constant(s) and mechanism have been found to generally perform reasonably well for compounds where evaluation data are available. If a likely bias is indicated it is based on evaluation results for similar compounds. This code is also used for lumped molecule or mixture representations that are considered to be reasonably appropriate.

8 The estimated mechanism and/or relevant rate constant(s) or photolysis rates have some uncertainties, but mechanisms based on similar assumptions have been found to perform satisfactorily for related compounds, or the mechanisms are not expected to be highly complex. The applicability of these assumptions to this compound, or the extrapolation of mechanisms for smaller compounds to one of this size, has some uncertainty. This code is also used for lumped molecule representations whose appropriateness has some uncertainty.

The uncertainty codes below mean that use of the reactivity values in regulatory applications is problematical.

- 10 The estimated mechanism is sufficiently uncertain that it needs to be evaluated. This code is also used for lumped molecule representations whose appropriateness is considered to be highly uncertain. However, the representation employed is the current best estimate, and the direction of the bias is unknown.
- 11 The estimated mechanism is extremely uncertain that it needs to be evaluated. This code is also used for lumped molecule representations whose appropriateness is questionable, but no better alternative exists, and the bias of using the representation is unknown. However, the representation employed is the current best estimate, and the direction of the bias is unknown.
- 20 The representation or estimated mechanism used is considered to be biased, and the direction of the likely bias is indicted by the bias code. Best estimate mechanisms have not been developed.

Additional codes used where applicable

- s Portions of the mechanism are unknown or highly uncertain and simplified or parameterized representation has been adjusted at lest in part to fit available data for this or relate compounds. This is used primarily for alkylbenzenes.
- d Portions of this mechanism appears to be inconsistent with available laboratory data. This is used primarily for the 1-alkenes, where radical yields in O₃ reactions have to be reduced to simulate chamber data.
- u The mechanism is unknown and a parameterized mechanism adjusted to fit the data for this or related compounds employed.
- m This uncertainty code is only applicable for mixtures whose composition has been analyzed using state-of-the-science methods. Rating of effects of compositional uncertainties is beyond the scope of the project (but see discussion in Carter and Malkina (2005) for hydrocarbon mixtures).
- a The reactivity predictions may be more sensitive than usual to changes in the base mechanism or scenario conditions.
- [b] Preliminary estimated mechanisms for these amine compounds were found not to be consistent with new environmental chamber data. Estimated mechanisms are being developed, and reactivity estimates and bias and uncertainty codes will be provided in an updated tabulation once this analysis is complete (Carter and Warren, 2007).

 Table B-2.
 Listing of mechanisms for all VOCs for which mechanism assignments have been derived. (Available in electronic form only)

#### Because of the size of this table, it is only available in as supplementary material in electronic form. See Appendix D.

(The room temperature rate constant and photolysis parameter assignments and their reference citations that are incorporated in this table are also given in Table B-4 through Table B-6)

 Table B-3.
 Listing of adjusted product mechanisms for all VOCs for which such mechanisms have been derived. (Available in electronic form only)

#### Because of the size of this table, it is only available in as supplementary material in electronic form. See Appendix D.

Table B-4. Listing of compounds for which mechanisms have been derived. 1. OH radical rate constants at 300°K, mechanism types, and structures used for compounds with generated mechanisms.

	1.0115	-		
Compound	kOH [a k(300)	l] Ref	Mec	^c Structure [c]
	K(300)	Kel	נטן	
Ethane	2.54e-13	1	2	CH ₃ CH ₃
Propane	1.11e-12	1	2	CH ₃ CH ₂ CH ₃
n-Butane	2.38e-12	1	2	CH ₃ CH ₂ CH ₂ CH ₃
n-Pentane	3.84e-12	1	2	CH ₃ CH ₂ CH ₂ CH ₂ CH ₃
n-Hexane	5.25e-12	1	2	CH ₃ CH ₂ CH ₂ CH ₂ CH ₂ CH ₃
n-Heptane	6.81e-12	1	2	CH ₃ CH ₂ CH ₂ CH ₂ CH ₂ CH ₂ CH ₃
n-Octane	8.16e-12	1	2	CH ₃ CH ₂ CH ₂ CH ₂ CH ₂ CH ₂ CH ₂ CH ₃
n-Nonane	9.75e-12	1	2	CH ₃ CH ₂ CH ₃
n-Decane	1.10e-11	1	2	CH ₃ CH ₂
n-Undecane	1.23e-11	1	2	CH ₃ CH ₂
n-Dodecane	1.32e-11	1	2	CH ₃ CH ₂
n-Tridecane	1.51e-11	1	2	CH ₃ CH ₂
n-Tetradecane	1.79e-11	1	2	CH ₃ CH ₂
n-Pentadecane	2.07e-11	1	2	$CH_3CH_2CH_2CH_2CH_2CH_2CH_2CH_2CH_2CH_2CH_2$
n-C16	2.32e-11	1	2	³ CH ₃ CH ₂
Isobutane	2.14e-12	1	2	CH ₃ CH(CH ₃ )CH ₃
Neopentane	8.38e-13	1	2	$CH_3C(CH_3)(CH_3)CH_3$
Iso-Pentane	3.60e-12	1	2	CH ₃ CH ₂ CH(CH ₃ )CH ₃ CH ₃ CH ₂ CH(CH ₃ )CH ₃
2,2-Dimethyl Butane	2.27e-12	1	2	$CH_3CH_2C(CH_3)(CH_3)CH_3$ $CH_3CH_2C(CH_3)(CH_3)CH_3$
2,3-Dimethyl Butane	5.79e-12	1	2	CH ₃ CH(CH ₃ )CH(CH ₃ )CH ₃
2-Methyl Pentane	5.20e-12	1	2	$CH_3CH_2CH_2CH(CH_3)CH_3$
3-Methylpentane	5.20e-12	1	2	CH ₃ CH ₂ CH(CH ₃ )CH ₂ CH ₃
2,2,3-Trimethyl Butane	3.82e-12	1	2	$CH_3CH(CH_3)C(CH_3)(CH_3)CH_3$
2,2-Dimethyl Pentane	3.40e-12	2	2	CH ₃ CH ₂ CH ₂ C(CH ₃ )(CH ₃ )CH ₃
2,3-Dimethyl Pentane	7.15e-12	e1	2	CH ₃ CH ₂ CH(CH ₃ )CH(CH ₃ )CH ₃
2,4-Dimethyl Pentane	4.77e-12	1	2	CH ₃ CH(CH ₃ )CH ₂ CH(CH ₃ )CH ₃
2-Methyl Hexane	6.89e-12	e1	2	CH ₃ CH ₂ CH ₂ CH ₂ CH(CH ₃ )CH ₃
3,3-Dimethyl Pentane	3.00e-12	e1	2	$CH_3CH_2C(CH_3)(CH_3)CH_2CH_3$
3-Methyl Hexane	7.17e-12	e1	2	CH ₃ CH ₂ CH ₂ CH(CH ₃ )CH ₂ CH ₃
3-ethylpentane	7.58e-12	e1	2	CH ₃ CH ₂ CH(CH ₂ CH ₃ )CH ₂ CH ₃
2,2,3,3-Tetramethyl Butane	9.89e-13	1	2	$CH_3C(CH_3)(CH_3)C(CH_3)(CH_3)CH_3$
2,2,4-Trimethyl Pentane	3.38e-12	1	2	$CH_3CH(CH_3)CH_2C(CH_3)(CH_3)CH_3$
2,2-Dimethyl Hexane	4.80e-12	2	2	CH ₃ CH ₂ CH ₂ CH ₂ C(CH ₃ )(CH ₃ )CH ₃
2,3,4-Trimethyl Pentane	6.60e-12	1	2	CH ₃ CH(CH ₃ )CH(CH ₃ )CH(CH ₃ )CH ₃
2,3-Dimethyl Hexane	8.57e-12	e1	2	CH ₃ CH ₂ CH ₂ CH(CH ₃ )CH(CH ₃ )CH ₃
2,4-Dimethyl Hexane	8.57e-12	e1	2	CH ₃ CH ₂ CH(CH ₃ )CH ₂ CH(CH ₃ )CH ₃
2,5-Dimethyl Hexane	8.29e-12	e1	2	CH ₃ CH(CH ₃ )CH ₂ CH ₂ CH(CH ₃ )CH ₃
2-Methyl Heptane	8.31e-12	e1	2	CH ₃ CH ₂ CH ₂ CH ₂ CH ₂ CH(CH ₃ )CH ₃
3-Methyl Heptane	8.59e-12	e1	2	CH ₃ CH ₂ CH ₂ CH ₂ CH(CH ₃ )CH ₂ CH ₃
4-Methyl Heptane	8.59e-12	e1	2	CH ₃ CH ₂ CH ₂ CH(CH ₃ )CH ₂ CH ₂ CH ₃
2,3,3-trimethylpentane	4.40e-12	e1	2	$CH_3CH_2C(CH_3)(CH_3)CH(CH_3)CH_3$
3,3-dimethyl hexane	4.42e-12	e1	2	$CH_3CH_2CH_2C(CH_3)(CH_3)CH_2CH_3$
2,2,3-trimethyl-pentane	4.94e-12	e1	2	$CH_3CH_2CH(CH_3)C(CH_3)(CH_3)CH_3$
3,4-dimethylhexane	8.85e-12	e1	2	CH ₃ CH ₂ CH(CH ₃ )CH(CH ₃ )CH ₂ CH ₃
3-Ethyl 2-Methyl Pentane	8.98e-12	el	2	$CH_3CH_2CH(CH_2CH_3)CH(CH_3)CH_3$

Compound	kOH [a		Mec	² Structure [c]
	k(300)	Ref	[b]	
2,2,5-Trimethyl Hexane	6.08e-12	e1	2	CH ₃ CH(CH ₃ )CH ₂ CH ₂ C(CH ₃ )(CH ₃ )CH ₃
2,3,5-Trimethyl Hexane	7.90e-12	2	2	$CH_3CH(CH_3)CH_2CH(CH_3)CH(CH_3)CH_3$ $CH_3CH(CH_3)CH_2CH(CH_3)CH(CH_3)CH_3$
2,4-Dimethyl Heptane	9.99e-12	e1	2	$CH_3CH_2CH_2CH(CH_3)CH_2CH(CH_3)CH_3$ $CH_3CH_2CH_2CH(CH_3)CH_2CH(CH_3)CH_3$
2-Methyl Octane	9.99e-12 1.01e-11	2	2	$CH_3CH_2CH_2CH_2CH_2CH_2CH_2CH_2CH_3CH_3$ $CH_3CH_2CH_2CH_2CH_2CH_2CH_2CH_3CH_3$
3,3-Diethyl Pentane	4.80e-12	1	2	$CH_3CH_2CH_2CH_2CH_2CH_3CH_3)$ $CH_3CH_2C(CH_2CH_3)(CH_2CH_3)CH_2CH_3$
3,5-Dimethyl Heptane	4.80e-12 1.03e-11	el	2	$CH_3CH_2CH(CH_3)CH_2CH(CH_3)CH_2CH_3$ $CH_3CH_2CH(CH_3)CH_2CH(CH_3)CH_2CH_3$
4-Ethyl Heptane	1.03e-11 1.04e-11	e1	2	$CH_3CH_2CH_2CH_2CH_3CH_2CH_3CH_2CH_3$ $CH_3CH_2CH_2CH_2CH_3CH_2CH_2CH_3$
4-Methyl Octane	9.70e-12	2	2	$CH_3CH_2CH_2CH_2CH_2CH_3)CH_2CH_2CH_2CH_3$ $CH_3CH_2CH_2CH_2CH(CH_3)CH_2CH_2CH_3$
2,4,4-trimethylhexane	5.82e-12	e1	2	$CH_3CH_2CH_2CH_2CH_2CH_2CH_2CH_2CH_3$ $CH_3CH_2C(CH_3)(CH_3)CH_2CH(CH_3)CH_3$
3,3-dimethylheptane	5.84e-12	e1	2	$CH_3CH_2C(CH_3)(CH_3)CH_2CH_3(CH_3)CH_2CH_3$ $CH_3CH_2CH_2CH_2C(CH_3)(CH_3)CH_2CH_3$
4,4-dimethyl heptane	5.84e-12	el	2	$CH_3CH_2CH_2C(CH_3)(CH_3)CH_2CH_2CH_3$ $CH_3CH_2CH_2C(CH_3)(CH_3)CH_2CH_2CH_3$
2,2-dimethyl heptane	6.10e-12	el	2	$CH_3CH_2CH_2CH_2CH_2CH_2CH_3)(CH_3)(CH_3)CH_3$
2,2,4-trimethylhexane	6.36e-12	e1	2	$CH_3CH_2CH_2CH_2C(CH_3)(CH_3)CH_3$ $CH_3CH_2CH(CH_3)CH_2C(CH_3)(CH_3)CH_3$
2,6-dimethylheptane	9.71e-12	e1	2	$CH_3CH_2CH_2CH_2CH_2CH_3(CH_3)CH_3$ $CH_3CH(CH_3)CH_2CH_2CH_2CH(CH_3)CH_3$
2,3-dimethylheptane	9.99e-12	e1	2	$CH_3CH_2CH_2CH_2CH(CH_3)CH(3)$
2,5-dimethylheptane	9.99e-12 9.99e-12	e1	2	$CH_3CH_2CH_2CH_2CH_2CH_2CH_2CH_3CH_3$ $CH_3CH_2CH_2CH_2CH_2CH_2CH_3CH_3$
3-methyloctane	1.00e-11	e1	2	$CH_3CH_2CH_2CH_2CH_2CH(CH_3)CH_2CH_3$
3,4-dimethylheptane	1.00e-11 1.03e-11	e1	2	$CH_3CH_2CH_2CH_2CH_2CH(CH_3)CH_2CH_3$ $CH_3CH_2CH_2CH(CH_3)CH(CH_3)CH_2CH_3$
3-ethylheptane	1.04e-11	e1	$\frac{2}{2}$	$CH_3CH_2CH_2CH_2CH(CH_3)CH_2CH_3$ $CH_3CH_2CH_2CH_2CH(CH_2CH_3)CH_2CH_3$
2,4,6-Trimethyl Heptane	1.04c-11 1.14e-11	e1	2	$CH_3CH_2CH_2CH_2CH_3(CH_2CH_3)CH_2CH_3$ $CH_3CH_3(CH_3)CH_2CH_3(CH_3)CH_3$
2,4-Dimethyl Octane	1.14c-11 1.14e-11	e1	2	$CH_3CH_2CH_2CH_2CH(CH_3)CH_2CH(CH_3)CH_3$ $CH_3CH_2CH_2CH_2CH(CH_3)CH_2CH(CH_3)CH_3$
2,6-Dimethyl Octane	1.29e-11	3	$\frac{2}{2}$	$CH_3CH_2CH_2CH_2CH_2CH_2CH_3CH_3$ $CH_3CH_2CH(CH_3)CH_2CH_2CH_2CH_3CH_3$
2-Methyl Nonane	1.29e-11 1.28e-11	3	2	CH ₃ CH ₂ CH(CH ₃ )CH ₃ CH ₃ CH ₂ CH ₂ CH ₂ CH ₂ CH ₂ CH ₂ CH(CH ₃ )CH ₃
3,4-Diethyl Hexane	6.92e-11	1	2	$CH_3CH_2CH_2CH_2CH_2CH_2CH_3CH_3$ $CH_3CH_2CH(CH_2CH_3)CH(CH_2CH_3)CH_2CH_3$
3-Methyl Nonane	1.14e-11	e1	$\frac{2}{2}$	$CH_3CH_2CH_2CH_2CH_2CH_2CH(CH_3)CH_2CH_3$ $CH_3CH_2CH_2CH_2CH_2CH_2CH(CH_3)CH_2CH_3$
4-Methyl Nonane	1.14e-11	e1	2	CH ₃ CH ₂ CH ₂ CH ₂ CH ₂ CH(CH ₃ )CH ₂ CH ₂ CH ₃ CH ₃ CH ₂ CH ₂ CH ₂ CH(CH ₃ )CH ₂ CH ₂ CH ₃
4-Propyl Heptane	1.14c-11 1.18e-11	e1	2	$CH_3CH_2CH_2CH_2CH_2CH_3)CH_2CH_2CH_3$ $CH_3CH_2CH_2CH(CH_2CH_3)CH_2CH_2CH_3$
2,4,4-trimethylheptane	7.24e-12	e1	$\frac{2}{2}$	$CH_3CH_2CH_2CH(CH_2CH_2CH_3)CH_2CH_2CH_3$ $CH_3CH_2CH_2C(CH_3)(CH_3)CH_2CH(CH_3)CH_3$
2,5,5-trimethylheptane	7.24e-12 7.24e-12	e1	2	$CH_3CH_2C(CH_3)(CH_3)CH_2CH_2CH(CH_3)CH_3$ $CH_3CH_2C(CH_3)(CH_3)CH_2CH_2CH(CH_3)CH_3$
3,3-dimethyloctane	7.24e-12 7.26e-12	e1	2	$CH_3CH_2CH_2CH_2CH_2CH_2CH_3)CH_3CH_3CH_3$
4,4-dimethyloctane	7.26e-12 7.26e-12	el	$\frac{2}{2}$	$CH_3CH_2CH_2CH_2C(CH_3)(CH_3)CH_2CH_2CH_3$ $CH_3CH_2CH_2CH_2C(CH_3)(CH_3)CH_2CH_2CH_3$
2,2-dimethyloctane	7.52e-12	e1	2	$CH_3CH_2CH_2CH_2CH_2C(CH_3)(CH_3)CH_2CH_2CH_3$ $CH_3CH_2CH_2CH_2CH_2C(CH_3)(CH_3)CH_3$
2,2,4-trimethylheptane	7.52e-12 7.78e-12	e1	2	$CH_3CH_2CH_2CH_2CH_2C(CH_3)(CH_3)CH_3$ $CH_3CH_2CH_2CH(CH_3)CH_2C(CH_3)(CH_3)CH_3$
2,2,5-trimethylheptane	7.78e-12	e1	$\frac{2}{2}$	$CH_3CH_2CH(CH_3)CH_2C(CH_3)(CH_3)CH_3$ $CH_3CH_2CH(CH_3)CH_2CH_2C(CH_3)(CH_3)CH_3$
2,3,6-trimethylheptane	1.14e-11	e1	2	$CH_3CH_2CH_2CH_2CH_2CH(CH_3)CH_3CH_3$ $CH_3CH(CH_3)CH_2CH_2CH(CH_3)CH(CH_3)CH_3$
2,3-dimethyloctane	1.14e-11	e1	2	$CH_3CH_2CH_2CH_2CH_2CH(CH_3)CH(CH_3)CH_3$
2,5-dimethyloctane	1.14e-11	e1	2	$CH_3CH_2CH_2CH_2CH_2CH_2CH_2CH_2CH_3CH_3CH_3CH_3$
2-methyl-3-ethylheptane	1.14c-11 1.18e-11	e1	2	$CH_3CH_2CH_2CH_2CH(CH_3)CH(CH_3)CH_3$ $CH_3CH_2CH_2CH_2CH(CH_2CH_3)CH(CH_3)CH_3$
4-ethyloctane	1.18e-11	e1	2	CH ₃ CH ₂ CH ₂ CH ₂ CH(CH ₂ CH ₃ )CH(CH ₃ )CH ₃ CH ₃ CH ₃ CH ₂ CH ₂ CH ₂ CH(CH ₂ CH ₃ )CH ₂ CH ₂ CH ₃
2,3,4,6-Tetramethyl Heptane	1.31e-11	el	2	$CH_3CH_2CH_2CH_2CH_3CH_2CH_3CH_2CH_3CH_2CH_3CH_3CH_3CH_3CH_3CH_3CH_3CH_3CH_3CH_3$
2,6-Dimethyl Nonane	1.28e-11	e1	2	$CH_3CH_2CH_2CH(CH_3)CH_2CH_2CH_2CH_2CH(CH_3)CH_3$
3,5-Diethyl Heptane	1.20e-11 1.39e-11	e1	2	$CH_3CH_2CH(CH_3)CH_2CH_2CH_2CH_2CH_3)CH_3$ $CH_3CH_2CH(CH_2CH_3)CH_2CH(CH_2CH_3)CH_2CH_3$
3-Methyl Decane	1.29e-11	el	$\frac{2}{2}$	$CH_3CH_2CH_2CH_2CH_2CH_2CH_2CH(CH_3)CH_2CH_3$
4-Methyl Decane	1.29e-11	el	2	CH ₃ CH ₂ CH ₂ CH ₂ CH ₂ CH ₂ CH ₂ CH(CH ₃ )CH ₂ CH ₂ CH ₃ CH ₃ CH ₂ CH ₂ CH ₂ CH ₂ CH ₂ CH(CH ₃ )CH ₂ CH ₂ CH ₃
2,3,5,7-Tetramethyl Octane	1.25e-11 1.45e-11	e1	2	$CH_3CH_2CH_2CH_2CH_2CH_3CH_3CH_2CH_3CH_3CH_3CH_3CH_3CH_3CH_3CH_3CH_3CH_3$
2,6-Diethyl Octane	1.53e-11	e1	$\frac{2}{2}$	$CH_3CH_2CH(CH_3)CH_2CH_2CH_2CH(CH_3)CH_3CH_3$ $CH_3CH_2CH(CH_2CH_3)CH_2CH_2CH_3)CH_2CH_3$
3,6-Dimethyl Decane	1.45e-11	e1	2	$CH_3CH_2CH_2CH_2CH_3CH_2CH_2CH_2CH_3CH_2CH_3$ $CH_3CH_2CH_2CH_2CH(CH_3)CH_2CH_2CH_3CH_2CH_3$
3-Methyl Undecane	1.43e-11	e1	2	$CH_3CH_2CH_2CH_2CH_2CH_2CH_2CH_2CH_2CH_3CH_2CH_3$ $CH_3CH_2CH_2CH_2CH_2CH_2CH_2CH_2CH_3CH_2CH_3$
5-Methyl Undecane	1.43e-11	e1	2	$CH_3CH_2CH_2CH_2CH_2CH_2CH_2CH_2CH_2CH_2CH_2$
2,3,6-Trimethyl 4-Isopropyl	1.63e-11	e1	2	$CH_3CH_2CH_2CH_2CH_2CH_3CH_3CH_2CH_2CH_2CH_2CH_2CH_2CH_2CH_2CH_3CH_2CH_3CH_3CH_3CH_3CH_3CH_3CH_3CH_3CH_3CH_3$
Heptane	1.000-11	<b>U</b> 1	4	
2,4,6,8-Tetramethyl Nonane	1.59e-11	e1	2	CH ₃ CH(CH ₃ )CH ₂ CH(CH ₃ )CH ₂ CH(CH ₃ )CH ₂ CH(CH ₃ )CH ₃
_, ., .,	1.000 11	~1	-	

Compound	kOH [a k(300)	] Ref	Mec [b]	² Structure [c]
	. ,			
3,6-Dimethyl Undecane	1.60e-11	el	2	CH ₃ CH ₂ CH ₂ CH ₂ CH ₂ CH(CH ₃ )CH ₂ CH ₂ CH(CH ₃ )CH ₂ CH ₃
3,7-Diethyl Nonane	1.68e-11	e1	2	CH ₃ CH ₂ CH(CH ₂ CH ₃ )CH ₂ CH ₂ CH ₂ CH(CH ₂ CH ₃ )CH ₂ CH ₃
3-Methyl Dodecane	1.57e-11	e1	2	CH ₃ CH ₂
5-Methyl Dodecane	1.57e-11	e1	2	CH ₃ CH ₂
2,4,5,6,8-Pentamethyl Nonane	1.76e-11	e1	2	CH ₃ CH(CH ₃ )CH ₂ CH(CH ₃ )CH(CH ₃ )CH(CH ₃ )CH ₂ CH(CH ₃ )CH
2-Methyl 3,5-Diisopropyl Heptane	1.81e-11	el	2	³ CH ₃ CH ₂ CH(CH ₂ CH(CH(CH ₃ )CH ₃ )CH(CH ₃ )CH(CH ₃ )CH(CH ₃ )CH
3,7-Dimethyl Dodecane	1.74e-11	e1	2	CH ₃ CH ₂ CH ₂ CH ₂ CH ₂ CH(CH ₃ )CH ₂ CH ₂ CH ₂ CH(CH ₃ )CH ₂ CH ₃
3,8-Diethyl Decane	1.82e-11	e1	2	CH ₃ CH ₂ CH(CH ₂ CH ₃ )CH ₂ CH ₂ CH ₂ CH ₂ CH(CH ₂ CH ₃ )CH ₂ CH ₃
3-Methyl Tridecane	1.71e-11	e1	2	CH ₃ CH ₂
6-Methyl Tridecane	1.71e-11	e1	2	CH ₃ CH ₂ CH(CH ₃ )CH ₂ CH ₂ CH ₂ CH ₂ CH ₂ CH ₃
2,6,8-Trimethyl 4-Isopropyl	1.91e-11	e1	2	CH ₃ CH(CH ₃ )CH ₂ CH(CH ₃ )CH ₂ CH(CH ₃ )CH ₂ CH ₂ CH ₂ CH ₂ CH ₃ CH(CH ₃ )CH(CH ₃
Nonane		•1	-	)CH ₃
3,7-Dimethyl Tridecane	1.88e-11	el	2	CH ₃ CH ₂ CH ₂ CH ₂ CH ₂ CH ₂ CH ₂ CH(CH ₃ )CH ₂ CH ₂ CH ₂ CH(CH ₃ )CH ₂ C H ₃
3,9-Diethyl Undecane	1.96e-11	el	2	CH ₃ CH ₂ CH(CH ₂ CH ₃ )CH ₂ CH ₂ CH ₂ CH ₂ CH ₂ CH ₂ CH(CH ₂ CH ₃ )CH ₂ C H ₃
3-Methyl Tetradecane	1.85e-11	el	2	H ₃ CH ₃ CH ₂
6-Methyl Tetradecane	1.85e-11	e1	2	CH ₃ CH ₂
2,7-Dimethyl 3,5-Diisopropyl Heptane	2.09e-11	e1	2	CH ₃ CH(CH ₃ )CH ₂ CH(CH ₂ CH(CH(CH ₃ )CH ₃ )CH(CH ₃ )CH ₃ )CH (CH ₃ )CH ₃
3-Methyl Pentadecane	2.00e-11	e1	2	CH ₃ CH ₂
4,8-Dimethyl Tetradecane	2.02e-11	e1	2	CH ₃ CH ₂ CH ₂ CH ₂ CH ₂ CH ₂ CH ₂ CH(CH ₃ )CH ₂ CH ₂ CH ₂ CH(CH ₃ )CH ₂ C H ₂ CH ₃
7-Methyl Pentadecane	2.00e-11	el	2	CH ₃ CH ₂
Cyclopropane	8.34e-14	1	2	CH ₂ *CH ₂ CH ₂ *
Cyclobutane	2.05e-12	1	2	CH ₂ *CH ₂ CH ₂ CH ₂ *
Cyclopentane	5.02e-12	1	2	$CH_2*CH_2CH_2CH_2CH_2*$
Cyclohexane	7.02e-12	1	2	$CH_2*CH_2CH_2CH_2CH_2CH_2*$
Isopropyl Cyclopropane	2.61e-12	1	2	CH ₃ CH(CH ₃ )CH*CH ₂ CH ₂ *
Methylcyclopentane	5.68e-12	e1	2	CH ₃ CH*CH ₂ CH ₂ CH ₂ CH ₂ *
1,1-dimethylcyclopentane	3.98e-12	e1	2	$CH_3C^*(CH_3)CH_2CH_2CH_2CH_2CH_2^*$
1,2-dimethylcyclopentane	6.82e-12	el	2	CH ₃ CH*CH ₂ CH ₂ CH ₂ CH*CH ₃
1,3-Dimethyl Cyclopentane	6.82e-12	e1	2	CH ₃ CH*CH ₂ CH ₂ CH(CH ₃ )CH ₂ *
Cycloheptane	1.24e-11	1	2	$CH_2*CH_2CH_2CH_2CH_2CH_2CH_2^*$
Ethyl Cyclopentane	7.27e-12	e1	2	$CH_2CH_2CH_2CH_2CH_2CH_2$
Methylcyclohexane	9.64e-12	1	2	CH ₃ CH [*] CH ₂ CH ₂ CH ₂ CH ₂ CH ₂ CH ₂ *
1,1,2-trimethylcyclopentane	5.11e-12	el	2	CH ₃ CH [*] CH ₂ CH ₂ CH ₂ CH ₂ C [*] (CH ₃ )CH ₃
1,1,3-trimethylcyclopentane	5.11e-12	e1	2	$CH_3CH^*CH_2CH_2C(CH_3)(CH_3)CH_2^*$
1,1-Dimethyl Cyclohexane	7.44e-12	el	2	$CH_3C^*(CH_3)CH_2CH_2CH_2CH_2CH_2^*$
1,2,3-trimethylcyclopentane	7.95e-12	el	2	$CH_3CH^2CH_2CH_2CH_2CH_2CH_2CH_2$ $CH_3CH^*CH_2CH_2CH(CH_3)CH^*CH_3$
1,2,4-trimethylcyclopentane	7.95e-12 7.95e-12	el	2	$CH_3CH^*CH_2CH(CH_3)CH(CH_3)CH_2*$
1-methyl-3-ethylcyclopentane	7.93e-12 8.40e-12	el	2	$CH_3CH^2CH_2CH_2CH_2CH(CH_3)CH_2^*$
1,2-dimethylcyclohexane	8.40e-12 1.19e-11	el	2	$CH_3CH^2CH_2CH_2CH_2CH_2CH_2CH_2CH_2CH_2CH_2CH_$
1,4-dimethylcyclohexane	1.19e-11 1.19e-11	el	2	$CH_3CH^*CH_2CH_2CH_2CH^*CH_3$ $CH_3CH^*CH_2CH_2CH(CH_3)CH_2CH_2^*$
1,3-Dimethyl Cyclohexane	1.19e-11 1.19e-11	el	2	$CH_3CH^*CH_2CH_2CH_2CH(CH_3)CH_2CH_2^*$
Cyclooctane	1.19e-11 1.33e-11	1	2	$CH_3CH^*CH_2CH_2CH_2CH_2CH_2CH_2^*$ $CH_2*CH_2CH_2CH_2CH_2CH_2CH_2*$
Cyclobetane	1.550-11	1	2	

Compound	kOH [a k(300)	a] Ref	Mec [b]	Structure [c]
Ethylcyclohexane	1.20e-11	e1	2	CH ₃ CH ₂ CH*CH ₂ CH ₂ CH ₂ CH ₂ CH ₂ *
Propyl Cyclopentane	8.69e-12		2	CH ₃ CH ₂ CH ₂ CH ² CH ₂ CH ₂ CH ₂ CH ₂ CH ₂ *
Cis-hydrindane;	1.71e-11	e1	2	CH ₂ *1CH ₂ CH ₂ CH*2CH ₂ CH ₂ CH ₂ CH*2CH ₂ *1
Bicyclo[4.3.0]nonane		• -	_	
1,2,3-trimethylcyclohexane	1.36e-11	e1	2	CH ₃ CH*CH ₂ CH ₂ CH ₂ CH(CH ₃ )CH*CH ₃
1,3,5-trimethylcyclohexane	1.36e-11	e1	2	CH ₃ CH*CH ₂ CH(CH ₃ )CH ₂ CH(CH ₃ )CH ₂ *
1,1,3-Trimethyl Cyclohexane	8.70e-12	2	2	$CH_3CH^*CH_2CH_2CH_2C(CH_3)(CH_3)CH_2^*$
1-Ethyl-4-Methyl Cyclohexane		e1	2	CH ₃ CH ₂ CH [*] CH ₂ CH ₂ CH(CH ₃ )CH ₂ CH ₂ *
Propyl Cyclohexane	1.34e-11	e1	2	CH ₃ CH ₂
1,3-Diethyl-Cyclohexane	1.55e-11	e1	2	CH ₃ CH ₂ CH [*] CH ₂ CH ₂ CH ₂ CH ₂ CH ₂ CH ₂ CH ₃ CH ₂ *
1,4-Diethyl-Cyclohexane	1.55e-11	e1	2	CH ₃ CH ₂ CH*CH ₂ CH ₂ CH(CH ₂ CH ₃ )CH ₂ CH ₂ *
1-Methyl-3-Isopropyl	1.51e-11	e1	2	CH ₃ CH [*] CH ₂ CH ₂ CH ₂ CH ₂ CH(CH ₂ [*] )CH(CH ₃ )CH ₃
Cyclohexane	1.01011	• •	-	
Butyl Cyclohexane	1.47e-11	1	2	CH ₃ CH ₂ CH ₂ CH ₂ CH*CH ₂ CH ₂ CH ₂ CH ₂ CH ₂ *
1,3-Diethyl-5-Methyl	1.72e-11	e1	2	CH ₃ CH ₂ CH*CH ₂ CH(CH ₃ )CH ₂ CH(CH ₂ CH ₃ )CH ₂ *
Cyclohexane	1.720 11	•1	-	
1-Ethyl-2-Propyl Cyclohexane	1 70e-11	e1	2	CH ₃ CH ₂
Pentyl Cyclohexane	1.63e-11	e1	2	CH ₃ CH ₂ CH ₂ CH ₂ CH ₂ CH ² CH ₂ *
1,3,5-Triethyl Cyclohexane	1.90e-11	e1	2	CH ₃ CH ₂ CH ² CH ₂ CH(CH ₂ CH ₃ )CH ₂ CH(CH ₂ CH ₃ )CH ₂ *
1-Methyl-4-Pentyl	1.80e-11	el	2	CH ₃ CH ₂ CH ₂ CH ₂ CH ₂ CH ² CH ₂ CH ₂ CH(CH ₃ )CH ₂ CH ₂ CH ₂ *
Cyclohexane	1.000 11	•1	-	
Hexyl Cyclohexane	1.78e-11	3	2	CH ₃ CH ₂ CH ₂ CH ₂ CH ₂ CH ₂ CH*CH ₂ CH ₂ CH ₂ CH ₂ CH ₂ *
1,3-Diethyl-5-Propyl	2.05e-11	e1	2	CH ₃ CH ₂ CH ₂ CH [*] CH ₂ CH(CH ₂ CH ₃ )CH ₂ CH(CH ₂ CH ₃ )CH ₂ *
Cyclohexane	2.000	• •	-	
1-Methyl-2-Hexyl-	1.94e-11	e1	2	CH ₃ CH ₂ CH ₂ CH ₂ CH ₂ CH ₂ CH*CH ₂ CH ₂ CH ₂ CH*CH ₃
Cyclohexane		• •	-	
Heptyl Cyclohexane	1.91e-11	e1	2	CH ₃ CH ₂ CH ₂ CH ₂ CH ₂ CH ₂ CH ₂ CH*CH ₂ CH ₂ CH ₂ CH ₂ CH ₂ *
1,3-Dipropyl-5-Ethyl	2.19e-11	e1	2	CH ₃ CH ₂ CH ₂ CH ² CH ₂ CH(CH ₂ CH ₃ )CH ₂ CH(CH ₂ CH ₂ CH ₂ CH ₂ )CH ₂ *
Cyclohexane		• -		
trans 1-Methyl-4-Heptyl	2.08e-11	e1	2	CH ₃ CH ₂ CH ₂ CH ₂ CH ₂ CH ₂ CH ₂ CH [*] CH ₂ CH ₂ CH(CH ₃ )CH ₂ CH ₂ *
Cyclohexane				
Octyl Cyclohexane	2.05e-11	e1	2	CH ₃ CH ₂
1,3,5-Tripropyl Cyclohexane	2.33e-11	e1	2	CH ₃ CH ₂ CH ₂ CH [*] CH ₂ CH(CH ₂ CH ₂ CH ₃ )CH ₂ CH(CH ₂ CH ₂ CH ₃ )C
F F J		-		$H_2*$
1-Methyl-2-Octyl	2.22e-11	e1	2	CH ₃ CH ₂ CH ² CH ₂ CH ₂ CH ₂ CH ₂ CH ² CH ₂ CH ² CH ₂ CH ²
Cyclohexane				H ₃
Nonyl Cyclohexane	2.20e-11	e1	2	CH ₃ CH ₂
				2*
1,3-Propyl-5-Butyl	2.47e-11	e1	2	CH ₃ CH ₂ CH ₂ CH ₂ CH [*] CH ₂ CH(CH ₂ CH ₂ CH ₃ )CH ₂ CH(CH ₂ CH ₂ C
Cyclohexane				H ₃ )CH ₂ *
1-Methyl-4-Nonyl	2.36e-11	e1	2	CH ₃ CH ₂
Cyclohexane				H ₂ CH ₂ *
Decyl Cyclohexane	2.34e-11	e1	2	CH ₃ CH ₂
				2CH ₂ *
Propene	2.60e-11	1	2	CH ₂ =CHCH ₃
1-Butene	3.11e-11	1	2	CH ₂ =CHCH ₂ CH ₃
1-Pentene	3.14e-11	1	2	$CH_2$ =CHCH ₂ CH ₂ CH ₃
3-Methyl-1-Butene	3.14e-11	1	2	$CH_2$ =CHCH(CH ₃ )CH ₃
1-Hexene	3.70e-11	1	2	$CH_2 = CHCH_2CH_2CH_2CH_3$
3,3-Dimethyl-1-Butene	2.80e-11	1	2	$CH_2 = CHC(CH_3)(CH_3)CH_3$
3-Methyl-1-Pentene	3.55e-11	el	2	$CH_2$ =CHCH(CH_3)CH_2CH_3
4-Methyl-1-Pentene	3.55e-11	el	2	$CH_2$ =CHCH ₂ CH(CH ₃ )CH ₃
		21	-	- 22(

Compound	kOH [a k(300)	ı] Ref	Mec	Structure [c]
	()		[-]	
1-Heptene	4.00e-11	1	2	$CH_2 = CHCH_2CH_2CH_2CH_2CH_3$
3,4-dimethyl-1-pentene	3.69e-11	e1	2	$CH_2 = CHCH(CH_3)CH(CH_3)CH_3$
3-methyl-1-hexene	3.69e-11	e1	2	$CH_2 = CHCH(CH_3)CH_2CH_2CH_3$
1-Octene	3.83e-11	el	2	CH ₂ =CHCH ₂ CH ₂ CH ₂ CH ₂ CH ₂ CH ₃
2,4,4-trimethyl-1-pentene	5.97e-11	el	2	$CH_2 = C(CH_3)CH_2C(CH_3)(CH_3)CH_3$
1-Nonene	3.98e-11	e1	2	CH ₂ =CHCH ₂ CH ₂ CH ₂ CH ₂ CH ₂ CH ₂ CH ₃
1-Decene	4.12e-11	e1	2	CH ₂ =CHCH ₂ CH
1-Undecene	4.26e-11	e1	2	CH ₂ =CHCH ₂ CH
1-Dodecene	4.40e-11	e1	2	CH ₂ =CHCH ₂ CH
1-Tridecene	4.54e-11	e1	2	CH ₂ =CHCH ₂ CH
1-Tetradecene	4.69e-11	e1	2	CH ₂ =CHCH ₂ CH
Isobutene	5.08e-11	1	2	$CH_2 = C(CH_3)CH_3$
2-Methyl-1-Butene	6.10e-11	1	2	$CH_2 = C(CH_3)CH_2CH_3$
2,3-Dimethyl-1-Butene	6.03e-11	e1	2	$CH_2 = C(CH_3)CH(CH_3)CH_3$
2-Ethyl-1-Butene	6.01e-11	e1	2	$CH_2 = C(CH_2CH_3)CH_2CH_3$
2-Methyl-1-Pentene	6.30e-11	1	2	$CH_2 = C(CH_3)CH_2CH_2CH_3$
2,4-dimethyl-1-pentene	6.19e-11	e1	2	$CH_2 = C(CH_3)CH_2CH(CH_3)CH_3$
2,3-dimethyl-1-pentene	6.19e-11	e1	2	$CH_2 = C(CH_3)CH(CH_3)CH_2CH_3$
3,3-dimethyl-1-pentene	3.33e-11	e1	2	$CH_2 = CHC(CH_3)(CH_3)CH_2CH_3$
2-methyl-1-hexene	6.19e-11	e1	2	$CH_2 = C(CH_3)CH_2CH_2CH_2CH_3$
2,3,3-trimethyl-1-Butene	5.86e-11	e1	2	$CH_2=C(CH_3)C(CH_3)(CH_3)CH_3$
3-Methyl-2-Isopropyl-1-	6.25e-11	el	2	CH ₂ =C(CH(CH ₃ )CH ₃ )CH(CH ₃ )CH ₃
Butene				
4,4-dimethyl-1-pentene	3.58e-11	el	2	CH ₂ =CHCH ₂ C(CH ₃ )(CH ₃ )CH ₂ CH ₂ CH ₂ CH ₃
cis-2-Butene	5.58e-11	1	2	CH ₃ [^] CH=CHvCH ₃
trans-2-Butene	6.32e-11	1	2	CH ₃ [^] CH=CH [^] CH ₃
2-Methyl-2-Butene	8.60e-11	1	2	$CH_3CH=C(CH_3)CH_3$
cis-2-Pentene	6.50e-11	1	2	CH ₃ ^C H=CHvCH ₂ CH ₃
trans-2-Pentene	6.70e-11	1	2	CH ₃ [^] CH=CH [^] CH ₂ CH ₃
3-methyl-trans-2-pentene	8.85e-11	e1	2	$CH_3^{CH}=C(CH_3)vCH_2CH_3$
2,3-Dimethyl-2-Butene	1.10e-10	1	2	$CH_3C(CH_3)=C(CH_3)CH_3$
2-Methyl-2-Pentene	8.90e-11	1	2	$CH_3CH_2CH=C(CH_3)CH_3$
Cis-2-Hexene	6.60e-11	e1	2	CH ₃ ^C H=CHvCH ₂ CH ₂ CH ₃
Cis-3-Hexene	6.56e-11	e1	2	CH ₃ CH ₂ [^] CH=CHvCH ₂ CH ₃
Cis-3-Methyl-2-Pentene	8.85e-11	e1	2	$CH_3^{CH}=C(^{CH_3})CH_2CH_3$
Trans 3-Methyl-2-Pentene	8.85e-11	e1	2	CH ₃ ^C H=C(vCH ₃ )CH ₂ CH ₃
Trans 4-Methyl-2-Pentene	5.98e-11	4	2	CH ₃ [^] CH=CH [^] CH(CH ₃ )CH ₃
Trans-2-Hexene	6.60e-11	e1	2	CH ₃ [^] CH=CH [^] CH ₂ CH ₂ CH ₃
Trans-3-Hexene	6.56e-11	e1	2	CH ₃ CH ₂ [^] CH=CH [^] CH ₂ CH ₃
4,4-dimethyl-cis-2-pentene	5.46e-11	e1	2	CH ₃ [^] CH=CHvC(CH ₃ )(CH ₃ )CH ₃
2,4-dimethyl-2-pentene	8.97e-11	e1	2	$CH_3C(CH_3)=CHCH(CH_3)CH_3$
2-methyl-2-hexene	8.99e-11	e1	2	$CH_3CH_2CH_2CH=C(CH_3)CH_3$
3-ethyl-2-pentene	8.95e-11	e1	2	$CH_3CH=C(CH_2CH_3)CH_2CH_3$
3-methyl-trans-3-hexene	8.95e-11	el	2	CH ₃ CH ₂ [^] CH=C(CH ₃ )vCH ₂ CH ₃
cis-2-heptene	6.74e-11	e1	2	CH ₃ [^] CH=CHvCH ₂ CH ₂ CH ₂ CH ₃
2-Methyl-trans-3-Hexene	6.68e-11	e1	2	CH ₃ CH ₂ [^] CH=CH [^] CH(CH ₃ )CH ₃
3-methyl-cis-3-hexene	8.95e-11	e1	2	$CH_3CH_2^{-}CH=C(CH_3)^{-}CH_2^{-}CH_3^{-}$
3,4-dimethyl-cis-2-pentene	8.97e-11	e1	2	$CH_3^{CH}=C(CH_3)^{CH}(CH_3)CH_3$
2,3-Dimethyl-2-Pentene	1.03e-10	1	2	$CH_3CH_2C(CH_3)=C(CH_3)CH_3$
Cis-3-Heptene	6.70e-11	el	2	$CH_3CH_2^{-}CH=CH_VCH_2CH_2CH_3$
Trans 4,4-dimethyl-2-Pentene	5.50e-11	1	2	$CH_3^{CH}=CH^{C}(CH_3)(CH_3)CH_3$
		-	_	

	1.0115	1	17	
Compound	kOH [a		Mec	^c Structure [c]
	k(300)	Ref	[D]	
Trans-3-Heptene	6.70e-11	e1	2	CH ₃ CH ₂ [^] CH=CH [^] CH ₂ CH ₂ CH ₃
trans-2Octene	6.89e-11	e1	2	$CH_3CH_2CH_2CH_2CH_2CH_3$ $CH_3^2CH=CH^2CH_2CH_2CH_2CH_3$
2-Methyl-2-heptene	9.13e-11	el	2	$CH_3CH_2CH_2CH_2CH_2CH_2CH_2CH_3$ $CH_3CH_2CH_2CH_2CH=C(CH_3)CH_3$
Cis-4-Octene	6.84e-11	e1	2	$CH_3CH_2CH_2CH_2CH=C(CH_3)CH_3$ $CH_3CH_2CH_2^CCH=CHvCH_2CH_2CH_3$
Trans 2,2-Dimethyl 3-Hexene	6.50e-11	e1	2	$CH_3CH_2CH_2 CH=CHVCH_2CH_2CH_3$ $CH_3CH_2^CCH=CH^C(CH_3)(CH_3)CH_3$
Trans 2,5-Dimethyl 3-Hexene	6.80e-11	e1	2	$CH_3CH_2$ $CH=CH=CH=CH_3(CH_3)CH_3$ $CH_3CH(CH_3)^{CH}=CH^{CH}(CH_3)CH_3$
Trans-3-Octene	6.84e-11	e1	2	$CH_3CH(CH_3)$ $CH=CH^2CH_2CH_3$ $CH_3CH_2^2CH=CH^2CH_2CH_2CH_3$
Trans-4-Octene	6.90e-11	1	2	$CH_3CH_2CH_2CH_2CH_2CH_2CH_3$ $CH_3CH_2CH_2CH=CH^2CH_2CH_2CH_3$
2,4,4-trimethyl-2-Pentene	8.79e-11	el	2	$CH_3CH_2CH_2$ $CH=CH CH_2CH_2CH_3$ $CH_3C(CH_3)=CHC(CH_3)(CH_3)CH_3$
Trans-4-Nonene	6.98e-11	el	2	$CH_3C(CH_3)-CHC(CH_3)(CH_3)CH_3$ $CH_3CH_2CH_2CH=CH^{C}CH_2CH_2CH_2CH_3$
3,4-Diethyl-2-Hexene	9.39e-11	e1	2	$CH_3CH_2CH_2CH_3CH_2CH_3CH_2CH_3$ $CH_3CH=C(CH_2CH_3)CH(CH_2CH_3)CH_2CH_3$
Cis-5-Decene	7.12e-11	el	2	$CH_3CH_2CH_2CH_2CH_3CH_2CH_3CH_2CH_3$ $CH_3CH_2CH_2CH_2^CH=CH_2CH_2CH_2CH_3$
Trans-4-Decene	7.12e-11 7.12e-11	el	2	$CH_3CH_2CH_2CH_2CH_2CH_2CH_2CH_2CH_3$ $CH_3CH_2CH_2CH=CH^2CH_2CH_2CH_2CH_2CH_3$
Trans-5-Undecene	7.26e-11	el	2	$CH_3CH_2CH_2CH_2CH_2CH_2CH_2CH_2CH_3$ $CH_3CH_2CH_2CH_2CH=CH^2CH_2CH_2CH_2CH_3$
Trans-5-Dodecene	7.40e-11	el	2	$CH_3CH_2CH_2CH_2CH=CH^2CH_2CH_2CH_2CH_2CH_3$ $CH_3CH_2CH_2CH=CH^2CH_2CH_2CH_2CH_2CH_3$
Trans-5-Tridecene	7.40e-11 7.55e-11	el	2	$CH_3CH_2CH_2CH_2CH_2CH_2CH_2CH_2CH_2CH_2CH_2$
Trans-5-Tetradecene	7.69e-11	el	2	$CH_3CH_2CH_2CH_2CH_2CH_2CH_2CH_2CH_2CH_2CH_2$
Trans-5-Pentadecene			2	
Trans-3-Fentadecene	7.83e-11	el	2	CH ₃ CH ₂ CH ₂ CH ₂ CH=CH [^] CH ₂
Cuelenentene	6 70 2 11	1	2	H ₃ CH*-CHCH CH CH *
Cyclopentene 3-methylcyclopentene	6.70e-11 6.67e-11	1		$CH^*=CHCH_2CH_2CH_2^*$ $CH_3CH^*CH=CHCH_2CH_2^*$
1-Methyl cyclopentene	8.96e-11	el el	2 2	$CH_3CH^+CH^-CHCH_2CH_2^+$ $CH_3C^*=CHCH_2CH_2CH_2^*$
			2	$CH_3C^*$ - $CHCH_2CH_2CH_2CH_2^*$
Cyclohexene	6.77e-11	1 1	2	
1-Methyl Cyclohexene	9.40e-11	el	2	$CH_{3}C*=CHCH_{2}CH_{2}CH_{2}CH_{2}*$ $CH_{3}CH*CH_{2}^{C}CH=CHvCH_{2}CH_{2}*$
4-Methyl Cyclohexene	7.02e-11		2	•
1,2-Dimethyl Cyclohexene	1.11e-10	el		$CH_3C = C(CH_3)CH_2CH_2CH_2CH_2^*$
1,2-propadiene (allene) 1,2-Butadiene	9.80e-12 2.60e-11	1 1	3 3	$CH_2=C=CH_2$ $CH_2=C=CHCH_3$
1,3-Butadiene	6.59e-11	1	3	$CH_2$ =CHCH= $CH_2$
		e2	3	$CH_2$ =CH^CH=CH^CH_3
Trans 1,3-Pentadiene 1,4-Pentadiene	1.01e-10 5.30e-11	e2 1		$CH_2$ =CHCH ₂ CH=CH ₂
			3	$CH_2$ =CHCH ₂ CH ₂ =CHCH ₂ CH ₃
1,2-Pentadiene	3.55e-11	1	3	$CH_2 = C = C(CH_3)CH_3$
3-Methyl-1,2-Butadiene	5.70e-11	1 1	3	$C\Pi_2 - C - C(C\Pi_3)C\Pi_3$
Isoprene Trong 1.4 Houndiana	9.96e-11	1	1 3	
Trans 1,4-Hexadiene	9.10e-11	-		$CH_2=CHCH_2^{C}H=CH^{C}H_3$ $CH_3C^{*}1=CHCH_2CH^{*}2CH(CH_2^{*}1)C^{*}2(CH_3)CH_3$
3-Carene α-Pinene	8.80e-11	1 1	3	$CH_3C^{+}1=CHCH_2CH^{+}2CH_2CH^{+}1C^{+}2(CH_3)CH_3$ $CH_3C^{+}1=CHCH_2CH^{+}2CH_2CH^{+}1C^{+}2(CH_3)CH_3$
β-Pinene	5.18e-11 7.35e-11	1	3 3	$CH_3 = C^{+1} = CH_2 CH_2 CH^{+1} CH_2 CH_3 CH_3$ $CH_2 = C^{+1} CH_2 CH_2 CH_2 CH^{+1} C^{+2} (CH_3) CH_3$
<i>d</i> -Limonene			3	$CH_2$ =C( $CH_3$ )CH [*] CH ₂ CH [*] CH ₂ CH [*] CH ₂ CH [*] CH ₂ CH ₂ CH ₂ CH ₂ CH [*] CH ₂ CH ₂ CH [*] CH ₂ CH ₂ CH [*] CH [*] CH ₂ CH [*]
	1.63e-10	1	3	
Sabinene	1.17e-10 5.80e-11	-		$CH_2 = C*1CH_2CH_2C*2(CH_2CH*12)CH(CH_3)CH_3$
Styrene		1	4	
β-Methyl Styrene	5.70e-11	1	4	
Benzene Toluene	1.22e-12	1	1	
	5.58e-12	1	5	
Ethyl Benzene	7.00e-12	1	5 5	
n-Propyl Benzene	5.80e-12	1		
Isopropyl Benzene (cumene)	6.30e-12	1	5	
C10 Monosubstituted	9.58e-12	e3	5	
Benzenes	1 50 - 12	1	F	
t-Butyl Benzene	4.50e-12	1	5	
C11 Monosubstituted	1.10e-11	e3	5	
Benzenes				

Table D-4 (continued)				
Compound	kOH [a	a]	Mec	Structure [c]
r - · · ·	k(300)	Ref	[b]	- L-J
C12 Monosubstituted	1.24e-11	63	5	
Benzenes	1.240-11	C5	5	
C13 Monosubstituted	1.38e-11	e3	5	
Benzenes	1.500-11	05	5	
C14 Monosubstituted	1.53e-11	e3	5	
Benzenes	1.550 11	05	5	
C15 Monosubstituted	1.67e-11	e3	5	
Benzenes	1.070 11	•••	U	
C16 Monosubstituted	1.81e-11	e3	5	
Benzenes	1.010 11	•••	U	
m-Xylene	2.31e-11	1	5	
o-Xylene	1.36e-11	1	5	
p-Xylene	1.43e-11	1	5	
m-Ethyl Toluene	1.86e-11	1	5	
o-Ethyl Toluene	1.19e-11	1	5	
p-Ethyl Toluene	1.18e-11	1	5	
m-c10 disubstituted benzenes	2.55e-11	e4	5	
OC10 disubstituted benzenes	1.64e-11	e4	5	
p-c10 disubstituted benzenes	1.64e-11	e4	5	
1-methyl-4-isopropylbenzene	1.45e-11	5	5	
(p-cymene)		•	•	
m-c11 disubstituted benzenes	2.74e-11	e4	5	
o-c11 disubstituted benzenes	1.82e-11	e4	5	
p-c11 disubstituted benzenes	1.82e-11	e4	5	
m-c12 disubstituted benzenes	2.82e-11	e4	5	
OC12 disubstituted benzenes	1.90e-11	e4	5	
p-c12 disubstituted benzenes	1.90e-11	e4	5	
m-c13 disubstituted benzenes	2.96e-11	e4	5	
OC13 disubstituted benzenes	2.05e-11	e4	5	
p-c13 disubstituted benzenes	2.05e-11	e4	5	
m-c14 disubstituted benzenes	3.11e-11	e4	5	
OC14 disubstituted benzenes	2.19e-11	e4	5	
p-c14 disubstituted benzenes	2.19e-11	e4	5	
m-c15 disubstituted benzenes	3.25e-11	e4	5	
OC15 disubstituted benzenes	2.33e-11	e4	5	
p-c15 disubstituted benzenes	2.33e-11	e4	5	
m-c16 disubstituted benzenes	3.39e-11	e4	5	
OC16 disubstituted benzenes	2.48e-11	e4	5	
p-c16 disubstituted benzenes	2.47e-11	e4	5	
1,2,3-Trimethyl Benzene	3.27e-11	1	5	
1,2,4-Trimethyl Benzene	3.25e-11	1	5	
1,3,5-Trimethyl Benzene	5.67e-11	1	5	
1,2,3-c10 trisubstituted	3.41e-11	e5	5	
benzenes				
1,2,4-c10 trisubstituted	3.41e-11	e5	5	
benzenes				
1,3,5-c10 trisubstituted	5.77e-11	e5	5	
benzenes				
1,2,3C11 trisubstituted	3.57e-11	e5	5	
benzenes				
1,2,4-c11 trisubstituted	3.57e-11	e5	5	
benzenes				

Table B-4 (continued)				
Compound	kOH [a] k(300)	 Ref	Mec [b]	Structure [c]
1,3,5-c11 trisubstituted	5.93e-11	e5	5	
benzenes 1,2,3C12 trisubstituted	3.66e-11	e5	5	
benzenes 1,2,4-c12 trisubstituted	3.66e-11	e5	5	
benzenes 1,3,5-c12 trisubstituted	6.01e-11	e5	5	
benzenes 1,2,3C13 trisubstituted	3.81e-11	e5	5	
benzenes 1,2,4-c13 trisubstituted	3.81e-11	e5	5	
benzenes 1,3,5-c13 trisubstituted	6.17e-11	e5	5	
benzenes 1,2,3C14 trisubstituted	3.93e-11	e5	5	
benzenes 1,2,4-c14 trisubstituted	3.93e-11	e5	5	
benzenes 1,3,5-c14 trisubstituted	6.28e-11	e5	5	
benzenes 1,2,3C15 trisubstituted	4.04e-11	e5	5	
benzenes 1,2,4-c15 trisubstituted benzenes	4.04e-11	e5	5	
1,3,5-c15 trisubstituted benzenes	6.40e-11	e5	5	
1,2,3C16 trisubstituted benzenes	4.17e-11	e5	5	
1,2,4-c16 trisubstituted benzenes	4.17e-11	e5	5	
1,3,5-c16 trisubstituted benzenes	6.52e-11	e5	5	
Naphthalene	2.30e-11	1	5	
Tetralin		1	6	
Methyl Naphthalenes	1.59e-11	e6		
2,3-Dimethyl Naphthalene	7.68e-11	5	6	
Methyl Acetylene	5.90e-12	6	2	HC#CCH ₃
1,3-butadiyne	2.13e-11	e7	4	
2-Butyne	2.72e-11	6	2	CH ₃ C#CCH ₃
Ethyl Acetylene	8.00e-12	6	2	HC#CCH ₂ CH ₃
methanol	9.02e-13	1	1	
Ethanol	3.21e-12	1	2	CH ₃ CH ₂ OH
Isopropyl Alcohol	5.09e-12	1	2	CH ₃ CH(CH ₃ )OH
n-Propyl Alcohol	5.81e-12	1	2	CH ₃ CH ₂ CH ₂ OH
Isobutyl Alcohol	9.30e-12	1	2	CH ₃ CH(CH ₃ )CH ₂ OH
n-Butyl Alcohol	8.45e-12	1	2	CH ₃ CH ₂ CH ₂ CH ₂ OH
s-Butyl Alcohol	8.70e-12	1	2	CH ₃ CH ₂ CH(CH ₃ )OH
t-Butyl Alcohol	1.07e-12	1	2	CH ₃ C(CH ₃ )(CH ₃ )OH
Cyclopentanol 2-Pentanol	1.10e-11	1 1	2 2	$HOCH*CH_2CH_2CH_2CH_2*$
3-Pentanol	1.20e-11 1.30e-11	1	2	CH ₃ CH ₂ CH ₂ CH(CH ₃ )OH CH ₃ CH ₂ CH(OH)CH ₂ CH ₃
Pentyl Alcohol	1.30e-11 1.10e-11	1	$\frac{2}{2}$	$CH_3CH_2CH_2CH_2CH_2CH_3$ $CH_3CH_2CH_2CH_2CH_2OH$

Compound	kOH [a	-	Mec	Structure [c]
Compound	k(300)	Ref	[b]	
isoamyl alcohol (3-methyl-1-	1.30e-11	1	2	CH ₃ CH(CH ₃ )CH ₂ CH ₂ OH
butanol)	1.500-11	1	4	
2-methyl-1-butanol	8.61e-12	el	2	CH ₃ CH ₂ CH(CH ₃ )CH ₂ OH
Cyclohexanol	1.90e-11	1	2	HOCH*CH ₂ CH ₂ CH ₂ CH ₂ CH ₂ CH ₂ *
1-Hexanol	1.50e-11	1	2	CH ₃ CH ₂ CH ₂ CH ₂ CH ₂ CH ₂ CH ₂ OH
2-Hexanol	1.20e-11	1	2	CH ₃ CH ₂ CH ₂ CH ₂ CH(CH ₃ )OH
4-methyl-2-pentanol (methyl	1.28e-11	el	2	CH ₃ CH(CH ₃ )CH ₂ CH(CH ₃ )OH
isobutyl carbinol)	1.200 11	•1	-	
1-Heptanol	1.40e-11	1	2	CH ₃ CH ₂ CH ₂ CH ₂ CH ₂ CH ₂ CH ₂ OH
dimethylpentanol (2,3-	1.17e-11	el	2	CH ₃ CH ₂ CH(CH ₃ )CH(CH ₃ )CH ₂ OH
dimethyl-1-pentanol)		• -		- 5- 2- (- 5)- (- 5)- 2-
1-Octanol	1.40e-11	1	2	CH ₃ CH ₂ OH
2-Ethyl-1-Hexanol	1.33e-11	e1	2	CH ₃ CH ₂ CH ₂ CH ₂ CH(CH ₂ CH ₃ )CH ₂ OH
2Octanol	2.52e-11	7	2	CH ₃ CH ₂ CH ₂ CH ₂ CH ₂ CH ₂ CH(CH ₃ )OH
3-Octanol	3.14e-11	7	2	CH ₃ CH ₂ CH ₂ CH ₂ CH ₂ CH(OH)CH ₂ CH ₃
4-Octanol	2.87e-11	7	2	CH ₃ CH ₂ CH ₂ CH ₂ CH(OH)CH ₂ CH ₂ CH ₃
5-methyl-1-heptanol	1.29e-11	e1	2	CH ₃ CH ₂ CH(CH ₃ )CH ₂ CH ₂ CH ₂ CH ₂ CH ₂ OH
trimethylcyclohexanol	2.25e-11	e1	2	CH ₃ CH [*] CH ₂ CH ₂ CH(OH)CH(CH ₃ )CH*CH ₃
dimethylheptanol (2,6-	7.50e-12	e1	2	CH ₃ CH(CH ₃ )CH ₂ CH ₂ CH ₂ C(CH ₃ )(CH ₃ )OH
dimethyl-2-heptanol)				
2,6-dimethyl-4-heptanol	1.86e-11	e1	2	CH ₃ CH(CH ₃ )CH ₂ CH(OH)CH ₂ CH(CH ₃ )CH ₃
menthol	2.40e-11	e1	2	CH ₃ CH(CH ₃ )CH*CH ₂ CH ₂ CH(CH ₃ )CH ₂ CH*OH
8-Methyl-1-Nonanol (Isodecyl		e1	2	CH ₃ CH(CH ₃ )CH ₂ CH ₂
Alcohol)				- 5- (- 5)- 2- 2- 2- 2- 2- 2-
1-decanol	1.55e-11	e1	2	CH ₃ CH ₂
3,7-dimethyl-1-octanol	1.57e-11	e1	2	CH ₃ CH(CH ₃ )CH ₂ CH ₂ CH ₂ CH(CH ₃ )CH ₂ CH ₂ OH
Trimethylnonanolthreoerythro;		e1	2	CH ₃ CH(CH ₃ )CH ₂ CH(CH ₃ )CH ₂ CH(OH)CH ₂ CH(CH ₃ )CH ₃
2,6,8-Trimethyl-4-nonanol				5 ( 5) 2 ( 5) 2 ( ) 2 ( 5) 5
Ethylene Glycol	1.47e-11	8	2	HOCH ₂ CH ₂ OH
Propylene Glycol	2.15e-11	8	2	CH ₃ CH(OH)CH ₂ OH
Glycerol	1.87e-11	e1	2	HOCH ₂ CH(OH)CH ₂ OH
1,3-Butanediol	3.32e-11	9	2	CH ₃ CH(OH)CH ₂ CH ₂ OH
1,2-Butandiol	2.70e-11	9	2	CH ₃ CH ₂ CH(OH)CH ₂ OH
1,4-Butanediol	1.12e-11	e1	2	HOCH ₂ CH ₂ CH ₂ CH ₂ OH
2,3-Butanediol	2.36e-11	9	2	CH ₃ CH(OH)CH(CH ₃ )OH
pentaerythritol	1.68e-11	e1	2	HOCH ₂ C(CH ₂ OH)(CH ₂ OH)CH ₂ OH
1,2-Dihydroxy Hexane	1.87e-11	e1	2	CH ₃ CH ₂ CH ₂ CH ₂ CH(OH)CH ₂ OH
2-Methyl-2,4-Pentanediol	2.77e-11	9	2	CH ₃ CH(OH)CH ₂ C(CH ₃ )(CH ₃ )OH
2-Ethyl-1,3-hexanediol	2.22e-11	e1	2	CH ₃ CH ₂ CH ₂ CH(OH)CH(CH ₂ CH ₃ )CH ₂ OH
Dimethyl Ether	2.83e-12	1	2	CH ₃ OCH ₃
Trimethylene Oxide	1.03e-11	10	2	CH ₂ *CH ₂ OCH ₂ *
1,3-dioxolane	5.36e-11	el	2	CH ₂ *CH ₂ OCH ₂ O*
Dimethoxy methane	4.90e-12	11	2	CH ₃ OCH ₂ OCH ₃
Tetrahydrofuran	1.61e-11	6	2	CH ₂ *CH ₂ CH ₂ OCH ₂ *
Diethyl Ether	1.31e-11	1	2	CH ₃ CH ₂ OCH ₂ CH ₃
1,4-dioxane	3.83e-11	el	2	$CH_2^*CH_2OCH_2CH_2O^*$
Alpha-Methyltetrahydrofuran	2.20e-11	12	2	CH ₃ CH [*] CH ₂ CH ₂ CH ₂ CH ₂ O [*]
Tetrahydropyran	1.38e-11	10	2	CH ₂ *CH ₂ CH ₂ OCH ₂ CH ₂ *
Ethyl Isopropyl Ether	2.44e-11	el	2	CH ₃ CH ₂ OCH(CH ₃ )CH ₃
Methyl n-Butyl Ether	1.48e-11	6	2	CH ₃ CH ₂ CH ₂ CH ₂ OCH ₃
		1	2	
Methyl t-Butyl Ether	2.95e-12	1	<i>L</i>	$CH_3OC(CH_3)(CH_3)CH_3$

Compound	kOH [a k(300)		Mec [b]	Structure [c]
	R(500)	itter	[0]	
Di- n-Propyl Ether	1.85e-11	6	2	CH ₃ CH ₂ CH ₂ OCH ₂ CH ₂ CH ₃
Ethyl n-Butyl Ether	2.13e-11	6	2	CH ₃ CH ₂ CH ₂ CH ₂ OCH ₂ CH ₃
Ethyl t-Butyl Ether	8.68e-12	1	2	$CH_3CH_2OC(CH_3)(CH_3)CH_3$
Methyl t-Amyl Ether	6.06e-12	1	2	$CH_3CH_2C(CH_3)(CH_3)OCH_3$
diisopropyl ether	3.28e-11	e1	2	CH ₃ CH(CH ₃ )OCH(CH ₃ )CH ₃
ethylene glycol diethyl ether; 1,2-diethoxyethane	3.51e-11	e1	2	CH ₃ CH ₂ OCH ₂ CH ₂ OCH ₂ CH ₃
acetal (1,1-diethoxyethane)	1.49e-10	e1	2	CH ₃ CH ₂ OCH(CH ₃ )OCH ₂ CH ₃
4,4-Dimethyl-3-oxahexane	9.63e-12	e1	2	CH ₃ CH ₂ OC(CH ₃ )(CH ₃ )CH ₂ CH ₃
2-Butyl Tetrahydrofuran	2.76e-11	el	2	CH ₃ CH ₂ CH ₂ CH ₂ CH*CH ₂ CH ₂ CH ₂ O*
Di-Isobutyl Ether	2.60e-11	13	2	CH ₃ CH(CH ₃ )CH ₂ OCH ₂ CH(CH ₃ )CH ₃
Di-n-butyl Ether	2.88e-11	6	2	CH ₃ CH ₂ CH ₂ CH ₂ CCH ₂ CCH ₂ CH ₂ CH ₃
2-methoxy-1-(2-methoxy-1-	6.13e-11	el	2	CH ₃ OCH ₂ CH(CH ₃ )OCH ₂ CH(CH ₃ )OCH ₃
methylethoxy)propane	0.47 11	1.4	•	
Di-n-Pentyl Ether	3.47e-11	14	2	CH ₃ CH ₂ CH ₂ CH ₂ CH ₂ OCH ₂ CH ₂ CH ₂ CH ₂ CH ₃
2-Methoxyethanol	1.33e-11	10	2	CH ₃ OCH ₂ CH ₂ OH
1-Methoxy-2-Propanol	2.00e-11	15	2	CH ₃ OCH ₂ CH(CH ₃ )OH
2-Ethoxyethanol	1.87e-11	16	2	CH ₃ CH ₂ OCH ₂ CH ₂ OH
2-Methoxy-1-Propanol	2.53e-11	e1	2	CH ₃ OCH(CH ₃ )CH ₂ OH
3-methoxy-1-propanol	1.63e-11	el	2	CH ₃ OCH ₂ CH ₂ CH ₂ OH
Diethylene Glycol	2.75e-11	el	2	HOCH ₂ CH ₂ OCH ₂ CH ₂ OH
tetrahydro-2-furanmethanol	2.77e-11	el	2	HOCH ₂ CH*CH ₂ CH ₂ CH ₂ O*
1-Ethoxy-2-Propanol	2.62e-11	el	2	CH ₃ CH ₂ OCH ₂ CH(CH ₃ )OH
2-Propoxyethanol	2.47e-11	e1	2 2	CH ₃ CH ₂ CH ₂ OCH ₂ CH ₂ OH
3-Ethoxy-1-Propanol	2.20e-11	10		CH ₃ CH ₂ OCH ₂ CH ₂ CH ₂ OH
3-Methoxy-1-Butanol	2.36e-11	10	2	CH ₃ OCH(CH ₃ )CH ₂ CH ₂ OH
2-(2-Methoxyethoxy) Ethanol	3.41e-11 2.91e-11	e1 e1	2 2	CH ₃ OCH ₂ CH ₂ OCH ₂ CH ₂ OH CH ₃ CH ₂ CH ₂ OCH ₂ CH(CH ₃ )OH
1-Propoxy-2-Propanol (Propylene glycol n-propyl	2.916-11	eı	2	$CH_3CH_2CH_2OCH_2CH(CH_3)OH$
ether)				
2-Butoxyethanol	2.57e-11	17	2	CH ₃ CH ₂ CH ₂ CH ₂ OCH ₂ CH ₂ OH
3 methoxy -3 methyl-Butanol	7.10e-12	e1	$\frac{2}{2}$	$CH_3OC(CH_3)(CH_3)CH_2CH_2OH$
n-propoxypropanol	2.61e-11	e1	2	CH ₃ CH ₂ CH ₂ OCH ₂ CH ₂ CH ₂ OH
2-(2-Ethoxyethoxy) Ethanol	5.08e-11	18	2	CH ₃ CH ₂ OCH ₂ CH ₂ OCH ₂ CH ₂ OH
				CH ₃ CH(OH)CH ₂ OCH ₂ CH(CH ₃ )OH
[2-hydroxypropyl]-2-propanol)	5.040 11	U1	4	engen(on)engoengen(eng)on
triethylene glycol	4.67e-11	e1	2	HOCH ₂ CH ₂ OCH ₂ CH ₂ OCH ₂ CH ₂ OH
1-tert-Butoxy-2-Propanol	1.87e-11	el	2	$CH_3CH(OH)CH_2OC(CH_3)(CH_3)CH_3$
2-tert-Butoxy-1-Propanol	2.46e-11	el		$CH_3CH(CH_2OH)OC(CH_3)(CH_3)CH_3$
n-Butoxy-2-Propanol	3.76e-11		$\frac{2}{2}$	$CH_3CH_2CH_2CH_2OCH_2CH(CH_3)OH$
(Propylene Glycol n-Butyl	5.700 11	•1	-	
Ether)				
2-(2-Propoxyethoxy) ethanol	4.38e-11	e1	2	CH ₃ CH ₂ CH ₂ OCH ₂ CH ₂ OCH ₂ CH ₂ OH
Dipropylene Glycol Methyl	4.88e-11			CH ₃ OCH ₂ CH(CH ₃ )OCH ₂ CH(CH ₃ )OH
Ether isomer (1-methoxy-2-[2-			_	5 2- (- 5) 2- (5)
hydroxypropoxy]-propane)				
Dipropylene Glycol Methyl	5.48e-11	e1	2	CH ₃ OCH(CH ₃ )CH ₂ OCH(CH ₃ )CH ₂ OH
Ether isomer (2-[2-				5 - (- 5) - 2 - 2 - (5)2 <b>x</b>
methoxypropoxy]-1-propanol)				
2-[2-(2-Methoxyethoxy)	5.32e-11	e1	2	CH ₃ OCH ₂ CH ₂ OCH ₂ CH ₂ OCH ₂ CH ₂ OH
ethoxy] ethanol	_			
2-Hexyloxyethanol	2.89e-11	e1	2	CH ₃ CH ₂ CH ₂ CH ₂ CH ₂ CH ₂ OCH ₂ CH ₂ OH
				204

Compound	kOH [a k(300)	ı] Ref	Mec [b]	Structure [c]
2,2,4-Trimethyl-1,3-	1.76e-11	el	2	CH ₃ CH(CH ₃ )CH(OH)C(CH ₃ )(CH ₃ )CH ₂ OH
Pentanediol	1.700 11	•1	-	
2-(2-Butoxyethoxy)Ethanol	7.44e-11	e1	2	CH ₃ CH ₂ CH ₂ CH ₂ OCH ₂ CH ₂ OCH ₂ CH ₂ OH
dipropylene glycol ethyl ether	6.16e-11	e1	2	CH ₃ CH ₂ OCH(CH ₃ )CH ₂ OCH(CH ₃ )CH ₂ OH
2-[2-(2-Ethoxyethoxy) ethoxy]		e1	2	CH ₃ CH ₂ OCH ₂ CH ₂ OCH ₂ CH ₂ OCH ₂ CH ₂ OH
Ethanol				- 5- 2- 2- 2- 2- 2- 2- 2-
tetraethylene glycol	6.58e-11	el	2	HOCH ₂ CH ₂ OCH ₂ CH ₂ OCH ₂ CH ₂ OCH ₂ CH ₂ OH
1-(butoxyethoxy)2-propanol	4.97e-11	el	2	CH ₃ CH ₂ CH ₂ CH ₂ OCH ₂ CH ₂ OCH ₂ CH(CH ₃ )OH
2-[2-(2-Propoxyethoxy)	6.30e-11	el	2	CH ₃ CH ₂ CH ₂ OCH ₂ CH ₂ OCH ₂ CH ₂ OCH ₂ CH ₂ OH
ethoxy] Ethanol				
2,5,8,11-Tetraoxatridecan-13-	7.24e-11	e1	2	CH ₃ OCH ₂ CH ₂ OCH ₂ CH ₂ OCH ₂ CH ₂ OCH ₂ CH ₂ OH
ol				
2-(2-Ethylhexyloxy) Ethanol	3.24e-11	e1	2	CH ₃ CH ₂ CH ₂ CH ₂ CH(CH ₂ CH ₃ )CH ₂ OCH ₂ CH ₂ OH
2-(2-Hexyloxyethoxy) Ethanol	4.81e-11	e1	2	CH ₃ CH ₂ CH ₂ CH ₂ CH ₂ CH ₂ OCH ₂ CH ₂ OCH ₂ CH ₂ OH
glycol ether dpnb {1-(2-	6.00e-11	e1	2	CH ₃ CH ₂ CH ₂ CH ₂ OCH ₂ CH(CH ₃ )OCH ₂ CH(CH ₃ )OH
butoxy-1-methylethoxy)2-				
propanol}				
2-[2-(2-Butoxyethoxy) ethoxy]	6.44e-11	e1	2	CH ₃ CH ₂ CH ₂ CH ₂ OCH ₂ CH ₂ OCH ₂ CH ₂ OCH ₂ CH ₂ OH
Ethanol				
Tripropylene Glycol	7.83e-11	e1	2	CH ₃ OCH ₂ CH(CH ₃ )OCH ₂ CH(CH ₃ )OCH ₂ CH(CH ₃ )OH
Monomethyl Ether				
3,6,9,12-Tetraoxahexadecan-1-	8.35e-11	e1	2	CH ₃ CH ₂ CH ₂ CH ₂ OCH ₂ CH ₂ OCH ₂ CH ₂ OCH ₂ CH ₂ OCH ₂ CH ₂ OH
ol				
Methyl Formate	2.27e-13	19	2	CH ₃ OCHO
Ethyl Formate	1.02e-12	19	2	CH ₃ CH ₂ OCHO
Methyl Acetate	3.49e-13	19	2	CH ₃ C(O)OCH ₃
gamma-butyrolactone	2.32e-12	e1	2	$CH_2*CH_2C(O)OCH_2*$
Ethyl Acetate	1.60e-12	20	2	CH ₃ CH ₂ OC(O)CH ₃
Methyl Propionate	1.03e-12	19	2	$CH_3CH_2C(O)OCH_3$
n-Propyl Formate	2.38e-12	19	2	CH ₃ CH ₂ CH ₂ OCHO
Isopropyl Formate	2.09e-12	e1	2	CH ₃ CH(CH ₃ )OCHO
Ethyl Propionate	2.14e-12	19	2	$CH_3CH_2C(O)OCH_2CH_3$
Isopropyl Acetate	3.40e-12	20	2	$CH_3C(O)OCH(CH_3)CH_3$
Methyl Butyrate	3.04e-12	19	2	$CH_3CH_2CH_2C(O)OCH_3$
Methyl Isobutyrate	1.73e-12	21	2	$CH_3OC(O)CH(CH_3)CH_3$
n-Butyl Formate	3.12e-12	19	2	CH ₃ CH ₂ CH ₂ CH ₂ OCHO
Propyl Acetate	3.40e-12	20	2	$CH_3CH_2CH_2OC(O)CH_3$
Ethyl Butyrate	4.94e-12	19	2	CH ₃ CH ₂ CH ₂ C(O)OCH ₂ CH ₃
Isobutyl Acetate	4.61e-12	e1	2	$CH_3C(O)OCH_2CH(CH_3)CH_3$
Methyl Pivalate	1.20e-12	22	2	$CH_3OC(O)C(CH_3)(CH_3)CH_3$
n-Butyl Acetate	4.20e-12	20	2	$CH_3CH_2CH_2CH_2OC(O)CH_3$
n-Propyl Propionate	4.02e-12	19	2	CH ₃ CH ₂ CH ₂ OC(O)CH ₂ CH ₃
s-Butyl Acetate	5.50e-12	20	2	$CH_3CH_2CH(CH_3)OC(O)CH_3$
t-Butyl Acetate	4.25e-13	23	2	$CH_3C(O)OC(CH_3)(CH_3)CH_3$
Butyl Propionate	5.06e-12	e1	2	CH ₃ CH ₂ CH ₂ CH ₂ OC(O)CH ₂ CH ₃
Amyl Acetate	6.05e-12	el	2	CH ₃ CH ₂ CH ₂ CH ₂ CH ₂ OC(O)CH ₃
n-Propyl Butyrate	7.41e-12	19	2	CH ₃ CH ₂ CH ₂ C(O)OCH ₂ CH ₂ CH ₃
isoamyl acetate (3-methylbutyl acetate)	6.03e-12	e1	2	CH ₃ C(O)OCH ₂ CH ₂ CH(CH ₃ )CH ₃
2-methyl-1-butyl acetate	6.31e-12	e1	2	CH ₃ CH ₂ CH(CH ₃ )CH ₂ OC(O)CH ₃
Ethyl 3-Ethoxy Propionate	1.96e-11	e1	2	CH ₃ CH ₂ OCH ₂ CH ₂ C(O)OCH ₂ CH ₃
2,3-Dimethylbutyl Acetate	7.71e-12		2	CH ₃ C(O)OCH ₂ CH(CH ₃ )CH(CH ₃ )CH ₃
				,,, .

	kOH [a	ı]	Mec	Structure [c]
Compound	k(300)	Ref	[b]	Structure [c]
				-
2-Methylpentyl Acetate	7.73e-12	e1	2	CH ₃ CH ₂ CH ₂ CH(CH ₃ )CH ₂ OC(O)CH ₃
3-Methylpentyl Acetate	7.73e-12	e1	2	CH ₃ CH ₂ CH(CH ₃ )CH ₂ CH ₂ OC(O)CH ₃
4-Methylpentyl Acetate	7.45e-12	e1	2	CH ₃ C(O)OCH ₂ CH ₂ CH ₂ CH(CH ₃ )CH ₃
Isobutyl Isobutyrate	5.52e-12	e1	2	CH ₃ CH(CH ₃ )CH ₂ OC(O)CH(CH ₃ )CH ₃
n-Butyl Butyrate	1.06e-11	19	2	CH ₃ CH ₂ CH ₂ CH ₂ OC(O)CH ₂ CH ₂ CH ₃
n-Hexyl Acetate	7.47e-12	e1	2	CH ₃ CH ₂ CH ₂ CH ₂ CH ₂ CH ₂ OC(O)CH ₃
methyl amyl acetate (4-	8.16e-12	e1	2	CH ₃ C(O)OCH(CH ₃ )CH ₂ CH(CH ₃ )CH ₃
methyl-2-pentanol acetate)				
n-pentyl propionate	6.48e-12	e1	2	CH ₃ CH ₂ CH ₂ CH ₂ CH ₂ OC(O)CH ₂ CH ₃
2,4-Dimethylpentyl Acetate	9.13e-12	e1	2	CH ₃ C(O)OCH ₂ CH(CH ₃ )CH ₂ CH(CH ₃ )CH ₃
2-Methylhexyl Acetate	9.15e-12	e1	2	CH ₃ CH ₂ CH ₂ CH ₂ CH(CH ₃ )CH ₂ OC(O)CH ₃
3-Ethylpentyl Acetate	9.56e-12	e1	2	CH ₃ CH ₂ CH(CH ₂ CH ₃ )CH ₂ CH ₂ OC(O)CH ₃
3-Methylhexyl Acetate	9.15e-12	e1	2	CH ₃ CH ₂ CH ₂ CH(CH ₃ )CH ₂ CH ₂ OC(O)CH ₃
4-Methylhexyl Acetate	9.15e-12	e1	2	CH ₃ CH ₂ CH(CH ₃ )CH ₂ CH ₂ CH ₂ CC(O)CH ₃
5-Methylhexyl Acetate	8.87e-12	e1	2	CH ₃ C(O)OCH ₂ CH ₂ CH ₂ CH ₂ CH(CH ₃ )CH ₃
Isoamyl Isobutyrate	6.94e-12	e1	2	CH ₃ CH(CH ₃ )CH ₂ CH ₂ OC(O)CH(CH ₃ )CH ₃
n-Heptyl Acetate	8.89e-12	e1	2	CH ₃ CH ₂ CH ₂ CH ₂ CH ₂ CH ₂ CH ₂ OC(O)CH ₃
2,4-Dimethylhexyl Acetate	1.08e-11	e1	2	CH ₃ CH ₂ CH(CH ₃ )CH ₂ CH(CH ₃ )CH ₂ OC(O)CH ₃
2-Ethyl-Hexyl Acetate	1.10e-11	e1	2	CH ₃ CH ₂ CH ₂ CH ₂ CH(CH ₂ CH ₃ )CH ₂ OC(O)CH ₃
3,4-Dimethylhexyl Acetate	1.08e-11	e1	2	CH ₃ CH ₂ CH(CH ₃ )CH(CH ₃ )CH ₂ CH ₂ OC(O)CH ₃
3,5-Dimethylhexyl Acetate	1.06e-11	e1	2	CH ₃ C(O)OCH ₂ CH ₂ CH(CH ₃ )CH ₂ CH(CH ₃ )CH ₃
3-Ethylhexyl Acetate	1.10e-11	e1	2	CH ₃ CH ₂ CH ₂ CH(CH ₂ CH ₃ )CH ₂ CH ₂ OC(O)CH ₃
3-Methylheptyl Aceate	1.06e-11	e1	2	CH ₃ CH ₂ CH ₂ CH ₂ CH(CH ₃ )CH ₂ CH ₂ OC(O)CH ₃
4,5-Dimethylhexyl Acetate	1.06e-11	e1	2	CH ₃ C(O)OCH ₂ CH ₂ CH ₂ CH(CH ₃ )CH(CH ₃ )CH ₃
4-Methylheptyl Acetate	1.06e-11	e1	2	CH ₃ CH ₂ CH ₂ CH(CH ₃ )CH ₂ CH ₂ CH ₂ OC(O)CH ₃
5-Methylheptyl Aceate	1.06e-11	e1	2	CH ₃ CH ₂ CH(CH ₃ )CH ₂ CH ₂ CH ₂ CH ₂ CH ₂ OC(O)CH ₃
n-Octyl Acetate	1.03e-11	e1	2	CH ₃ CH ₂ OC(O)CH ₃
2,3,5-Teimethylhexyl Acetate	1.22e-11	e1	2	CH ₃ C(O)OCH ₂ CH(CH ₃ )CH(CH ₃ )CH ₂ CH(CH ₃ )CH ₃
2,3-Dimethylheptyl Acetate	1.23e-11	e1	2	CH ₃ CH ₂ CH ₂ CH ₂ CH(CH ₃ )CH(CH ₃ )CH ₂ OC(O)CH ₃
2,4-Dimethylheptyl Acetate	1.23e-11	e1	2	CH ₃ CH ₂ CH ₂ CH(CH ₃ )CH ₂ CH(CH ₃ )CH ₂ OC(O)CH ₃
2,5-Dimethylheptyl Acetate	1.23e-11	e1	2	CH ₃ CH ₂ CH(CH ₃ )CH ₂ CH ₂ CH(CH ₃ )CH ₂ OC(O)CH ₃
2-Methyloctyl Acetate	1.20e-11	e1	2	CH ₃ CH ₂ CH ₂ CH ₂ CH ₂ CH ₂ CH(CH ₃ )CH ₂ OC(O)CH ₃
3,5-Dimethylheptyl Acetate	1.23e-11	e1	2	CH ₃ CH ₂ CH(CH ₃ )CH ₂ CH(CH ₃ )CH ₂ CH ₂ OC(O)CH ₃
3,6-Dimethylheptyl Acetate	1.20e-11	e1	2	CH ₃ C(O)OCH ₂ CH ₂ CH(CH ₃ )CH ₂ CH ₂ CH(CH ₃ )CH ₃
3-Ethylheptyl Acetate	1.24e-11	e1	2	CH ₃ CH ₂ CH ₂ CH ₂ CH(CH ₂ CH ₃ )CH ₂ CH ₂ OC(O)CH ₃
4,5-Dimethylheptyl Acetate	1.23e-11	e1	2	CH ₃ CH ₂ CH(CH ₃ )CH(CH ₃ )CH ₂ CH ₂ CH ₂ OC(O)CH ₃
4,6-Dimethylheptyl Acetate	1.20e-11	e1	2	CH ₃ C(O)OCH ₂ CH ₂ CH ₂ CH(CH ₃ )CH ₂ CH(CH ₃ )CH ₃
4-Methyloctyl Acetate	1.20e-11	e1	2	CH ₃ CH ₂ CH ₂ CH ₂ CH(CH ₃ )CH ₂ CH ₂ CH ₂ OC(O)CH ₃
5-Methyloctyl Acetate	1.20e-11	e1	2	CH ₃ CH ₂ CH ₂ CH(CH ₃ )CH ₂ CH ₂ CH ₂ CH ₂ OC(O)CH ₃
n-Nonyl Acetate	1.17e-11	e1	2	CH ₃ CH ₂
3,6-Dimethyloctyl Acetate	1.37e-11	e1	2	CH ₃ CH ₂ CH(CH ₃ )CH ₂ CH ₂ CH(CH ₃ )CH ₂ CH ₂ OC(O)CH ₃
3-Isopropylheptyl Acetate	1.38e-11	e1	2	CH ₃ CH ₂ CH ₂ CH ₂ CH(CH ₂ CH ₂ OC(O)CH ₃ )CH(CH ₃ )CH ₃
4,6-Dimethyloctyl Acetate	1.37e-11	e1	2	CH ₃ CH ₂ CH(CH ₃ )CH ₂ CH(CH ₃ )CH ₂ CH ₂ CH ₂ OC(O)CH ₃
3,5,7-Trimethyloctyl Acetate	1.51e-11	e1	2	CH ₃ C(O)OCH ₂ CH ₂ CH(CH ₃ )CH ₂ CH(CH ₃ )CH ₂ CH(CH ₃ )CH ₃
3-Ethyl-6-Methyloctyl Acetate	1.55e-11	e1	2	CH ₃ CH ₂ CH(CH ₃ )CH ₂ CH ₂ CH(CH ₂ CH ₃ )CH ₂ CH ₂ OC(O)CH ₃
4,7-Dimethylnonyl Acetate	1.51e-11	e1	2	CH ₃ CH ₂ CH(CH ₃ )CH ₂ CH ₂ CH(CH ₃ )CH ₂ CH ₂ CH ₂ OC(O)CH ₃
methyl dodecanoate {methyl	1.33e-11	e1	2	CH ₃ CH ₂
laurate}				
2,3,5,7-Tetramethyloctyl	1.68e-11	e1	2	CH ₃ C(O)OCH ₂ CH(CH ₃ )CH(CH ₃ )CH ₂ CH(CH ₃ )CH ₂ CH(CH ₃ )C
Acetate				H ₃
3,5,7-Trimethylnonyl Acetate	1.68e-11	e1	2	CH ₃ CH ₂ CH(CH ₃ )CH ₂ CH(CH ₃ )CH ₂ CH(CH ₃ )CH ₂ CH ₂ OC(O)C
				H ₃

Compound	kOH [a k(300)	ı] Ref	Mec [b]	Structure [c]
	к(300)	Kei	[U]	
3,6,8-Trimethylnonyl Acetate	1.65e-11	el	2	CH ₃ C(O)OCH ₂ CH ₂ CH(CH ₃ )CH ₂ CH ₂ CH(CH ₃ )CH ₂ CH(CH ₃ )C H ₃
2,4,6,8-Tetramethylnonyl Acetate	1.82e-11	el	2	CH ₃ C(O)OCH ₂ CH(CH ₃ )CH ₂ CH(CH ₃ )CH ₂ CH(CH ₃ )CH ₂ CH(C H ₃ )CH ₃
3-Ethyl-6,7-Dimethylnonyl Acetate	1.86e-11	el	2	CH ₃ CH ₂ CH(CH ₂ CH ₂ OC(O)CH ₃ )CH ₂ CH ₂ CH(CH ₃ )CH(CH ₃ )C H ₂ CH ₃
4,7,9-Trimethyldecyl Acetate	1.79e-11	el	2	CH ₃ C(O)OCH ₂ CH ₂ CH ₂ CH(CH ₃ )CH ₂ CH ₂ CH(CH ₃ )CH ₂ CH(CH ₃ )CH ₂ CH(CH ₃ )CH ₂ CH(CH ₃ )CH ₃
methyl myristate {methyl tetradecanoate}	1.61e-11	el	2	CH ₃ CH ₂
2,3,5,6,8-Pentaamethylnonyl Acetate	1.99e-11	el	2	CH ₃ C(O)OCH ₂ CH(CH ₃ )CH(CH ₃ )CH ₂ CH(CH ₃ )CH(CH ₃ )CH ₂ C H(CH ₃ )CH ₃
3,5,7,9-Tetramethyldecyl Acetate	1.96e-11	el	2	$H(CH_3)CH_3$ $CH_3C(O)OCH_2CH_2CH(CH_3)CH_2CH(CH_3)CH_2CH(CH_3)CH_2C$ $H(CH_3)CH_3$
5-Ethyl-3,6,8-Trimethylnonyl Acetate	2.00e-11	el	2	H(CH ₃ )CH ₃ CH ₃ CH ₂ CH(CH ₂ CH(CH ₃ )CH ₂ CH ₂ OC(O)CH ₃ )CH(CH ₃ )CH ₂ C H(CH ₃ )CH ₃
Dimethyl Carbonate	3.30e-13	11	2	CH ₃ OC(O)OCH ₃
Propylene Carbonate	6.90e-13	24	2	CH ₃ CH*CH ₂ OC(O)O*
Methyl Lactate	2.76e-12	25	2	CH ₃ OC(O)CH(CH ₃ )OH
2-Methoxyethyl Acetate	1.26e-11	e1	2	CH ₃ C(O)OCH ₂ CH ₂ OCH ₃
Ethyl Lactate	3.91e-12	25	2	CH ₃ CH ₂ OC(O)CH(CH ₃ )OH
Methyl Isopropyl Carbonate	2.55e-12	26	2	CH ₃ OC(O)OCH(CH ₃ )CH ₃
1-Methoxy-2-Propyl Acetate	1.44e-11	7	2	CH ₃ C(O)OCH(CH ₃ )CH ₂ OCH ₃
2-Ethoxyethyl Acetate	1.94e-11	e1	2	CH ₃ CH ₂ OCH ₂ CH ₂ OC(0)CH ₃
2-Methyoxy-1-propyl Acetate	2.30e-11	e1	2	$CH_3C(O)OCH_2CH(CH_3)OCH_3$
methoxypropanol acetate	1.40e-11	e1	2	CH ₃ C(O)OCH ₂ CH ₂ CH ₂ OCH ₃
Dimethyl Succinate	1.50e-12	27	2	$CH_3OC(O)CH_2CH_2C(O)OCH_3$
Ethylene Glycol Diacetate	3.78e-12	e1	2	$CH_3C(O)OCH_2CH_2OC(O)CH_3$
Diisopropyl Carbonate	6.88e-12	e1	2	CH ₃ CH(CH ₃ )OC(O)OCH(CH ₃ )CH ₃
1,2-Propylene glycol diacetate	5.91e-12	e1	2	CH ₃ C(O)OCH ₂ CH(CH ₃ )OC(O)CH ₃
Dimethyl Glutarate	3.50e-12	27	2	$CH_3OC(O)CH_2CH_2CH_2C(O)OCH_3$
2-Butoxyethyl Acetate	2.38e-11	e1	2	CH ₃ CH ₂ CH ₂ CH ₂ OCH ₂ CH ₂ OC(O)CH ₃
Dimethyl Adipate	8.80e-12	27	2	CH ₃ OC(O)CH ₂ CH ₂ CH ₂ CH ₂ C(O)OCH ₃
2-(2-Ethoxyethoxy) ethyl acetate	3.86e-11	e1	2	CH ₃ CH ₂ OCH ₂ CH ₂ OCH ₂ CH ₂ OC(O)CH ₃
Dipropylene glycol n-propyl ether isomer #1	5.86e-11	e1	2	CH ₃ CH ₂ CH ₂ OCH ₂ CH(CH ₃ )OCH ₂ CH(CH ₃ )OH
Dipropylene glycol methyl ether acetate isomer #1	4.42e-11	el	2	CH ₃ C(O)OCH(CH ₃ )CH ₂ OCH(CH ₃ )CH ₂ OCH ₃
Dipropylene glycol methyl ether acetate isomer #2	4.42e-11	el	2	CH ₃ C(O)OCH(CH ₃ )CH ₂ OCH ₂ CH(CH ₃ )OCH ₃
glyceryl triacetate 2-(2-Butoxyethoxy) ethyl	8.49e-12 4.29e-11	el el	2 2	
acetate 1-Hydroxy-2,2,4-	1.29e-11	e1	2	CH ₃ CH ₂ CH ₂ CH ₂ OCH ₂ CH ₂ OCH ₂ CH ₂ OCH ₂ OCH ₂ OCH ₃ CH ₃ CH(CH ₃ )C(O)OCH(CH(CH ₃ )CH ₃ )C(CH ₃ )(CH ₃ )CH ₂ OH
Trimethylpentyl-3-Isobutyrate 3-Hydroxy-2,2,4-	1.62e-11	e1	2	$CH_3CH(CH_3)C(O)OCH_2C(CH_3)(CH_3)CH(OH)CH(CH_3)CH_3$
Trimethylpentyl-1-Isobutyrate				
Dimethyl Sebacate	9.69e-12	el	2	CH ₃ OC(O)CH ₂ CH ₂
diisopropyl adipate	1.04e-11	e1	2 2	CH ₃ CH(CH ₃ )OC(O)CH ₂ CH ₂ CH ₂ CH ₂ C(O)OCH(CH ₃ )CH ₃ CH ₂ *CH ₂ O*
Ethylene Oxide Propylene Oxide	7.60e-14 5.20e-13		2	
r topytelle Oxide	5.200-15	20	2	

Compound	kOH [a k(300)	] Ref	Mec	Structure [c]
	к(300)	iter	נטן	
1,2-Epoxybutane	1.91e-12	28	2	CH ₃ CH ₂ CH*CH ₂ O*
formic acid	4.50e-13	29	1	
acetic acid	7.26e-13	29	1	
Glycolic Acid	3.08e-12	e1	2	HOCH ₂ C(O)OH
Acrylic Acid	2.85e-11	e1	2	$CH_2 = CHC(O)OH$
Methacrylic Acid	5.24e-11	e1	2	$CH_2=C(CH_3)C(O)OH$
isobutyric acid	2.62e-12	e1	2	CH ₃ CH(CH ₃ )C(O)OH
butanoic acid	4.77e-12	e1	2	CH ₃ CH ₂ CH ₂ C(O)OH
malic acid	2.28e-11	e1	2	HOC(O)CH ₂ CH(OH)C(O)OH
3-Methylbutanoic acid	8.81e-12	e1	2	$CH_3CH(CH_3)CH_2C(O)OH$
adipic acid	1.09e-11	e1	2	HOC(O)CH ₂ CH ₂ CH ₂ CH ₂ C(O)OH
2-Ethyl Hexanoic Acid	1.33e-11	e1	2	CH ₃ CH ₂ CH ₂ CH ₂ CH(CH ₂ CH ₃ )C(O)OH
Methyl Acrylate	2.87e-11	e1	2	CH ₂ =CHC(O)OCH ₃
Vinyl Acetate	3.16e-11	e1	2	$CH_2 = CHOC(O)CH_3$
2-Methyl-3-Butene-2Ol	6.26e-11	30	2	CH ₂ =CHC(CH ₃ )(CH ₃ )OH
Ethyl Acrylate	3.01e-11	e1	2	$CH_2 = CHC(O)OCH_2CH_3$
Methyl Methacrylate	5.25e-11	e1	2	$CH_2 = C(CH_3)C(O)OCH_3$
Ethyl Methacrylate	5.39e-11	e1	2	$CH_2 = C(CH_3)C(O)OCH_2CH_3$
hydroxypropyl acrylate	3.59e-11	e1	2	CH ₂ =CHC(O)OCH ₂ CH ₂ CH ₂ OH
n-butyl acrylate	3.30e-11	e1	2	CH ₂ =CHC(O)OCH ₂ CH ₂ CH ₂ CH ₃
isobutyl acrylate	3.30e-11	e1	2	CH ₂ =CHC(O)OCH ₂ CH(CH ₃ )CH ₃
Butyl Methacrylate	5.68e-11	e1	2	$CH_2 = C(CH_3)C(O)OCH_2CH_2CH_2CH_3$
Isobutyl Methacrylate	5.68e-11	e1	2	$CH_2 = C(CH_3)C(O)OCH_2CH(CH_3)CH_3$
a-terpineol	9.51e-11	e1	2	$CH_3C^*=CHCH_2CH(CH_2CH_2^*)C(CH_3)(CH_3)OH$
2-Ethyl-Hexyl Acrylate	3.94e-11	e1	2	CH ₂ =CHC(O)OCH ₂ CH(CH ₂ CH ₃ )CH ₂ CH ₂ CH ₂ CH ₂ CH ₃
Furan	4.02e-11	5	7	
2-methyl furan	6.19e-11	31	7	
3-methyl furan	9.35e-11	32	7	
2,5-dimethyl furan	1.32e-10	31	7	
Benzyl alcohol	2.29e-11	33	7	
formaldehyde	8.47e-12	1	1	
acetaldehyde	1.49e-11	1	1	
propionaldehyde	1.97e-11	1	1	
2-Methylpropanal	2.68e-11	1	2	CH ₃ CH(CH ₃ )CHO
Butanal	2.35e-11	1	2	CH ₃ CH ₂ CH ₂ CHO
2,2-Dimethylpropanal	2.78e-11	1	2	CH ₃ C(CH ₃ )(CH ₃ )CHO
(pivaldehyde)		-	-	
3-Methylbutanal	2.70e-11	1	2	CH ₃ CH(CH ₃ )CH ₂ CHO
(Isovaleraldehyde)		-	-	5 (- 5) - 2
Pentanal (Valeraldehyde)	2.78e-11	1	2	CH ₃ CH ₂ CH ₂ CH ₂ CHO
Glutaraldehyde	4.16e-11	el	2	HCOCH ₂ CH ₂ CH ₂ CHO
Hexanal	3.00e-11	1	2	CH ₃ CH ₂ CH ₂ CH ₂ CH ₂ CHO
Heptanal	3.00e-11	1	2	CH ₃ CH ₂ CH ₂ CH ₂ CH ₂ CH ₂ CHO
2-methyl-hexanal	2.54e-11	el	2	CH ₃ CH ₂
Octanal	2.71e-11	el	2	CH ₃ CH ₂ CH ₂ CH ₂ CH ₂ CH ₂ CH ₂ CHO
glyoxal	1.10e-11	1	1	- ,
methyl glyoxal	1.50e-11	1	1	
Acrolein	1.99e-11	20	8	CH ₂ =CHCHO
Crotonaldehyde	3.64e-11	20 34	8	CH ₃ CH=CHCHO
~ · · · · · · · · · · · · · · · · · · ·		1		
methacrolein	7 X4e_11			
methacrolein Hydroxy Methacrolein	2.84e-11 4.30e-11	1 e8	1 8	CH ₂ =C(CHO)CH ₂ OH

Compound	kOH [a	l]	Med	^c Structure [c]
1 	k(300)	Ref	[b]	
acetone	1.91e-13	1	1	
Cyclobutanone	8.70e-13	1	8	$CH_2*CH_2C(O)CH_2*$
methyl ethyl ketone	1.20e-12	1	1	
Cyclopentanone	2.90e-12	1	8	$CH_2*CH_2CH_2C(O)CH_2*$
2-Pentanone	4.40e-12	1	8	$CH_3CH_2CH_2C(O)CH_3$
3-Pentanone	2.00e-12	1	8	$CH_3CH_2C(O)CH_2CH_3$
Methyl Isopropyl Ketone	3.01e-12	1	8	$CH_3C(O)CH(CH_3)CH_3$
2,4-pentanedione	7.41e-13	e1	8	$CH_3C(O)CH_2C(O)CH_3$
Cyclohexanone	6.40e-12	1	9	$CH_2*CH_2CH_2C(O)CH_2CH_2*$
4-Methyl-2-Pentanone	1.27e-11	1	8	$CH_3C(O)CH_2CH(CH_3)CH_3$
Methyl n-Butyl Ketone	9.10e-12	1	8	$CH_3CH_2CH_2CH_2C(O)CH_3$
Methyl t-Butyl Ketone	1.20e-12	1	8	$CH_3C(O)C(CH_3)(CH_3)CH_3$
2-Heptanone	1.10e-11	1	8	$CH_3CH_2CH_2CH_2CH_2C(O)CH_3$
2-Methyl-3-Hexanone	7.21e-12	e1	8	CH ₃ CH ₂ CH ₂ C(O)CH(CH ₃ )CH ₃
Di-Isopropyl Ketone	5.00e-12	1	8	$CH_3CH(CH_3)C(O)CH(CH_3)CH_3$
5-Methyl-2-Hexanone	1.16e-11	1	8	CH ₃ C(O)CH ₂ CH ₂ CH(CH ₃ )CH ₃
3-Methyl-2-Hexanone	8.23e-12	e1	8	$CH_3CH_2CH_2CH(CH_3)C(O)CH_3$
2Octanone	1.10e-11	1	8	CH ₃ CH ₂ CH ₂ CH ₂ CH ₂ CH ₂ C(O)CH ₃
2-propyl cyclohexanone	1.70e-11	e1	9	CH ₃ CH ₂ CH ₂ CH [*] CH ₂ CH ₂ C(O)CH ₂ CH ₂ *
4-propyl cyclohexanone	1.92e-11	e1	9	CH ₃ CH ₂ CO*
2-Nonanone	1.20e-11	1	9	CH ₃ CH ₂ CH ₂ CH ₂ CH ₂ CH ₂ CH ₂ C(O)CH ₃
Di-isobutyl ketone (2,6-	2.60e-11	1	9	CH ₃ CH(CH ₃ )CH ₂ C(O)CH ₂ CH(CH ₃ )CH ₃
dimethyl-4-heptanone)				
Camphor	4.60e-12	e1	9	CH ₃ C*1(CH ₃ )CH*2CH ₂ CH ₂ C*1(CH ₃ )C(O)CH ₂ *2
2-Decanone	1.30e-11	1	9	CH ₃ CH ₂ C(O)CH ₃
2,6,8-trimethyl-4-nonanone;	2.31e-11	e1	9	CH ₃ CH(CH ₃ )CH ₂ C(O)CH ₂ CH(CH ₃ )CH ₂ CH(CH ₃ )CH ₃
Isobutyl heptyl ketone				
Biacetyl	~0		1	
methylvinyl ketone	1.99e-11	1	1	
1-nonene-4-one	4.04e-11	e1	9	CH ₂ =CHCH ₂ C(O)CH ₂ CH ₂ CH ₂ CH ₂ CH ₂ CH ₃
Hydroxy Acetone	3.02e-12	10	8	$CH_3C(O)CH_2OH$
dihydroxyacetone	6.01e-12	e1	9	HOCH ₂ C(O)CH ₂ OH
Methoxy Acetone	6.77e-12	10	8	$CH_3C(O)CH_2OCH_3$
Diacetone Alcohol	1.49e-12	e1	9	$CH_3C(O)CH_2C(CH_3)(CH_3)OH$
o-Cresol	4.03e-11	5	1	
Methoxybenzene; Anisole	1.73e-11	32	7	
2-Phenoxyethanol; Ethylene	2.99e-11	e9	7	
glycol phenyl ether				
Phthalic Anhydride	4.00e-12	e10	7	
1,2-Diacetyl benzene	4.00e-12	35	7	
Diethyl Phthalate	5.67e-12	e11	7	
Dibutyl phthalate	8.59e-12	e11	7	
Nitrobenzene	1.41e-13	5	7	
m-Nitrotoluene	1.24e-12	5	7	
Para Toluene Isocyanate	5.90e-12	36	6	
2,4-Toluene Diisocyanate	7.40e-12	37	6	
Methylene Diphenylene	1.18e-11	e12	6	
Diisocyanate				
Methyl nitrite	1.20e-13	20	4	
Acrylonitrile	4.90e-12	39	4	
N-Methyl-2-Pyrrolidone	2.15e-11	24	4	
Methyl Chloride	4.48e-14	6	3	CH ₃ Cl
J			-	

	kOH [a	a]	Mer	
Compound	k(300)	Ref	[h]	Structure [c]
	K(300)	Rei	[0]	
Dichloromethane	1.45e-13	20	3	ClCH ₂ Cl
Methyl Bromide	4.12e-14	20	10	2
Chloroform	1.06e-13	$\frac{1}{20}$	3	ClCH(Cl)Cl
Ethyl Chloride	4.18e-13	6	3	CH ₃ CH ₂ Cl
1,1-Dichloroethane	2.60e-13	20	3	CH ₃ CH(Cl)Cl
1,2-Dichloroethane	2.53e-13	6	3	CICH ₂ CH ₂ Cl
Ethyl Bromide	3.08e-13	20	10	2 - 2 -
1,1,1-Trichloroethane	1.24e-14	20	3	CH ₃ C(Cl)(Cl)Cl
1,1,2-Trichloroethane	2.00e-13	6	3	ClCH ₂ CH(Cl)Cl
1,2-Dibromoethane	2.27e-13	6	10	- ( )
1,2-Dichloropropane	4.50e-13	e1	3	CH ₃ CH(Cl)CH ₂ Cl
n-Propyl Bromide	1.18e-12	40	10	
1-Chlorobutane	2.19e-12	e1	3	CH ₃ CH ₂ CH ₂ CH ₂ Cl
n-Butyl Bromide	2.46e-12	40	10	
Vinyl Chloride	6.90e-12	6	3	CH ₂ =CHCl
1,1-Dichloroethene	5.79e-11	e1	3	$CH_2 = C(Cl)Cl$
Trans 1,2-Dichloroethene	2.32e-12	6	3	CICH=CH^Cl
Trichloroethylene	2.34e-12	6	3	ClCH=C(Cl)Cl
Perchloroethylene	1.71e-13	6	3	ClC(Cl)=C(Cl)Cl
3Chloropropene	3.20e-11	e1	3	CH ₂ =CHCH ₂ Cl
trans-1,3-dichloropropene	1.44e-11	41	3	Cl^CH=CH^CH ₂ Cl
cis-1,3-dichloropropene	8.45e-12	41	3	Cl^CH=CHvCH ₂ Cl
2-(Cl-methyl)3Cl-Propene	3.16e-11	2	3	$CH_2 = C(CH_2Cl)CH_2Cl$
Monochlorobenzene	7.70e-13	20	7	
p-Dichlorobenzene	5.55e-13		7	
Hexafluorobenzene	1.74e-13	6	7	
Benzotrifluoride	4.60e-13	42	7	
p-Trifluoromethyl-Cl-Benzene		42	7	
Chloroacetaldehyde	3.10e-12		1	
Chloropicrin	~0	•	4	
Hexamethyldisiloxane	1.38e-12	20	11	
Hydroxymethyldisiloxane	1.89e-12	20	11	
D4 Cyclosiloxane	1.00e-12	20	11	
D5 Cyclosiloxane	1.55e-12	20	11	
Carbon disulfide	2.76e-12	43	4	
Methyl isothiocyanate	1.72e-12	44	4	
Dimethyl Sulfoxide	6.20e-11 2.12e-11	20	4	
Ethyl di-n-Propyl-	2.12e-11	45	4	
Thiolcarbamate Molinate	2.42e-11	o1 <i>1</i>	Л	
Molinate Pebulate			4	
thiobencarb	2.26e-11		4	
PROD2 Species #1	1.87e-11 9.63e-12	el4	4 8	CH ₃ C(O)CH ₂ CH ₂ CH ₂ OH
PROD2 Species #1 PROD2 Species #2	9.03e-12 1.45e-11	el	8 8	$CH_3C(O)CH_2CH_2CH_2OH$ $CH_3C(O)CH_2CH(CH_3)CH_2OH$
PROD2 Species #2 PROD2 Species #3	1.43e-11 1.52e-11	el	8 8	$CH_3C(O)CH_2CH(CH_3)CH_2OH$ $CH_3CH_2C(O)CH_2CH_2CH(CH_3)OH$
PROD2 Species #4	1.32e-11 1.83e-11	e1	8 8	$CH_3CH_2C(O)CH_2CH_2CH(CH_3)OH$ $CH_3CH_2C(O)CH_2CH_2CH(OH)CH_2CH_3$
PROD2 Species #5	1.83e-11 1.97e-11	el	8 8	$CH_3CH_2CH_2CH(OH)CH_2CH_2CH_3$ $CH_3CH_2CH_2CH(OH)CH_2CH_2C(O)CH_2CH_3$
RNO3 Species #1	1.60e-12	e1	8	$CH_3CH_2CH(CH_3)ONO_2$
RNO3 Species #1 RNO3 Species #2	1.00e-12 1.15e-11	e1	8	$CH_3CH_2CH_1(CH_3)ONO_2$ $CH_3CH(OH)CH_2CH_2CH_2ONO_2$
RNO3 Species #2 RNO3 Species #3	4.70e-12	e1	8	$CH_3CH_2CH_2CH_2CH_2ONO_2$ $CH_3CH_2CH(CH_3)CH(CH_3)ONO_2$
RNO3 Species #4	9.89e-12	e1	8	CH ₃ CH ₂ CH ₂ CH ₂ CH ₂ CH ₂ CH(ONO ₂ )CH ₂ OH
RNO3 Species #5	5.64e-12		8	$CH_3CH_2C(CH_3)(ONO_2)CH_2CH(CH_3)CH_3$
	5.0 ft 12	01	0	

Compou	nd	kOH [a] k(300)		Mec b] Structure [c]
RNO3 S	pecies #6	9.87e-12	e1 8	8 CH ₃ CH ₂ CH(ONO ₂ )CH ₂ CH ₃
[a] Rat	e constant for reacti	on with OH rad	icals at	at $300^{\circ}$ K in units of cm ³ molec ⁻¹ s ⁻¹ . See the complete mechanism
listi	ng in the electronic	version of the r	eport fo	for the temperature dependences, where available. Footnotes for
mea	sured rate constants	are as follows:	-	
1	As recommended of	or tabulated by A	Atkinso	son and Arey (2003)
2	Atkinson (1997) R			
3	Carter et al (2000a)			
4			led by (	Calvert et al (2000). Temperature dependence estimated from
				to yield the recommended 298K rate constant, based on data for
				bendence data are available.
5	As recommended of			
6				by Atkinson (1994)
7	Carter et al (2000b			
8	Aschmann and Atk			
9	Bethel et al, (2001)			
	Dagaut et al (1989)			
			arious r	measurements tabulated by Sidebottom et al (1997).
	Wallington et al (1			
	Bennett and Kerr (	/		
	Wallington et al (1			
			1995) a	and Aschmann and Atkinson (1998)
				ed. Value of Hartmann et al (1986) is not consistent with chamber
-	data (Carter et al, 1			
17			(1988a)	a), Stemmler et al (1996) and Aschmann and Atkinson (1998).
	Carter et al (1993).			
	Wallington et al (1)			
			nded b	by Atkinson (1989). Recommendation not changed in evaluation
	updates.			
21	Wyatt et al. (1999)			
22	Wallington et al (2	001)		
23	Smith et al (1992).	Average of val	lues rel	elative to propane and n-butane
24	Carter et al (1996b	).		
25	Atkinson and Carte	er (1995).		
26	Carter et al (2000c)	)		
27	Carter et al (1997c)	).		
28	Wallington et al (1	988c).		
29	IUPAC (2006) Rec	ommendation		
30	Rudich et al (1995)	, as recommend	led by .	Atkinson (personal communication, 2000). Good agreement with
	data of Ferronato e	t al (1998).		
31	Bierbach et al (199	2)		
	Atkinson et al (198			
			Cited re	reference not available).
	Atkinson et al (198	3).		
	Wang et al (2006).			
	Carter et al (1999a)			
	Becker et al (1988)			
	Average of values			
39	Harris et al (1981). pressures, and extra			sure dependent and was measured at lower than atmospheric
			spheri	
40	Donaghy et al. (199	23)		

- 42 Atkinson et al (1985).
- 43 Mechanism is complex and depends on pressure, temperature, and O2 content. Rate constant given is for 1 atm air and 298oK only, and derived from the IUPAC (2006) rate constants recommended for CS2 and HOCS2 (the species assumed to be initially formed in the reaction). See Carter and Malkina (2007).
- 44 Rate constant from Carter and Malkina (2007).
- 45 Rate constant from Carter and Malkina (2007). This is somewhat higher than the value determined by Kwok et al (1992), but is used as the basis for evaluating the mechanism against chamber data.

Footnotes for estimated rate constants are as follows:

- e1 Estimated using the group-additivity estimation assignments implemented in the current mechanism generation system. See Carter (2000a) and Table 3.
- e2 Assumed to have the same rate constant as the cis isomer.
- e3 Rate constant estimated using rate constant for ring addition for toluene, derived based on the observed benzaldehyde + belzyl nitrate yields, and estimated rate constants for abstraction reactions for additions at various positions of the molecules of the mixture of alkylbenzenes used to represent those with this carbon number. Partial rate constant for reaction at the -CH₂- group next to the aromatic derived from the rate constant for ethylbenzene and the ring addition rate constant for toluene. Partial rate constants for reactions at other positions based on standard structure-reactivity methods used in the mechanism generation system. (Carter, 2000a). The compounds used to represent the lumped monoalkylbenzenes are given with the aromatics mechanism documentation.
- e4 Rate constant estimated using the estimated rate constants for ring addition for the xylene isomers, derived based on the observed tolualdenyde yields and estimated nitrate yields, and based on estimated rate constants for abstraction reactions for additions at various positions of the molecules of the mixture of alkylbenzenes used to represent those with this carbon number. Separate ring addition estimates are made for o-, m-, and p-configurations. Partial rate constant for reaction at the -CH2- or -CH- groups next to the aromatic derived from the rate constants for ethylbenzene or isopropylbenzene, respectively and the ring addition rate constant for toluene. Partial rate constants for reactions at other positions based on standard structure-reactivity methods used in the mechanism generation system. (Carter, 2000a). The compounds used to represent the lumped dialkylbenzenes are given in Table 10.
- e5 Rate constant estimated using the estimated rate constants for ring addition for the trimethylbenzene isomers, derived based on the observed aromatic aldehyde yields and estimated nitrate yields, and based on estimated rate constants for abstraction reactions for additions at various positions of the molecules of the mixture of alkylbenzenes used to represent those with this carbon number. Separate estimates are made for 1,2,3 (3CnnBEN3), 1,3,4 (4CnnBEN3) and 1,3,5 (5CnnBEN3) substituent configurations, based on the trimethylbenzenes. (Aromatic aldehyde yields for 1,2,3-trimethylbenzene are not available. The ring addition rate constant for this compound is estimated to be the same as that for 1,2,4-trimethylbenzene.) Partial rate constant for reaction at the -CH2- or -CH- groups next to the aromatic derived from the rate constants for ethylbenzene or isopropylbenzene, respectively, and the ring addition rate constant for toluene. Partial rate constants for reactions at other positions based on standard structure-reactivity methods used in the mechanism generation system (Carter, 2000a). The compounds used to represent the lumped trialkylbenzenes are given in rate given in Table 10.
- e6 Average of rate constants for 1-methyl and 2-methyl naphthalenes
- e7 Estimated to have a similar rate constant as 2-butyne, on the basis of the fact that the rate constant for 1,3butadiene is similar to that for the 2-butenes. This estimate is highly uncertain.
- e8 Rate constant estimated by Carter and Atkinson (1996).
- e9 Rate constant for reaction at the aromatic ring assumed to be the same as that for anisole. Rate constant for reaction at the anisole aromatic ring estimated from the total OH rate constant and the rate constant for reaction at methoxy group estimated using the structure-reactivity estimation methods used in the mechanism generation system (Carter, 2000). Rate constants for reactions at other positions in this molecule also estimated using the structure-reactivity estimation methods used in the mechanism generation system (Carter, 2000).
- e10 Estimated to have the same rate constant as 1,2-diacetyl pthallate on the basis of similar substitution around the aromatic ring, and the expectation that for both compound the reaction would be primarily at the aromatic ring.

- e11 Rate constant for reaction at the aromatic ring assumed to be the same as measured for 1,2-diacetyl phthalate. Rate constant for reaction at groups off the aromatic ring estimated using the group-additivity methods incorporated in the mechanism generation system (Carter, 2000).
- e12 Estimated to have a rate constant that it twice that of pare-toluene isocyanate, based on the structure of the molecule (Carter et al, 1999a).
- e13 Average of values for o-, m- and p- isomers tabulated by Atkinson (1989).
- e14 Rate constant as estimated by Carter and Malkina (2007).
- [b] Codes for types of mechanisms that were derived are as follows. See the complete mechanism listing Table B-2 of this report for the mechanisms.
  - 1 Reactions in the base mechanism or the base chlorine mechanism. See Table A-2 or Table A-5 for documentation.
  - 2 Mechanism derived using the mechanism generation system. Rate constants and branching ratios may have been assigned based on available data or estimates for individual cases. See documentation of the mechanism generation system. In most cases these mechanisms should be the same as or similar to those in SAPRC-99.
  - 3 Mechanism derived using the mechanism generation system using enhanced capabilities and additional assignments that were developed for this project. Rate constants and branching ratios may have been assigned based on available data or estimates for individual cases. See documentation of the mechanism generation system. Note that these mechanisms could not be generated using the SAPRC-99 version of the mechanism generation system.
  - 4 The mechanism for this compound was derived based on considerations specific to the particular compound. See Table 15 in the section on "miscellaneous assigned mechanisms" for further information.
  - 5 The mechanisms for alkylbenzenes were derived as discussed in the documentation of the updated aromatics mechanism. The general ring opening mechanism is as shown on Figure 2.
  - 6 The mechanism for this aromatic compound is a simplified and parameterized representation that was either adjusted to fit chamber data or was derived based on mechanism(s) adjusted to fit chamber data. See Table 14 in the section on non-alkylbenzene aromatics for further information.
  - 7 The mechanism assigned for this aromatic compound is as described in the aromatics mechanism documentation section for non-alkylbenzene aromatics. See Table 14 for further information.
  - 8 Portions of the mechanism for this photoreactive compound were derived using the mechanism generation system, with appropriate assignments for rate constants and branching ratios as applicable. The photolysis reactions were estimated, with absorption cross sections and quantum yields derived as indicated on Table A-3. Mechanism derived using the mechanism generation system. Rate constants and branching ratios may have been assigned based on available data or estimates for individual cases. See documentation of the mechanism generation system. This higher ketone was assumed to be non-photoreactive based on trends in quantum yields that fit the chamber data for 2-pentanone, methyl isopropyl ketone, and 2-heptanone.
  - 10 The mechanism for this bromine-containing compound was derived based on that estimated for using the mechanism generation system for the corresponding chlorine-containing compound, but using the appropriate rate constant for the individual compound. See the documentation of the mechanism generation system for methods used to generate mechanisms for halogenated compounds.
  - 11 The mechanism for this non-aromatic compound is a simplified and parameterized representation that was either adjusted to fit chamber data or was derived based on mechanism(s) adjusted to fit chamber data. See Table 15 for in the section on "miscellaneous assigned mechanisms" for further information.
- [c] Structures used when deriving the mechanism using the mechanism generation system. If no structure is given then the mechanism generation system was not used to derive the mechanisms. "*", "*1", "*2" indicate join points for cyclic or bicyclic compounds. "^" and "v" are used to indicate cis/trans isomerization for alkenes (cis/trans isomerization for cyclic compounds isn't recognized by the system). "#" indicates a triple bond.

Compound	Rate constants at $300^{\circ}$ K (cm ³ molec ⁻¹ s ⁻¹ ) [a] O ₃ NO ₃ O ³ P						
	O ₃		NO ₃				
Propene	1.05e-17	1	9.73e-15	1	4.01e-12	2	
1-Butene	9.08e-18	1	1.38e-14	1	4.17e-12	2	
1-Pentene	1.10e-17	1	1.50e-14	1	4.69e-12	2	
3-Methyl-1-Butene	9.87e-18	3	1.39e-14	e1	4.19e-12	2	
1-Hexene	1.17e-17	1	1.80e-14	1	5.03e-12	2	
3,3-Dimethyl-1-Butene	4.08e-18	3	1.38e-14	e1	4.80e-12	2	
3-Methyl-1-Pentene	3.97e-18	3	1.39e-14	e1	5.60e-12	e1	
4-Methyl-1-Pentene	1.04e-17	3	1.39e-14	el	5.60e-12	e1	
1-Heptene	1.21e-17	1	2.00e-14	1	8.70e-12	e1	
3,4-dimethyl-1-pentene	1.01e-17	e1	1.40e-14	e1	5.60e-12	e1	
3-methyl-1-hexene	1.01e-17	el	1.40e-14	e1	5.60e-12	el	
1-Octene	1.45e-17	3	1.39e-14	e1	5.60e-12	el	
2,4,4-trimethyl-1-pentene	1.18e-17	e1	3.32e-13	e1	1.73e-11	e1	
1-Nonene	1.01e-17	e1	1.39e-14	e1	5.60e-12	e1	
1-Decene	9.68e-18	3	1.40e-14	e1	5.60e-12	el	
1-Undecene	1.01e-17	e1	1.40e-14	e1	5.60e-12	e1	
1-Dodecene	1.01e-17	e1	1.40e-14	e1	5.60e-12	e1	
1-Tridecene	1.01e-17	e1	1.41e-14	e1	5.60e-12	e1	
1-Tetradecene	1.01e-17	e1	1.41e-14	e1	5.60e-12	e1	
Isobutene	1.17e-17	1	3.44e-13	1	1.68e-11	2	
2-Methyl-1-Butene	1.48e-17	1	3.32e-13	e1	1.80e-11	2	
2,3-Dimethyl-1-Butene	1.04e-17	4	3.32e-13	e1	1.73e-11	e1	
2-Ethyl-1-Butene	1.35e-17	4	4.52e-13	1	1.73e-11	e1	
2-Methyl-1-Pentene	1.66e-17	4	3.32e-13	e1	2.03e-11	el	
2,4-dimethyl-1-pentene	1.18e-17	e1	3.32e-13	e1	1.73e-11	el	
2,3-dimethyl-1-pentene	1.18e-17	e1	3.32e-13	e1	1.73e-11	e1	
3,3-dimethyl-1-pentene	1.01e-17	e1	1.38e-14	e1	5.60e-12	e1	
2-methyl-1-hexene	1.18e-17	e1	3.32e-13	e1	1.73e-11	e1	
2,3,3-trimethyl-1-Butene	8.09e-18	4	3.32e-13	e1	1.73e-11	e1	
3-Methyl-2-Isopropyl-1-Butene	3.45e-18	5	3.32e-13	e1	1.73e-11	e1	
4,4-dimethyl-1-pentene	1.01e-17	e1	1.39e-14	e1	5.60e-12	e1	
cis-2-Butene	1.28e-16	1	3.52e-13	1	1.75e-11	2	
trans-2-Butene	1.95e-16	1	3.93e-13	1	1.99e-11	2	
2-Methyl-2-Butene	4.11e-16	1	9.37e-12	1	5.08e-11	2	
cis-2-Pentene	1.31e-16	1	3.70e-13	e1	1.70e-11	2	
trans-2-Pentene	1.63e-16	1	3.70e-13	e1	2.10e-11	2	
3-methyl-trans-2-pentene	3.48e-16	e1	9.37e-12	e1	3.71e-11	e1	
2,3-Dimethyl-2-Butene	1.14e-15	1	5.72e-11	1	7.64e-11	2	
2-Methyl-2-Pentene	3.48e-16	e1	9.37e-12	e1	3.86e-11	e1	
Cis-2-Hexene	1.08e-16	1	3.70e-13	e1	2.05e-11	e1	
Cis-3-Hexene	1.43e-16	6	3.70e-13	e1	2.05e-11	e1	
Cis-3-Methyl-2-Pentene	4.58e-16	7	9.37e-12	e1	3.71e-11	e1	
Trans 3-Methyl-2-Pentene	5.69e-16	7	9.37e-12	e1	3.71e-11	e1	
Trans 4-Methyl-2-Pentene	1.15e-16	e1	3.70e-13	e1	1.84e-11	e1	
Trans-2-Hexene	1.57e-16	1	3.70e-13	e1	2.05e-11	e1	
Trans-3-Hexene	1.64e-16	8	3.70e-13	e1	2.05e-11	el	
4,4-dimethyl-cis-2-pentene	1.15e-16	e1	3.70e-13	e1	1.55e-11	el	
2,4-dimethyl-2-pentene	3.48e-16	e1	9.37e-12	e1	3.71e-11	e1	
2-methyl-2-hexene	3.48e-16	e1	9.37e-12	e1	3.71e-11	e1	

Table B-5.Listing of compounds for which mechanisms have been derived. 2. Rate constants for<br/>reactions with  $O_3$ ,  $NO_3$ , and  $O^3P$  at  $300^{\circ}K$ , where applicable.

Tabl	e B-5	(continued)	1

Compound	Rate constants at 300°K (cm ³ molec ⁻¹ s ⁻¹ ) [a] O ₃ NO ₃ O ³ P							
3-ethyl-2-pentene	3.48e-16	el	9.37e-12	e1	3.71e-11	e1		
3-methyl-trans-3-hexene	3.48e-16	e1	9.37e-12	e1	3.71e-11	e1		
cis-2-heptene	1.15e-16	e1	3.70e-13	e1	2.05e-11	e1		
2-Methyl-trans-3-Hexene	1.15e-16	e1	3.70e-13	e1	2.05e-11	e1		
3-methyl-cis-3-hexene	3.48e-16	e1	9.37e-12	e1	3.71e-11	e1		
3,4-dimethyl-cis-2-pentene	3.48e-16	e1	9.37e-12	e1	3.71e-11	e1		
2,3-Dimethyl-2-Pentene	6.74e-16	e1	5.72e-11	e1	5.07e-11	e1		
Cis-3-Heptene	1.15e-16	e1	3.70e-13	e1	2.05e-11	e1		
Trans 4,4-dimethyl-2-Pentene	1.15e-16	e1	3.70e-13	e1	1.57e-11	e1		
Trans-2-Heptene	1.15e-16	e1	3.70e-13	e1	2.34e-11	e1		
Trans-3-Heptene	1.15e-16	e1	3.70e-13	e1	2.05e-11	e1		
trans-2-octene	1.15e-16	e1	3.70e-13	e1	2.05e-11	e1		
2-Methyl-2-heptene	3.48e-16	e1	9.37e-12	e1	3.71e-11	e1		
Cis-4-Octene	9.22e-17	6	3.70e-13	e1	2.05e-11	e1		
Trans 2,2-Dimethyl 3-Hexene	4.34e-17	9	3.70e-13	e1	2.05e-11	e1		
Trans 2,5-Dimethyl 3-Hexene	4.24e-17	9	3.70e-13	e1	2.05e-11	e1		
Trans-3-Octene	1.15e-16	e1	3.70e-13	e1	2.05e-11	e1		
Trans-4-Octene	1.34e-16	8	3.70e-13	e1	2.40e-11	e1		
2,4,4-trimethyl-2-Pentene	1.44e-16	10	9.37e-12	e1	3.71e-11	e1		
Trans-4-Nonene	1.15e-16	e1	3.70e-13	e1	2.05e-11	e1		
3,4-Diethyl-2-Hexene	4.28e-18	7	9.37e-12	e1	3.71e-11	e1		
Cis-5-Decene	1.13e-16	6	3.70e-13	e1	2.05e-11	e1		
Trans-4-Decene	1.15e-16	e1	3.70e-13	e1	2.05e-11	e1		
Trans-5-Undecene	1.15e-16	e1	3.70e-13	e1	2.05e-11	e1		
Trans-5-Dodecene	1.15e-16	e1	3.70e-13	e1	2.05e-11	e1		
Trans-5-Tridecene	1.15e-16	e1	3.70e-13	e1	2.05e-11	e1		
Trans-5-Tetradecene	1.15e-16	e1	3.70e-13	e1	2.05e-11	e1		
Trans-5-Pentadecene	1.15e-16	e1	3.70e-13	e1	2.05e-11	e1		
Cyclopentene	5.61e-16	1	4.20e-13	1	2.10e-11	2		
3-methylcyclopentene	1.15e-16	e1	3.70e-13	e1	2.05e-11	e1		
1-Methyl cyclopentene	6.81e-16	10	9.37e-12	e1	3.71e-11	e1		
Cyclohexene	8.30e-17	1	5.10e-13	1	2.00e-11	2		
1-Methyl Cyclohexene	1.64e-16	1	1.00e-11	1	9.00e-11	11		
4-Methyl Cyclohexene	9.04e-17	1	3.70e-13	e1	2.05e-11	e1		
1,2-Dimethyl Cyclohexene	2.11e-16	12	5.72e-11	e1	5.29e-11	e1		
1.3-Butadiene	6.64e-18	1	1.00e-13	1	1.98e-11	2		
Trans 1,3-Pentadiene	1.33e-17	e2	5.69e-13	e1	4.76e-11	e3		
1,4-Pentadiene	1.51e-17	3	2.76e-14	e1	1.41e-11	e3		
Isoprene	1.34e-17	1	6.81e-13	1	3.50e-11	2		
Trans 1,4-Hexadiene	1.69e-16	e4	3.84e-13	el	3.91e-11	e3		
3-Carene	3.76e-17	13	9.10e-12	1	3.20e-11	2		
a-Pinene	8.55e-17	1	6.09e-12	1	3.20e-11	2		
b-Pinene	1.57e-17	1	2.51e-12	1	2.70e-11	2		
d-Limonene	2.17e-16	1	1.22e-11	1	7.20e-11	2		
Sabinene	8.40e-17	13	1.00e-11	1	6.27e-11	e3		
Styrene	1.76e-17	3	1.50e-11	1	1.75e-11	e5		
b-Methyl Styrene	3.25e-16	e6	3.92e-13	e7	1.62e-11	e3		
Acetylene	1.16e-20	14	5.720-15	07	1.020-11	05		
1,3-butadiyne	1.100-20	17	1.00e-15	e7				
Acrylic Acid	1.01e-17	el	2.76e-18	e1	4.60e-12	e1		
Methacrylic Acid	1.18e-17	el	2.70e-18 6.71e-17	el	1.42e-11	e1 e1		
wiedlact yne werd	1.100-1/	UI	0./10-1/	UI	1.726-11	U		

Table B-5 (	continued)
-------------	------------

Compound	Rate	consta	nts at 300°K	(cm ³ mc		
Compound	O ₃		NO ₃		O ³ P	
Methyl Acrylate	1.01e-17	e1	2.76e-18	e1	4.60e-12	e1
Vinyl Acetate	1.01e-17	e1	1.38e-14	e1	5.60e-12	e1
2-Methyl-3-Butene-2-ol	9.68e-18	15	1.21e-14	16	2.01e-11	e1
Ethyl Acrylate	1.01e-17	e1	3.70e-18	el	4.60e-12	e1
Methyl Methacrylate	1.18e-17	e1	6.71e-17	e1	1.42e-11	e1
Ethyl Methacrylate	1.18e-17	e1	6.80e-17	e1	1.42e-11	e1
hydroxypropyl acrylate	1.01e-17	e1	2.96e-17	e1	4.60e-12	e1
n-butyl acrylate	1.01e-17	e1	5.06e-17	e1	4.60e-12	e1
isobutyl acrylate	1.01e-17	e1	1.14e-16	e1	4.60e-12	e1
Butyl Methacrylate	1.18e-17	e1	1.15e-16	e1	1.42e-11	e1
Isobutyl Methacrylate	1.18e-17	e1	1.79e-16	e1	1.42e-11	e1
a-terpineol	3.48e-16	e1	9.37e-12	e1	3.71e-11	e1
2-Ethyl-Hexyl Acrylate	1.01e-17	e1	2.95e-16	e1	4.60e-12	e1
2-Methylpropanal			1.15e-14	1		
Butanal			1.15e-14	1		
2,2-Dimethylpropanal (pivaldehyde)			2.40e-14	1		
3-Methylbutanal (Isovaleraldehyde)			1.90e-14	1		
Pentanal (Valeraldehyde)			1.50e-14	1		
Glutaraldehyde			7.63e-15	e1		
Hexanal			1.60e-14	1		
Heptanal			1.90e-14	1		
2-methyl-hexanal			3.90e-15	e1		
Octanal			1.70e-14	1		
Glyoxal			1.02e-15	e8		
Methyl Glyoxal			2.53e-15	e8		
Acrolein	3.07e-19	17	1.18e-15	18	2.37e-12	e1
Crotonaldehyde	1.58e-18	19	5.12e-15	20	7.29e-12	e1
Methacrolein	1.28e-18	1	3.54e-15	1	6.34e-12	e8
Hydroxy Methacrolein	1.28e-18	e9	3.40e-15	e10	9.95e-12	e1
Benzaldehyde			2.73e-15	21		
Methylvinyl ketone	5.36e-18	1			4.32e-12	e8
o-Cresol			1.40e-11	2		
N-Methyl-2-Pyrrolidone			1.26e-13	22		
Trichloroethylene			2.99e-16	18	4.37e-14	e1
trans-1,3-dichloropropene	7.12e-19	23	9.13e-17	e11	1.30e-12	e12
cis-1,3-dichloropropene	1.60e-19	24	5.57e-18	e11	4.79e-13	e12
2-(Cl-methyl)-3-Cl-Propene	4.14e-19	25	1.00e-15	e13	5.60e-12	e1
Dimethyl Sulfoxide			3.00e-13	26		
EPTC (S-Ethyl Dipropylthiocarbamate)			9.20e-15	27		
Molinate			9.20e-15	e14		
Pebulate			9.20e-15	e14		
Thiobencarb			9.20e-15	e14		

[a] See the complete mechanism listing in the electronic version of the report for the temperature dependences, where available. Footnotes for measured rate constants are as follows:

1 As recommended or tabulated by Atkinson and Arey (2003)

2 As recommended or tabulated by Calvert et al (2002)

3 Rate constant at 298K as recommended or tabulated by Atkinson and Arey (2003). Temperature dependence estimated by assuming that the A factor is the same as that for 1 butene.

4 Rate constant at 298K as recommended or tabulated by Atkinson and Arey (2003). Temperature dependence estimated by assuming that the A factor is the same as that for 2 methyl-1-butene.

- 5 T=298K rate constant recommended by Atkinson (1997). Temperature dependence estimated by assuming the A factor is the same as for isobutene.
- 6 Rate constant at 298K as recommended or tabulated by Atkinson and Arey (2003). Temperature dependence estimated by assuming that the A factor is the same as that for cis-2-butene.
- 7 Rate constant at 298K as recommended by Atkinson (1997). Temperature dependence estimated by assuming that the A factor is the same as that for 2-methyl-1-butene.
- 8 Rate constant at 298K as recommended or tabulated by Atkinson and Arey (2003). Temperature dependence estimated by assuming that the A factor is the same as that for trans-2-butene.
- 9 Rate constant at 298K as recommended by Atkinson (1997). Temperature dependence estimated by assuming that the A factor is the same as that for trans-2-butene.
- 10 Rate constant at 298K as recommended or tabulated by Atkinson and Arey (2003). Temperature dependence estimated by assuming that the A factor is the same as that for 2-methyl-2-butene.
- 11 Atkinson (1997) Recommendation
- 12 Rate constant at 298K as recommended by Atkinson (1997). Temperature dependence estimated by assuming that the A factor is the same as that for 2,3-dimethyl-2-butene.
- 13 Rate constant at 298K as recommended or tabulated by Atkinson and Arey (2003). Temperature dependence estimated by assuming that the A factor is the same as that for alpha-pinene.
- 14 Rate constant at 298K recommended by IUPAC (2005). A factor estimated to be approximately 2 times that for ethene, as assumed by Carter (2000a).
- 15 Rate constant at 298K is average of 291K rate constant of Grosjean and Grosjean (1994) and the 298K rate constant of Fantechi et al (1998). Temperature dependence estimated by assuming that the A factor is the same as that for 1-butene
- 16 Rate expression of Rudich et al (1996), as recommended by Atkinson (private communication, 2000). Reasonable agreement with data of Fantechi et al (1998).
- 17 Rate constant at 298K recommended by Atkinson (1994). Temperature dependence estimated by assuming that the A factor is the same as that for methacrolein.
- 18 Rate constant relative to ethene from Atkinson et al (1987). Placed on an absolute basis using 300K rate constant for ethene recommended by Atkinson and Arey (2003).
- 19 Sato et al (2004b).
- 20 Rate constant relative to propene from Atkinson et al (1987). Placed on an absolute basis using 300K rate constant for propene recommended by Atkinson and Arey (2003).
- 21 The T=298K rate constant recommended by Atkinson (1994). Temperature dependence estimated by assuming the reaction has the same A factor as the reaction of NO3 with acetaldehyde. This gives the same 298K rate constant but a slightly different temperature dependence than used in SAPRC-99.
- 22 Rate constant from Carter et al (1996b).
- 23 Rate constant at 298K from Tuazon et al (1984). Temperature dependence estimated by assuming that the A factor is the same as that for trans-2-butene.
- 24 Rate constant at 298K from Tuazon et al (1984). Temperature dependence estimated by assuming that the A factor is the same as that for cis-2-butene.
- 25 Rate constant at 298K from Atkinson and Carter (1984). Temperature dependence estimated by assuming that the A factor is the same as that for isobutene.
- 26 Rate constant is geometric mean of measurements of Barnes et al (1989) and Falbe-Hansen et al (2000), as used by Carter et al (2000).
- 27 Rate constant from Kwok et al (1992)
- Footnotes for estimated rate constants are as follows:
- e1 Estimated using the group-additivity estimation assignments implemented in the current mechanism generation system. See Carter (2000a).
- e2 Rate constant unknown. Roughly estimate that it is similar to that for isoprene
- e3 Estimated from correlation between measured OH and O3P rate constants (with ethene, allene, and some other outliers excluded) at 300K.
- e4 Estimated as the sum of the 300K rate constants for 1-hexene and trans-2-hexene.
- e5 Assumed to have the same rate constant as cis-2-butene on the basis of their having similar OH radical rate constants.

- e6 Estimated from the 300K styrene, propene, and trans-2-butene rate constants by assuming that the styrene/b-methylstyrene ratio is the same as the ratio for propene to trans-2-butene.
- e7 Estimated from the correlation between OH and NO3 rate constants, using the assigned 300K OH rate constant for this compound.
- e8 Estimated value used in SAPRC-99 mechanism. See base mechanism listing and Carter (2000a).
- e9 Estimated to have the same rate constant and kinetic parameters as methacrolein, as assumed by Carter and Atkinson (1996).
- e10 Rate constant assumed to be the same as for methacrolein (Carter and Atkinson, 1996)
- e11 Estimated by Carter and Malkina (2007) based on correlation between O3 and NO3 rate constants.
- e12 Estimated by Carter and Malkina (2007) based on correlation between O3 and NO3 rate constants.
- e13 This rate constant estimated by Atkinson (private communication, 1997) based on the rate constant for NO3 + Allyl chloride (Atkinson, 1991)
- e14 Estimated by Carter and Malkina (2007) to have the same rate constant as EPTC.

.Compound	Phot.	Data [a]		Mechanism
2-Methylpropanal	C2CHO		e1	2MEC3AL + HV = HO2 + #.96 RO2C + #.04 RO2XC + #.04 zRNO3 + CO + #.96 xHO2 + #.96 xACET + yROOH + #12 XC
Butanal	С2СНО		el	
2,2-Dimethylpropanal (pivaldehyde)	C2CHO		el	22DMC3AL + HV = HO2 + #.961 RO2C + #.039 RO2XC + #.039 zRNO3 + CO + #.961 xTBUO + yR6OOH + #079 XC
3-Methylbutanal (Isovaleraldehyde)	C2CHO		e1	3MC4RCHO + HV = HO2 + #1.294 RO2C + #.053 RO2XC + #.053 zRNO3 + CO + #.947 xHO2 + #.348 xHCHO + #.613 xRCHO + #.334 xACET + yR6OOH + #.492 XC
Pentanal (Valeraldehyde)	С2СНО		e1	1C5RCHO + HV = HO2 + #1.686 RO2C + #.069 RO2XC + #.069 zRNO3 + CO + #.931 xHO2 + #.931 xRCHO + yR6OOH + #.792 XC
Glutaraldehyde	C2CHO		e1	GLTRALD + HV = HO2 + #.961 RO2C + #.039 RO2XC + #.039 zRNO3 + CO + #.961 xRCO3 + yR6OOH + #.882 XC
Hexanal	C2CHO		el	#.059 ZRNO5 + CO + #.961 XRCO5 + 9R60OH + #.882 XC 1C6RCHO + HV = HO2 + #1.809 RO2C + #.126 RO2XC + #.126 ZRNO3 + CO + #.874 xHO2 + #.874 xRCHO + yR60OH + #1.623 XC
Heptanal	C2CHO		e1	1C7RCHO + HV = HO2 + #1.717 RO2C + #.186 RO2XC + #.186 zRNO3 + CO + #.814 xHO2 + #.814 xRCHO + yR6OOH + #2.443 XC
2-methyl-hexanal	C2CHO		e1	2MEXAL + HV = HO2 + #1.608 RO2C + #.237 RO2XC + #.237 zRNO3 + CO + #.763 xHO2 + #.763 xPROD2 + yR6OOH
Octanal	C2CHO		e1	1C8RCHO + HV = HO2 + #1.613 RO2C + #.252 RO2XC + #.252 zRNO3 + CO + #.748 xHO2 + #.748 xRCHO + yR6OOH + #3.244 XC
Acrolein	MACR-06		e2	ACROLEIN + HV = #.178 OH + #1.066 HO2 + #.234 MEO2 + #.33 MACO3 + #1.188 CO + #.102 CO2 + #.34 HCHO + #.05 CCOOH + #284 XC
Crotonaldehyde	MACR-06		e2	CROTALD + HV = #2 HO2 + #2 CO + CCHO
Hydroxy Methacrolein 2-Pentanone	MACR-06 MEK-06	0.1		HOMACR + HV = HO2 + RCO3 + CO + HCHO + #-1 XC MPK + HV = MECO3 + #.98 RO2C + #.02 RO2XC + #.02 zRNO3 + #.98 xHO2 + #.98 xRCHO + yR6OOH + #06 XC
3-Pentanone	MEK-06	0.1	e3	DEK + HV = RCO3 + RO2C + xHO2 + xCCHO + yR6OOH
Methyl Isopropyl Ketone	MEK-06	0.1		MIPRK + HV = MECO3 + #.96 RO2C + #.04 RO2XC + #.04 zRNO3 + #.96 xHO2 + #.96 xACET + yR6OOH + #12 XC
2,4-pentanedione	MEK-06	0.1	e3	24C5-K + HV = MECO3 + RO2C + xMECO3 + xHCHO + yR6OOH
4-Methyl-2-Pentanone	MEK-06	0.02	e3	MIBK + HV = MECO3 + #1.294 RO2C + #.053 RO2XC + #.053 zRNO3 + #.947 xHO2 + #.348 xHCHO + #.613 xRCHO + #.334 xACET + yR6OOH + #.492 XC
Methyl n-Butyl Ketone	MEK-06	0.02	e3	MNBK + HV = MECO3 + #1.686 RO2C + #.069 RO2XC + #.069 zRNO3 + #.931 xHO2 + #.931 xRCHO + yR6OOH + #.792 XC
Methyl t-Butyl Ketone	MEK-06	0.02	e3	MTBK + HV = MECO3 + #.961 RO2C + #.039 RO2XC + #.039 zRNO3 + #.961 xTBUO + yR6OOH + #079 XC
2-Heptanone	MEK-06	0.004	e3	C7-KET-2 + HV = MECO3 + #1.809 RO2C + #.126 RO2XC + #.126 zRNO3 + #.874 xHO2 + #.874 xRCHO + yR6OOH + #1.623 XC

Table B-6.Listing of compounds for which mechanisms have been derived. 3. Absorption cross<br/>sections, quantum yields, and mechanisms for photolysis reactions, where applicable.

Table B-6 (continued)

2-Methyl-3-Hexanone	MEK-06	0.004	e3	2M-3-HXO + HV = RCO3 + #.98 RO2C + #.02 RO2XC + #.02
Di Jaannanul Katana	MEK-06	0.004	~?	zRNO3 + #.98 xHO2 + #.98 xRCHO + yR6OOH + #.94 XC DIPK + HV = RCO3 + #.96 RO2C + #.04 RO2XC + #.04
Di-Isopropyl Ketone	WIEK-00	0.004	63	zRNO3 + #.96 xHO2 + #.96 xACET + yR6OOH + #.88 XC
5-Methyl-2-Hexanone	MEK-06	0.004	e3	•
				#.119 zRNO3 + #.881 xHO2 + #.881 xRCHO + yR6OOH +
				#1.642 XC
3-Methyl-2-Hexanone	MEK-06	0.004	e3	3M2HXO + HV = MECO3 + #1.612 RO2C + #.165 RO2XC +
				#.165 zRNO3 + #.835 xHO2 + #.029 xCCHO + #.029 xRCHO +
• • •		0.0001	•	#.107 xMEK + #.699 xPROD2 + yR60OH + #758 XC
2-Octanone	MEK-06	0.0001	e3	C8-KET-2 + HV = MECO3 + #1.717 RO2C + #.186 RO2XC + #186 CO2KC + #18
				#.186 zRNO3 + #.814 xHO2 + #.814 xRCHO + yR6OOH + #2.443 XC
Hydroxy Acetone	MEK-06	0.175	e3	HOACET + HV = HO2 + MECO3 + HCHO
Methoxy Acetone	MEK-06	0.1		MEOACET + HV = MECO3 + RO2C + xHO2 + #.079 xHCHO
Wethony Meetone	WILK 00	0.1	05	+ yROOH + #1.921 XC
Methyl Nitrite	CONO		1	ME-NITRT + HV = HCHO + HO2 + NO
Chloropicrin	CLPICERI	0.87	2	CCL3NO2 + HV = NO2 + RO2C + xCL + XC
Carbon Disulfide	CS2	0.012	3	CS2 + HV = SO2 + O3P + XC
Methyl Isothiocyanate	MITC		4	MITC + HV = XC + SO2 + #2 O3P
PROD2 Species #1	MEK-06	0.02	e3	PROD2-1 + HV = MECO3 + #1.013 RO2C + xHO2 + #.033
•				xHCHO + #.002 xCCHO + #.987 xRCHO + yR6OOH
PROD2 Species #2	MEK-06	0.004	e3	PROD2-2 + HV = MECO3 + #1.697 RO2C + #.051 RO2XC +
				#.051 zRNO3 + #.949 xHO2 + #1.484 xHCHO + #.736 xCCHO
				+ #.213 xRCHO + yR6OOH + #.1 XC
PROD2 Species #3	MEK-06	0.0001	e3	PROD2-3 + HV = RCO3 + #1.715 RO2C + #.07 RO2XC + #.07
DDOD2 Sussian #4	MEV 06	0.0001	-2	zRNO3 + #.93 xHO2 + #.93 xRCHO + yR6OOH + #.789 XC PROD2-4 + HV = RCO3 + #1.809 RO2C + #.126 RO2XC +
PROD2 Species #4	MEK-06	0.0001	es	#.126 zRNO3 + #.874 xHO2 + #.077 xCCHO + #.874 xRCHO +
				yR6OOH + #1.469 XC
PROD2 Species #5	MEK-06	0.0001	e3	PROD2-5 + HV = RCO3 + #1.717 RO2C + #.186 RO2XC +
species		0.0001	•••	#.186 zRNO3 + #.814 xHO2 + #.898 xRCHO + yR6OOH +
				#2.193 XC
RNO3 Species #1	IC3ONO2		e4	RNO3-1 + HV = NO2 + #.606 HO2 + #.394 RO2C + #.394
				CCHO + #.606 MEK + #.394 xHO2 + #.394 xCCHO + #.394
				yROOH
RNO3 Species #2	IC3ONO2			RNO3-2 + HV = NO2 + HO2 + PROD2 + #-1 XC
RNO3 Species #3	IC3ONO2		e4	RNO3-3 + HV = NO2 + #.016 HO2 + #1.226 RO2C + #.081
				RO2XC + #.081 zRNO3 + #.89 CCHO + #.016 PROD2 + #.904
				xHO2 + #.645 xCCHO + #.495 xMEK + #.085 xPROD2 + #.984 yR6OOH + #143 XC
RNO3 Species #4	IC3ONO2		<u>0</u> /	RNO3-4 + HV = NO2 + #.441 HO2 + #.483 RO2C + #.075
$R105$ Species $\pi$ 4	10501102		04	RO2XC + #.075 ZRNO3 + #.441 HCHO + #.441 RCHO + #.483 RO2C + #.075 ZRNO3 + #.441 HCHO + #.441 RCHO + #.483 RO2C + #.075 ZRNO3 + #.441 HCHO + #.441 RCHO + #.483 RO2C + #.075 ZRNO3 + #.441 HCHO + #.441 RCHO + #.483 RO2C + #.075 ZRNO3 + #.441 HCHO + #.441 RCHO + #.483 RO2C + #.075 ZRNO3 + #.441 HCHO + #.441 RCHO + #.483 RO2C + #.075 ZRNO3 + #.441 HCHO + #.441 RCHO + #.483 RO2C + #.075 ZRNO3 + #.441 RCHO + #.441 RCHO + #.441 RCHO + #.483 RO2C + #.075 ZRNO3 + #.441 RCHO + #.441 RCHO + #.483 RO2C + #.075 ZRNO3 + #.441 RCHO + #.441 RCHO + #.483 RO2C + #.075 ZRNO3 + #.441 RCHO + #.441 RCHO + #.483 RO2C + #.075 ZRNO3 + #.441 RCHO + #.441 RCHO + #.483 RO2C + #.075 RO2
				xHO2 + #.483 xPROD2 + #.559 yR6OOH + #1.882 XC
RNO3 Species #5	IC3ONO2		e4	RNO3-5 + HV = NO2 + #1.422 RO2C + #.215 RO2XC + #.215
1				zRNO3 + #.137 MEK + #.124 PROD2 + #.785 xHO2 + #.367
				xHCHO + #.341 xCCHO + #.379 xRCHO + #.046 xACET +
				#.236 xPROD2 + yR6OOH + #1.678 XC
RNO3 Species #6	IC3ONO2		e4	RNO3-6 + HV = NO2 + #.802 RO2C + #.24 RO2XC + #.24
				zRNO3 + #.76 xHO2 + #.76 xPROD2 + yR6OOH + #4 XC

[a] The first column gives the photolysis set name that refers to the set of absorption cross sections and (in some cases) quantum yields. The second column gives the overall quantum yield, if quantum yields are not given in

the photolysis set. If blank, the quantum yields in the photolysis set or unit quantum yields are assumed. The third column gives the footnote for the measured or estimated absorption cross sections and quantum yields. Footnotes for measured data are as follows. In all these cases, the absorption cross sections are given in Table B-8.

- 1 Absorption cross sections from Calvert and Pitts (1966). Unit quantum yields assumed.
- 2 Absorption cross sections and quantum yields from Carter et al (1997b).
- 3 Absorption cross sections from current IUPAC (2006) recommendation. Quantum yield is IUPAC (2006) upper limit recommendation, but chamber data are best fit is this upper limit is used. See Carter and Malkina (2007).
- 4 Based on data from Alvarez (1993) and Alvarez and Moore (1994).

Footnotes for estimated absorption cross sections and quantum yields are as follows. In all these cases, the photolysis sets are associated with the base mechanism, and the corresponding absorption cross sections and quantum yields are given in Table A-3 in Appendix A. See footnotes to Table A-2 for the documentation for the values used.

- e1 Assumed to have the same photolysis rate as propionaldehyde (model species RCHO).
- e2 Assumed to have the same photolysis rate as methacrolein (model species MACR)
- e3 Assumed to have the same absorption cross sections of methyl ethyl ketone, but with overall quantum yields depending on the carbon number, based on quantum yields that give the best simulations of the chamber data for methyl ethyl ketone, methyl propyl ketone, methyl isopropyl ketone, and 2-heptanol. Based on these data, overall quantum yields for simple ketones with carbon numbers of 4, 5, 6, 8, and ≥8 are assumed to be 0.174, 0.1, 0.02, 0.004, and ~0, respectively. For oxygenated ketones such ashydroxyacetone or the PROD2 species, the effective carbon number is the sum of the carbons + OH groups. For the purpose of computing an average quantum yield and a photolysis mechanism for PROD2, quantum yields of 0.0001 were used for PROD2 species with 8 or more carbons + OH groups. This was necessary in order for the mechanisms for these species to be generated.
- e4 Assumed to have the same photolysis rate as isopropyl nitrate, as used in the base mechanism for RNO3.

Compound	Rate cons	t. [a]	Mechanism [b]
n-Butane	2.05e-10	1	N-C4 + CL = HCL + #1.418 RO2C + #.077 RO2XC + #.077 zRNO3 + #.923 xHO2 + #.481 xCCHO + #.313 xRCHO + #.37 xMEK + yROOH + #.16 XC
n-Pentane	2.80e-10	2	N-C5 + CL = HCL + #1.577 RO2C + #.143 RO2XC + #.143 zRNO3 + #.857 xHO2 + #.105 xCCHO + #.328 xRCHO + #.177 xMEK + #.352 xPROD2 + yR6OOH + #.127 XC
n-Hexane	3.40e-10	2	N-C6 + CL = HCL + #1.591 RO2C + #.22 RO2XC + #.22 zRNO3 + #.78 xHO2 + #.009 xCCHO + #.215 xRCHO + #.585 xPROD2 + yR6OOH + #.51 XC
n-Heptane	3.90e-10	2	N-C7 + CL = HCL + #1.519 RO2C + #.29 RO2XC + #.29 zRNO3 + #.71 xHO2 + #.143 xRCHO + #.575 xPROD2 + yR6OOH + #1.386 XC
n-Octane	4.60e-10	2	N-C8 + CL = HCL + #1.449 RO2C + #.352 RO2XC + #.352 zRNO3 + #.648 xHO2 + #.088 xRCHO + #.561 xPROD2 + yR6OOH + #2.263 XC
n-Nonane	4.80e-10	2	N-C9 + CL = HCL + #1.393 RO2C + #.398 RO2XC + #.398 zRNO3 + #.602 xHO2 + #.068 xRCHO + #.535 xPROD2 + yR6OOH + #3.203 XC
n-Decane	5.50e-10	2	N-C10 + CL = HCL + #1.355 RO2C + #.428 RO2XC + #.428 zRNO3 + #.572 xHO2 + #.057 xRCHO + #.515 xPROD2 + yR6OOH + #4.17 XC
n-Undecane	6.27e-10	el	N-C11 + CL = HCL + #1.331 RO2C + #.448 RO2XC + #.448 zRNO3 + #.552 xHO2 + #.049 xRCHO + #.503 xPROD2 + yR6OOH + #5.147 XC
n-Dodecane	6.89e-10	el	N-C12 + CL = HCL + #1.315 RO2C + #.46 RO2XC + #.46 zRNO3 + #.54 xHO2 + #.044 xRCHO + #.497 xPROD2 + yR6OOH + #6.131 XC
n-Tridecane	7.51e-10	e1	N-C13 + CL = HCL + #1.305 RO2C + #.467 RO2XC + #.467 zRNO3 + #.533 xHO2 + #.039 xRCHO + #.494 xPROD2 + yR6OOH + #7.118 XC
Isobutane	1.43e-10	2	2-ME-C3 + CL = HCL + #1.19 RO2C + #.049 RO2XC + #.049 zRNO3 + #.651 xHO2 + #.3 xTBUO + #.239 xHCHO + #.422 xRCHO + #.23 xACET + yROOH + #.314 XC
Isopentane	2.20e-10	2	2-ME-C4 + CL = HCL + #1.734 RO2C + #.123 RO2XC + #.123 zRNO3 + #.869 xHO2 + #.008 xMEO2 + #.044 xHCHO + #.482 xCCHO + #.381 xRCHO + #.439 xACET + #.042 xMEK + yR6OOH + #.623 XC
2,2-Dimethyl Butane	1.96e-10	e1	22-DM-C4 + CL = HCL + #2.068 RO2C + #.167 RO2XC + #.167 zRNO3 + #.549 xHO2 + #.016 xMEO2 + #.268 xTBUO + #.409 xHCHO + #.638 xCCHO + #.185 xRCHO + #.363 xACET + #.016 xMEK + yR6OOH + #.513 XC
2,3-Dimethyl Butane	2.30e-10	2	23-DM-C4 + CL = HCL + #1.733 RO2C + #.164 RO2XC + #.164 zRNO3 + #.836 xHO2 + #.047 xHCHO + #.039 xCCHO + #.456 xRCHO + #.734 xACET + #.001 xMEK + yR6OOH + #1.315 XC
2-Methyl Pentane	2.90e-10	2	2-ME-C5 + CL = HCL + #1.661 RO2C + #.193 RO2XC + #.193 zRNO3 + #.807 xHO2 + #.001 xHCHO + #.004 xCCHO + #.625 xRCHO + #.234 xACET + #.006 xMEK + #.183 xPROD2 + yR6OOH + #1.139 XC
3-Methylpentane	2.80e-10	2	3-ME-C5 + CL = HCL + #1.832 RO2C + #.191 RO2XC + #.191 zRNO3 + #.809 xHO2 + #.019 xHCHO + #.784 xCCHO + #.282 xRCHO + #.344 xMEK + #.047 xPROD2 + yR6OOH + #.762 XC
2,3-Dimethyl Pentane	2.79e-10	e1	23-DM-C5 + CL = HCL + #1.846 RO2C + #.253 RO2XC + #.253 zRNO3 + #.747 xHO2 + #.038 xHCHO + #.415 xCCHO + #.313 xRCHO + #.41 xACET + #.203 xMEK + #.047 xPROD2 + yR6OOH + #1.351 XC
2,4-Dimethyl Pentane	2.90e-10	2	24-DM-C5 + CL = HCL + #1.857 RO2C + #.234 RO2XC + #.234 zRNO3 + #.766 xHO2 + #.213 xHCHO + #.009 xCCHO + #.661 xRCHO + #.23 xACET + #.008 xMEK + #.082 xPROD2 + yR6OOH + #2.163 XC

Table B-7.Listing of compounds for which mechanisms have been derived. 4. Rate constants and<br/>mechanisms for reactions with chlorine atoms, where used.

Table B-7 (continued)

Compound	Rate cons	t. [a]	Mechanism [b]
2-Methyl Hexane	3.50e-10	2	2-ME-C6 + CL = HCL + #1.585 RO2C + #.267 RO2XC + #.267 zRNO3 + #.733 xHO2 + #.008 xHCHO + #.019 xCCHO + #.362 xRCHO + #.121 xACET + #.378 xPROD2 + yR6OOH + #1.633 XC
3-Methyl Hexane	3.30e-10	e1	3-ME-C6 + CL = HCL + #1.67 RO2C + #.269 RO2XC + #.269 zRNO3 + #.731 xHO2 + #.005 xHCHO + #.171 xCCHO + #.433 xRCHO + #.133 xMEK + #.289 xPROD2 + yR6OOH + #1.479 XC
2,4-Dimethyl Hexane	3.41e-10	e1	24-DM-C6 + CL = HCL + #1.752 RO2C + #.34 RO2XC + #.34 zRNO3 + #.66 xHO2 + #.103 xHCHO + #.212 xCCHO + #.427 xRCHO + #.055 xACET + #.065 xMEK + #.227 xPROD2 + yR6OOH + #2.365 XC
2-Methyl Heptane	3.91e-10	e1	2-ME-C7 + CL = HCL + #1.489 RO2C + #.338 RO2XC + #.338 zRNO3 + #.662 xHO2 + #.006 xHCHO + #.01 xCCHO + #.229 xRCHO + #.021 xACET + #.45 xPROD2 + yR6OOH + #2.494 XC
4-Methyl Heptane	3.92e-10	e1	4-ME-C7 + CL = HCL + #1.542 RO2C + #.338 RO2XC + #.338 zRNO3 + #.662 xHO2 + #.002 xHCHO + #.004 xCCHO + #.326 xRCHO + #.041 xMEK + #.411 xPROD2 + yR6OOH + #2.353 XC
2,4-Dimethyl Heptane	4.03e-10	e1	24-DM-C7 + CL = HCL + #1.588 RO2C + #.396 RO2XC + #.396 zRNO3 + #.604 xHO2 + #.071 xHCHO + #.007 xCCHO + #.387 xRCHO + #.019 xACET + #.014 xMEK + #.339 xPROD2 + yR6OOH + #3.226 XC
2-Methyl Octane	4.53e-10	e1	2-ME-C8 + CL = HCL + #1.447 RO2C + #.4 RO2XC + #.4 zRNO3 + #.6 xHO2 + #.001 xHCHO + #.136 xRCHO + #.013 xACET + #.469 xPROD2 + yR6OOH + #3.336 XC
4-Methyl Octane	4.54e-10	e1	4-ME-C8 + CL = HCL + #1.472 RO2C + #.395 RO2XC + #.395 zRNO3 + #.605 xHO2 + #.001 xHCHO + #.012 xCCHO + #.188 xRCHO + #.004 xMEK + #.482 xPROD2 + yR6OOH + #3.132 XC
2,6-Dimethyl Octane	4.64e-10	e1	26DM-C8 + CL = HCL + #1.507 RO2C + #.429 RO2XC + #.429 zRNO3 + #.571 xHO2 + #.001 xHCHO + #.071 xCCHO + #.262 xRCHO + #.054 xACET + #.036 xMEK + #.318 xPROD2 + yR6OOH + #4.283 XC
2-Methyl Nonane	5.14e-10	e1	2-ME-C9 + CL = HCL + #1.399 RO2C + #.435 RO2XC + #.435 zRNO3 + #.565 xHO2 + #.106 xRCHO + #.012 xACET + #.46 xPROD2 + yR6OOH + #4.279 XC
4-Methyl Nonane	5.15e-10	e1	4-ME-C9 + CL = HCL + #1.418 RO2C + #.429 RO2XC + #.429 zRNO3 + #.571 xHO2 + #.001 xHCHO + #.007 xCCHO + #.161 xRCHO + #.002 xMEK + #.466 xPROD2 + yR6OOH + #4.121 XC
2,6-Dimethyl Nonane	5.26e-10	e1	26DM-C9 + CL = HCL + #1.455 RO2C + #.458 RO2XC + #.458 zRNO3 + #.542 xHO2 + #.001 xHCHO + #.001 xCCHO + #.219 xRCHO + #.049 xACET + #.003 xMEK + #.371 xPROD2 + yR6OOH + #5.21 XC
3-Methyl Decane	5.77e-10	e1	3-ME-C10 + CL = HCL + #1.391 RO2C + #.458 RO2XC + #.458 zRNO3 + #.542 xHO2 + #.001 xHCHO + #.032 xCCHO + #.096 xRCHO + #.01 xMEK + #.449 xPROD2 + yR6OOH + #5.166 XC
4-Methyl Decane	5.77e-10	e1	4-ME-C10 + CL = HCL + #1.396 RO2C + #.458 RO2XC + #.458 zRNO3 + #.542 xHO2 + #.001 xHCHO + #.001 xCCHO + #.118 xRCHO + #.002 xMEK + #.462 xPROD2 + yR6OOH + #5.118 XC
3,6-Dimethyl Decane	5.89e-10	e1	36DM-C10 + CL = HCL + #1.46 RO2C + #.482 RO2XC + #.482 zRNO3 + #.518 xHO2 + #.001 xHCHO + #.056 xCCHO + #.165 xRCHO + #.029 xMEK + #.406 xPROD2 + yR6OOH + #5.955 XC
3-Methyl Undecane	6.39e-10	e1	3-ME-C11 + CL = HCL + #1.367 RO2C + #.469 RO2XC + #.469 zRNO3 + #.531 xHO2 + #.001 xHCHO + #.029 xCCHO + #.084 xRCHO + #.009 xMEK + #.449 xPROD2 + yR6OOH + #6.146 XC
5-Methyl Undecane	6.39e-10	e1	5-ME-C11 + CL = HCL + #1.366 RO2C + #.469 RO2XC + #.469 zRNO3 + #.531 xHO2 + #.003 xCCHO + #.098 xRCHO + #.464 xPROD2 + yR6OOH + #6.098 XC

Table B-7 (continued)

Compound	Rate cons	st. [a]	Mechanism [b]
3,6-Dimethyl Undecane	6.51e-10	el	36DM-C11 + CL = HCL + #1.428 RO2C + #.488 RO2XC + #.488 zRNO3 + #.512 xHO2 + #.001 xHCHO + #.046 xCCHO + #.152 xRCHO + #.023 xMEK + #.406 xPROD2 + yR6OOH + #6.993 XC
3-Methyl Dodecane	7.01e-10	e1	3-ME-C12 + CL = HCL + #1.351 RO2C + #.476 RO2XC + #.476 zRNO3 + #.524 xHO2 + #.001 xHCHO + #.026 xCCHO + #.076 xRCHO + #.008 xMEK + #.45 xPROD2 + yR6OOH + #7.13 XC
5-Methyl Dodecane	7.01e-10	e1	5-ME-C12 + CL = HCL + #1.352 RO2C + #.478 RO2XC + #.478 zRNO3 + #.522 xHO2 + #.003 xCCHO + #.087 xRCHO + #.461 xPROD2 + yR6OOH + #7.099 XC
Cyclopentane	3.09e-10	e1	CYCC5 + CL = HCL + #2.438 RO2C + #.224 RO2XC + #.224 zRNO3 + #.776 xHO2 + #.054 xCO + #.756 xRCHO + #.02 xMEK + yR6OOH + #1.255 XC
Cyclohexane	3.50e-10	2	CYCC6 + CL = HCL + #1.272 RO2C + #.201 RO2XC + #.201 zRNO3 + #.799 xHO2 + #.203 xRCHO + #.597 xPROD2 + yR6OOH + #.608 XC
Methyl cyclopentane	3.21e-10	e1	ME-CYCC5 + CL = HCL + #2.241 RO2C + #.31 RO2XC + #.31 zRNO3 + #.596 xHO2 + #.092 xMECO3 + #.003 xRCO3 + #.028 xCO + #.052 xHCHO + #.679 xRCHO + #.001 xMEK + #.007 xPROD2 + yR6OOH + #1.785 XC
Methylcyclohexane	3.90e-10	2	ME-CYCC6 + CL = HCL + #1.6 RO2C + #.318 RO2XC + #.318 zRNO3 + #.682 xHO2 + #.044 xHCHO + #.003 xCCHO + #.377 xRCHO + #.31 xPROD2 + yR6OOH + #2.057 XC
Ethyl cyclohexane	4.45e-10	e1	ET-CYCC6 + CL = HCL + #1.528 RO2C + #.365 RO2XC + #.365 zRNO3 + #.634 xHO2 + #.002 xHCHO + #.135 xCCHO + #.298 xRCHO + #.34 xPROD2 + yR6OOH + #2.602 XC
Propene	2.67e-10	3	PROPENE + CL = #.124 HCL + #.971 RO2C + #.029 RO2XC + #.029 zRNO3 + #.971 xHO2 + #.124 xMACR + yROOH + #2.328 XC
1-Pentene	4.05e-10	4	1-PENTEN + CL = #.408 HCL + #1.666 RO2C + #.136 RO2XC + #.136 zRNO3 + #.864 xHO2 + #.039 xHCHO + #.225 xCCHO + #.079 xRCHO + #.223 xMACR + #.021 xMVK + #.042 xIPRD + yR6OOH + #2.271 XC
cis-2-Butene	3.88e-10	5	C-2-BUTE + CL = #.199 HCL + #.971 RO2C + #.079 RO2XC + #.079 zRNO3 + #.919 xHO2 + #.002 xMEO2 + #.047 xHCHO + #.104 xMVK + #.08 xIPRD + yROOH + #2.66 XC
trans-2-Butene	3.55e-10	3	T-2-BUTE + CL = #.199 HCL + #.923 RO2C + #.077 RO2XC + #.077 zRNO3 + #.921 xHO2 + #.002 xMEO2 + #.104 xMVK + #.082 xIPRD + yROOH + #2.709 XC
cis-2-Pentene	3.94e-10	e1	C-2-PENT + CL = #.33 HCL + #1.729 RO2C + #.14 RO2XC + #.14 zRNO3 + #.282 xHO2 + #.001 xMEO2 + #.577 xCL + #.116 xHCHO + #.742 xCCHO + #.577 xRCHO + #.052 xMVK + #.231 xIPRD + yR6OOH + #535 XC
trans-2-Pentene	3.94e-10	e1	T-2-PENT + CL = #.33 HCL + #1.634 RO2C + #.134 RO2XC + #.134 zRNO3 + #.287 xHO2 + #.002 xMEO2 + #.577 xCL + #.078 xHCHO + #.687 xCCHO + #.577 xRCHO + #.052 xMVK + #.237 xIPRD + yR6OOH + #381 XC
alpha Pinene	5.46e-10	e1	A-PINENE + CL = #.548 HCL + #2.258 RO2C + #.582 RO2XC + #.582 zRNO3 + #.252 xHO2 + #.034 xMECO3 + #.05 xRCO3 + #.016 xMACO3 + #.068 xCL + #.035 xCO + #.158 xHCHO + #.185 xRCHO + #.274 xACET + #.007 xGLY + #.003 xBACL + #.006 xAFG1 + #.006 xAFG2 + #.003 xMVK + #.158 xIPRD + yROOH + #-6.231 XC
Toluene	6.20e-11	6	TOLUENE + CL = #.894 RO2C + #.106 RO2XC + #.106 zRNO3 + #.894 xHO2 + #.894 xBALD + yR6OOH + #.106 XC
Ethyl Benzene	1.70e-10	e1	C2-BENZ + CL = #.864 RO2C + #.136 RO2XC + #.136 zRNO3 + #.864 xHO2 + #.864 xPROD2 + yR6OOH + #2 XC

Table B-7 (continued)

Compound	Rate cons	st. [a]	Mechanism [b]
n-Propyl Benzene	2.28e-10	e1	N-C3-BEN + CL = #.838 RO2C + #.162 RO2XC + #.162 zRNO3 + #.838 xHO2 + #.838 xPROD2 + yR6OOH + #3 XC
Isopropyl Benzene (cumene)	1.56e-10	el	I-C3-BEN + CL = #.838 RO2C + #.162 RO2XC + #.162 zRNO3 + #.838 xHO2 + #.838 xPROD2 + yR6OOH + #3 XC
C10 Monosubstituted	2.48e-10	el	C10-BEN1 + CL = #.82 RO2C + #.18 RO2XC + #.18 zRNO3 + #.82
Benzenes t-Butyl Benzene	9.82e-11	el	xHO2 + #.82 xPROD2 + yR6OOH + #4 XC T-C4-BEN + CL = #.82 RO2C + #.18 RO2XC + #.18 zRNO3 + #.82
C11 Monosubstituted	3.10e-10	e1	xHO2 + #.82 xPROD2 + yR6OOH + #4 XC C11-BEN1 + CL = #.808 RO2C + #.192 RO2XC + #.192 zRNO3 + #.808
Benzenes C12 Monosubstituted	3.72e-10	e1	xHO2 + #.808 xPROD2 + yR6OOH + #5 XC C12-BEN1 + CL = #.8 RO2C + #.2 RO2XC + #.2 zRNO3 + #.8 xHO2 +
Benzenes		-	#.8 xPROD2 + yR6OOH + #6 XC
C13 Monosubstituted Benzenes	4.33e-10	el	C13-BEN1 + CL = #.795 RO2C + #.205 RO2XC + #.205 zRNO3 + #.795 xHO2 + #.795 xPROD2 + yR6OOH + #7 XC
C14 Monosubstituted Benzenes	4.95e-10	e1	C14-BEN1 + CL = #.792 RO2C + #.208 RO2XC + #.208 zRNO3 + #.792 xHO2 + #.792 xPROD2 + yR6OOH + #8 XC
C15 Monosubstituted Benzenes	5.57e-10	el	C15-BEN1 + CL = #.791 RO2C + #.209 RO2XC + #.209 zRNO3 + #.791 xHO2 + #.791 xPROD2 + yR6OOH + #9 XC
C16 Monosubstituted Benzenes	6.19e-10	el	C16-BEN1 + CL = #.789 RO2C + #.211 RO2XC + #.211 zRNO3 + #.789 xHO2 + #.789 xPROD2 + yR6OOH + #10 XC
m-Xylene	1.35e-10	6	M-XYLENE + CL = #.864 RO2C + #.136 RO2XC + #.136 zRNO3 + #.864 xHO2 + #.864 xBALD + yR6OOH + #1.136 XC
o-Xylene	1.40e-10	6	O-XYLENE + CL = #.864 RO2C + #.136 RO2XC + #.136 zRNO3 + #.864 xHO2 + #.864 xBALD + yR6OOH + #1.136 XC
p-Xylene	1.44e-10	6	P-XYLENE + CL = #.864 RO2C + #.136 RO2XC + #.136 zRNO3 + #.864 xHO2 + #.864 xBALD + yR6OOH + #1.136 XC
m-Ethyl Toluene	2.39e-10	el	M-ET-TOL + CL = #.838 RO2C + #.162 RO2XC + #.162 zRNO3 + #.838
o-Ethyl Toluene	2.39e-10	el	xHO2 + #.243 xBALD + #.595 xPROD2 + yR6OOH + #2.757 XC O-ET-TOL + CL = #.838 RO2C + #.162 RO2XC + #.162 zRNO3 + #.838 xHO2 + #.243 xBALD + #.595 xPROD2 + yR6OOH + #2.757 XC
p-Ethyl Toluene	2.39e-10	el	P-ET-TOL + CL = #.838 RO2C + #.162 RO2XC + #.162 zRNO3 + #.838 xHO2 + #.243 xBALD + #.595 xPROD2 + yR6OOH + #2.757 XC
m-c10 disubstituted benzenes	3.02e-10	e1	MC10BEN2 + CL = #.82 RO2C + #.18 RO2XC + #.18 zRNO3 + #.82 xHO2 + #.094 xBALD + #.725 xPROD2 + yR6OOH + #3.906 XC
o-c10 disubstituted	3.02e-10	el	OC10BEN2 + CL = #.82 RO2C + #.18 RO2XC + #.18 zRNO3 + #.82
benzenes p-c10 disubstituted	3.02e-10	e1	xHO2 + #.094 xBALD + #.725 xPROD2 + yR6OOH + #3.906 XC PC10BEN2 + CL = #.82 RO2C + #.18 RO2XC + #.18 zRNO3 + #.82
benzenes 1-methyl-4-	2.25e-10	e1	xHO2 + #.094 xBALD + #.725 xPROD2 + yR6OOH + #3.906 XC P-CYMENE + CL = #.82 RO2C + #.18 RO2XC + #.18 zRNO3 + #.82
isopropylbenzene (p- cymene)			xHO2 + #.253 xBALD + #.567 xPROD2 + yR6OOH + #3.747 XC
m-c11 disubstituted benzenes	3.53e-10	el	MC11BEN2 + CL = #.808 RO2C + #.192 RO2XC + #.192 zRNO3 + #.808 xHO2 + #.054 xBALD + #.754 xPROD2 + yR6OOH + #4.946 XC
o-c11 disubstituted benzenes	3.53e-10	el	OC11BEN2 + CL = #.808 RO2C + #.192 RO2XC + #.192 zRNO3 + #.808 xHO2 + #.054 xBALD + #.754 xPROD2 + yR6OOH + #4.946 XC
p-c11 disubstituted benzenes	3.53e-10	el	PC11BEN2 + CL = #.808 RO2C + #.192 RO2XC + #.192 zRNO3 + #.808 xHO2 + #.054 xBALD + #.754 xPROD2 + yR6OOH + #4.946 XC
m-c12 disubstituted	4.00e-10	e1	MC12BEN2 + CL = #.8 RO2C + #.2 RO2XC + #.2 zRNO3 + #.8 xHO2 +
benzenes o-c12 disubstituted	4.00e-10	e1	#.035 xBALD + #.765 xPROD2 + yR6OOH + #5.965 XC OC12BEN2 + CL = #.8 RO2C + #.2 RO2XC + #.2 zRNO3 + #.8 xHO2 +
benzenes			#.035 xBALD + #.765 xPROD2 + yR6OOH + #5.965 XC

Table B-7 (continued)

Compound	Rate cons	st. [a]	Mechanism [b]
p-c12 disubstituted benzenes	4.00e-10	e1	PC12BEN2 + CL = #.8 RO2C + #.2 RO2XC + #.2 zRNO3 + #.8 xHO2 + #.035 xBALD + #.765 xPROD2 + yR6OOH + #5.965 XC
m-c13 disubstituted benzenes	4.58e-10	<b>e</b> 1	MC13BEN2 + CL = #.795 RO2C + #.205 RO2XC + #.205 zRNO3 + #.795 xHO2 + #.795 xPROD2 + yR6OOH + #7 XC
o-c13 disubstituted benzenes	4.58e-10	e1	OC13BEN2 + CL = #.795 RO2C + #.205 RO2XC + #.205 zRNO3 + #.795 xHO2 + #.795 xPROD2 + yR6OOH + #7 XC
p-c13 disubstituted	4.58e-10	e1	PC13BEN2 + CL = #.795 RO2C + #.205 RO2XC + #.205 zRNO3 + #.795
benzenes m-c14 disubstituted	5.20e-10	e1	xHO2 + #.795 xPROD2 + yR6OOH + #7 XC MC14BEN2 + CL = #.792 RO2C + #.208 RO2XC + #.208 zRNO3 +
benzenes o-c14 disubstituted	5.20e-10	e1	#.792 xHO2 + #.792 xPROD2 + yR6OOH + #8 XC OC14BEN2 + CL = #.792 RO2C + #.208 RO2XC + #.208 zRNO3 +
benzenes p-c14 disubstituted	5.20e-10	e1	#.792 xHO2 + #.792 xPROD2 + yR6OOH + #8 XC PC14BEN2 + CL = #.792 RO2C + #.208 RO2XC + #.208 zRNO3 + #.792
benzenes m-c15 disubstituted	5.81e-10	e1	xHO2 + #.792 xPROD2 + yR6OOH + #8 XC MC15BEN2 + CL = #.791 RO2C + #.209 RO2XC + #.209 zRNO3 +
benzenes		-	#.791 xHO2 + #.791 xPROD2 + yR6OOH + #9 XC
o-c15 disubstituted benzenes	5.81e-10	el	OC15BEN2 + CL = #.791 RO2C + #.209 RO2XC + #.209 zRNO3 + #.791 xHO2 + #.791 xPROD2 + yR6OOH + #9 XC
p-c15 disubstituted benzenes	5.81e-10	e1	PC15BEN2 + CL = #.791 RO2C + #.209 RO2XC + #.209 zRNO3 + #.791 xHO2 + #.791 xPROD2 + yR6OOH + #9 XC
m-c16 disubstituted benzenes	6.43e-10	<b>e</b> 1	MC16BEN2 + CL = #.789 RO2C + #.211 RO2XC + #.211 zRNO3 + #.789 xHO2 + #.789 xPROD2 + yR6OOH + #10 XC
o-c16 disubstituted benzenes	6.43e-10	e1	OC16BEN2 + CL = #.789 RO2C + #.211 RO2XC + #.211 zRNO3 + #.789 xHO2 + #.789 xPROD2 + yR6OOH + #10 XC
p-c16 disubstituted benzenes	6.43e-10	e1	PC16BEN2 + CL = #.789 RO2C + #.211 RO2XC + #.211 zRNO3 + #.789
1,2,3-Trimethyl	2.42e-10	e2	xHO2 + #.789 xPROD2 + yR6OOH + #10 XC 123-TMB + CL = #.838 RO2C + #.162 RO2XC + #.162 zRNO3 + #.838
Benzene 1,2,4-Trimethyl	2.42e-10	e2	xHO2 + #.838 xBALD + yR6OOH + #2.162 XC 124-TMB + CL = #.838 RO2C + #.162 RO2XC + #.162 zRNO3 + #.838
Benzene 1,3,5-Trimethyl	2.42e-10	7	xHO2 + #.838 xBALD + yR6OOH + #2.162 XC 135-TMB + CL = #.838 RO2C + #.162 RO2XC + #.162 zRNO3 + #.838
Benzene 1,2,3-c10 trisubstituted	3.09e-10	e1	xHO2 + #.838 xBALD + yR6OOH + #2.162 XC 3C10BEN3 + CL = #.808 RO2C + #.192 RO2XC + #.192 zRNO3 + #.808
benzenes			xHO2 + #.363 xBALD + #.445 xPROD2 + yR6OOH + #3.637 XC
1,2,4-c10 trisubstituted benzenes		el	4C10BEN3 + CL = #.808 RO2C + #.192 RO2XC + #.192 zRNO3 + #.808 xHO2 + #.363 xBALD + #.445 xPROD2 + yR6OOH + #3.637 XC
1,3,5-c10 trisubstituted benzenes	3.09e-10	el	5C10BEN3 + CL = #.808 RO2C + #.192 RO2XC + #.192 zRNO3 + #.808 xHO2 + #.363 xBALD + #.445 xPROD2 + yR6OOH + #3.637 XC
1,2,3-c11 trisubstituted benzenes	3.88e-10	e1	3C11BEN3 + CL = #.8 RO2C + #.2 RO2XC + #.2 zRNO3 + #.8 xHO2 + #.215 xBALD + #.585 xPROD2 + yR6OOH + #4.785 XC
1,2,4-c11 trisubstituted benzenes	3.88e-10	e1	4C11BEN3 + CL = #.8 RO2C + #.2 RO2XC + #.2 zRNO3 + #.8 xHO2 + #.215 xBALD + #.585 xPROD2 + yR6OOH + #4.785 XC
1,3,5-c11 trisubstituted benzenes	3.88e-10	e1	5C11BEN3 + CL = #.8 RO2C + #.2 RO2XC + #.2 zRNO3 + #.8 xHO2 + #.215 xBALD + #.585 xPROD2 + yR6OOH + #4.785 XC
1,2,3-c12 trisubstituted	4.13e-10	el	3C12BEN3 + CL = #.795 RO2C + #.205 RO2XC + #.205 zRNO3 + #.795
benzenes 1,2,4-c12 trisubstituted	4.13e-10	el	xHO2 + #.179 xBALD + #.616 xPROD2 + yR6OOH + #5.821 XC 4C12BEN3 + CL = #.795 RO2C + #.205 RO2XC + #.205 zRNO3 + #.795
benzenes 1,3,5-c12 trisubstituted	4.13e-10	e1	xHO2 + #.179 xBALD + #.616 xPROD2 + yR6OOH + #5.821 XC 5C12BEN3 + CL = #.795 RO2C + #.205 RO2XC + #.205 zRNO3 + #.795
benzenes			xHO2 + #.179 xBALD + #.616 xPROD2 + yR6OOH + #5.821 XC

Table B-7 (continued)

Compound	Rate cons	st. [a]	Mechanism [b]
1,2,3-c13 trisubstituted benzenes	4.87e-10	e1	3C13BEN3 + CL = #.792 RO2C + #.208 RO2XC + #.208 zRNO3 + #.792 xHO2 + #.113 xBALD + #.679 xPROD2 + yR6OOH + #6.887 XC
1,2,4-c13 trisubstituted benzenes	4.87e-10	el	4C13BEN3 + CL = #.792 RO2C + #.208 RO2XC + #.208 zRNO3 + #.792 xHO2 + #.113 xBALD + #.679 xPROD2 + yR6OOH + #6.887 XC
1,3,5-c13 trisubstituted benzenes	4.87e-10	e1	5C13BEN3 + CL = #.792 RO2C + #.208 RO2XC + #.208 zRNO3 + #.792 xHO2 + #.113 xBALD + #.679 xPROD2 + yR6OOH + #6.887 XC
1,2,3-c14 trisubstituted benzenes	5.50e-10	e1	3C14BEN3 + CL = #.792 RO2C + #.208 RO2XC + #.208 zRNO3 + #.792 xHO2 + #.075 xBALD + #.717 xPROD2 + yR6OOH + #7.925 XC
1,2,4-c14 trisubstituted	5.50e-10	el	4C14BEN3 + CL = #.792 RO2C + #.208 RO2XC + #.208 zRNO3 + #.792 xHO2 + #.075 xBALD + #.717 xPROD2 + yR6OOH + #7.925 XC
benzenes 1,3,5-c14 trisubstituted	5.50e-10	el	5C14BEN3 + CL = #.792 RO2C + #.208 RO2XC + #.208 zRNO3 + #.792
benzenes 1,2,3-c15 trisubstituted	5.88e-10	el	xHO2 + #.075 xBALD + #.717 xPROD2 + yR6OOH + #7.925 XC 3C15BEN3 + CL = #.791 RO2C + #.209 RO2XC + #.209 zRNO3 + #.791
benzenes 1,2,4-c15 trisubstituted	5.88e-10	e1	xHO2 + #.047 xBALD + #.744 xPROD2 + yR6OOH + #8.953 XC 4C15BEN3 + CL = #.791 RO2C + #.209 RO2XC + #.209 zRNO3 + #.791
benzenes 1,3,5-c15 trisubstituted	5.88e-10	e1	xHO2 + #.047 xBALD + #.744 xPROD2 + yR6OOH + #8.953 XC 5C15BEN3 + CL = #.791 RO2C + #.209 RO2XC + #.209 zRNO3 + #.791
benzenes 1,2,3-c16 trisubstituted	6.49e-10	el	xHO2 + #.047 xBALD + #.744 xPROD2 + yR6OOH + #8.953 XC 3C16BEN3 + CL = #.789 RO2C + #.211 RO2XC + #.211 zRNO3 + #.789
benzenes 1,2,4-c16 trisubstituted	6.49e-10	el	xHO2 + #.021 xBALD + #.768 xPROD2 + yR6OOH + #9.979 XC 4C16BEN3 + CL = #.789 RO2C + #.211 RO2XC + #.211 zRNO3 + #.789
benzenes		e1	xHO2 + #.021 xBALD + #.768 xPROD2 + yR6OOH + #9.979 XC 5C16BEN3 + CL = #.789 RO2C + #.211 RO2XC + #.211 zRNO3 + #.789
benzenes PROD2 Species #1	1.35e-10	e1	xHO2 + #.021 xBALD + #.768 xPROD2 + yR6OOH + #9.979 XC PROD2-1 + CL = HCL + #.512 HO2 + #.456 RO2C + #.032 RO2XC +
	1.550 10	U1	#.032 zRNO3 + #.512 RCHO + #.429 xHO2 + #.018 xMECO3 + #.009 xRCO3 + #.438 xHCHO + #.447 xRCHO + #.488 yR6OOH + #1.431 XC
PROD2 Species #2	1.46e-10	e1	PROD2-2 + CL = HCL + #.476 HO2 + #.651 RO2C + #.063 RO2XC + #.063 zRNO3 + #.476 RCHO + #.445 xHO2 + #.016 xMECO3 + #.621 xHCHO + #.208 xRCHO + #.253 xMEK + #.524 yR6OOH + #1.904 XC
PROD2 Species #3	1.78e-10	e1	PROD2-3 + CL = HCL + #.255 HO2 + #.687 RO2C + #.107 RO2XC + #.107 zRNO3 + #.255 PROD2 + #.568 xHO2 + #.069 xRCO3 + #.124 xHCHO + #.313 xCCHO + #.624 xRCHO + #.745 yR6OOH + #1.994 XC
PROD2 Species #4	2.41e-10	e1	PROD2-4 + CL = HCL + #.18 HO2 + #.782 RO2C + #.164 RO2XC + #.164 zRNO3 + #.18 PROD2 + #.629 xHO2 + #.027 xRCO3 + #.231
PROD2 Species #5	3.02e-10	e1	xCCHO + #.882 xRCHO + #.002 xPROD2 + #.82 yR6OOH + #2.73 XC PROD2-5 + CL = HCL + #.146 HO2 + #.821 RO2C + #.214 RO2XC + #.214 zRNO3 + #.146 PROD2 + #.634 xHO2 + #.007 xRCO3 + #.796
RNO3 Species #1	5.05e-11	e1	xRCHO + #.2 xPROD2 + #.854 yR6OOH + #3.237 XC RNO3-1 + CL = HCL + #.105 NO2 + #1.408 RO2C + #.065 RO2XC + #.065 zRNO3 + #.105 MEK + #.115 xNO2 + #.715 xHO2 + #.23 xCCHO
RNO3 Species #2	1.56e-10	e1	+ #.715 xRNO3 + #.895 yROOH + #.065 XN + #-1.559 XC RNO3-2 + CL = HCL + #.052 NO2 + #.291 HO2 + #.837 RO2C + #.058 RO2XC + #.058 zRNO3 + #.052 RCHO + #.291 RNO3 + #.599 xHO2 + #.003 xHCHO + #.373 xCCHO + #.599 xRNO3 + #.657 yR6OOH +
RNO3 Species #3	1.45e-10	e1	#.058 XN + #-1.594 XC RNO3-3 + CL = HCL + #.037 NO2 + #1.511 RO2C + #.185 RO2XC + #.185 zRNO3 + #.037 PROD2 + #.405 xNO2 + #.373 xHO2 + #.077 xHCHO + #.991 xCCHO + #.05 xRCHO + #.031 xMEK + #.06 xPROD2 + #.373 xRNO3 + #.963 yR6OOH + #.185 XN + #261 XC

Table B-7 (continued)

Compound	Rate const. [a	] Mechanism [b]
RNO3 Species #4	2.43e-10 e1	RNO3-4 + CL = HCL + #.021 NO2 + #.036 HO2 + #1.158 RO2C + #.178 RO2XC + #.178 zRNO3 + #.021 PROD2 + #.036 RNO3 + #.159 xNO2 + #.605 xHO2 + #.008 xCCHO + #.011 xRCHO + #.159 xPROD2 + #.605 xRNO3 + #.943 yR6OOH + #.178 XN + #.952 XC
RNO3 Species #5	1.61e-10 e1	RNO3-5 + CL = HCL + #1.449 RO2C + #.304 RO2XC + #.304 zRNO3 + #.27 xNO2 + #.426 xHO2 + #.188 xHCHO + #.197 xCCHO + #.058 xRCHO + #.016 xACET + #.216 xMEK + #.054 xPROD2 + #.426 xRNO3 + yR6OOH + #.304 XN + #1.625 XC
RNO3 Species #6	3.99e-10 e1	•

[a] Rate constant for the reaction with Cl atoms in cm³ molec⁻¹ s⁻¹. The temperature dependences are unknown, so they are assumed to be temperature independent. Footnotes for measured rate constants are as follows:

1 IUPAC (2006) Recommendation

2 Atkinson (1997) Recommendation

3 Average of values tabulated by Wang et al (2002). Value of Wang et al (2002) placed on an absolute basis using the Atkinson (1997)-recommended rate constant for n-heptane.

4 Average of value of Coquet et al (2000), placed on an absolute basis using the Atkinson (1997)recommended n-hexane rate constant, and the value of Wang et al (2002), placed on an absolute basis using the Atkinson (1997)-recommended rate constant for n-heptane.

5 Value of Wang et al (2002), placed on an absolute basis using the Atkinson (1997)-recommended rate constant for n-heptane.

6 Average of values tabulated by Wang et al (2005).

7 Wang et al (2005)

Footnotes for estimated rate constants are as follows:

- e1 Estimated using the group-additivity estimation assignments as indicated on Table 3.
- e2 Estimated to have the same rate constant as 1,3,5-trimethylbenzene.
- [b] Mechanisms derived for the mechanism generation system except for the aromatics, whose mechanisms were derived as discussed in the "Updated Aromatics Mechanisms" section.

Table B-8.Absorption cross sections used for the photolysis reactions for represented photoreactive<br/>VOCs that are not in the base mechanism.

wl	abs	wl	abs	wl	abs	wl	abs
285.6	3.44e-20	302.5	1.23e-20	317.5	3.48e-21	332.5	4.00e-22
290.0	2.66e-20	307.5	8.52e-21	322.5	1.96e-21	337.5	1.70e-22
297.5	1.70e-20	312.5	5.63e-21	327.5	9.60e-22	340.0	-

a) Phot set MITC: Absorption cross sections for methyl isothiocyanate.

Wavelengths in nm and absorption cross sections in cm⁻². Absorption Cross Sections from Alvarez and Moore (1994). Unit quantum yields assumed.

wl	abs										
280	5.30e-22	296	1.13e-20	312	6.69e-20	328	2.85e-20	344	5.56e-21	360	1.19e-21
281	6.20e-22	297	1.86e-20	313	8.15e-20	329	2.85e-20	345	3.53e-21	361	4.20e-22
282	8.00e-22	298	2.29e-20	314	7.84e-20	330	3.80e-20	346	3.50e-21	362	4.80e-22
283	1.03e-21	299	2.02e-20	315	9.44e-20	331	1.30e-20	347	3.28e-21	363	2.10e-22
284	1.22e-21	300	1.88e-20	316	7.04e-20	332	3.06e-20	348	1.09e-21	364	3.70e-22
285	1.58e-21	301	3.27e-20	317	9.46e-20	333	1.55e-20	349	3.68e-21	365	1.20e-22
286	2.09e-21	302	3.17e-20	318	7.16e-20	334	1.51e-20	350	2.39e-21	366	3.60e-22
287	2.54e-21	303	3.13e-20	319	9.80e-20	335	1.38e-20	351	1.27e-21	367	2.30e-22
288	3.09e-21	304	4.44e-20	320	4.52e-20	336	8.61e-21	352	2.55e-21	368	2.00e-22
289	4.45e-21	305	4.46e-20	321	6.12e-20	337	1.38e-20	353	6.60e-22	369	1.10e-22
290	4.38e-21	306	3.66e-20	322	4.22e-20	338	5.91e-21	354	1.72e-21	370	1.80e-22
291	6.35e-21	307	5.12e-20	323	5.18e-20	339	1.12e-20	355	2.47e-21	371	
292	6.40e-21	308	7.10e-20	324	3.52e-20	340	4.89e-21	356	5.20e-22		
293	8.78e-21	309	4.93e-20	325	8.63e-20	341	3.86e-21	357	1.33e-21		
294	8.01e-21	310	8.84e-20	326	5.02e-20	342	5.73e-21	358	5.50e-22		
295	1.14e-20	311	5.61e-20	327	3.48e-20	343	3.87e-21	359	5.90e-22		

b) Phot set CS2: Absorption cross sections for carbon disulfide

Wavelengths in nm and absorption cross sections in cm⁻². IUPAC (2006) recommendation for absorption cross sections. Unit quantum yields assumed.

c) Phot set CLPICERI: Absorption cross sections for chloropicrin

wl	abs										
280	1.67e-19	300	6.44e-20	320	1.38e-20	340	5.20e-21	360	1.54e-21	380	5.57e-22
282	1.62e-19	302	5.47e-20	322	1.23e-20	342	4.80e-21	362	2.13e-21	382	4.66e-22
284	1.54e-19	304	4.68e-20	324	1.10e-20	344	4.36e-21	364	1.78e-21	384	4.68e-22
286	1.44e-19	306	3.97e-20	326	9.94e-21	346	4.00e-21	366	1.25e-21	386	1.70e-22
288	1.34e-19	308	3.33e-20	328	8.98e-21	348	3.68e-21	368	1.28e-21	388	5.02e-22
290	1.23e-19	310	2.79e-20	330	8.18e-21	350	3.34e-21	370	1.04e-21	390	3.50e-22
292	1.10e-19	312	2.36e-20	332	7.54e-21	352	3.05e-21	372	1.08e-21	392	-
294	9.82e-20	314	2.03e-20	334	6.82e-21	354	2.70e-21	374	7.13e-22		
296	8.71e-20	316	1.77e-20	336	6.27e-21	356	2.51e-21	376	6.96e-22		
298	7.57e-20	318	1.55e-20	338	5.69e-21	358	2.30e-21	378	5.85e-22		

Wavelengths in nm and absorption cross sections in cm⁻². Absorption cross sections from Carter et al (1997b). Unit quantum yields assumed.

wl	abs										
250	1.55e-18	295	8.60e-20	320	1.45e-19	345	1.45e-19	370	1.24e-19	395	2.70e-20
260	1.00e-18	300	7.00e-20	325	9.70e-20	350	2.91e-19	375	9.70e-20	400	1.10e-20
280	1.83e-19	305	6.50e-20	330	2.37e-19	355	1.78e-19	380	4.90e-20	405	1.40e-20
285	1.49e-19	310	9.10e-20	335	1.19e-19	360	1.62e-19	385	4.30e-20	410	-
290	1.08e-19	315	8.10e-20	340	3.07e-19	365	1.67e-19	390	4.30e-20		

d) Phot set CONO: Absorption cross sections for methyl nitrite

Wavelengths in nm and absorption cross sections in cm⁻². Absorption cross sections from Calvert and Pitts (1966). Unit quantum yields assumed.

Common don Minterno				Representation		
Compound or Mixture	Mol	Compound	Mol	Compound	Mol	Compound
n-C17	1	n-C16				
n-C18	1	n-C16				
n-C19	1	n-C16				
n-C20	1	n-C16				
n-C21	1	n-C16				
n-C22	1	n-C16				
Branched C5 Alkanes	1	Iso-Pentane				
Branched C6 Alkanes	0.5	2,3-Dimethyl Butane	0.25	3-Methylpentane	0.25	2-Methyl Pentane
Branched C7 Alkanes	0.5	2,4-Dimethyl Pentane	0.25	3-Methyl Hexane	0.25	2-Methyl Hexane
Branched C8 Alkanes	0.5	2,4-Dimethyl Hexane	0.25	4-Methyl Heptane	0.25	2-Methyl Heptane
Branched C9 Alkanes	0.5	2,4-Dimethyl Heptane	0.25	4-Methyl Octane	0.25	2-Methyl Octane
Branched C10 Alkanes	0.5	2,6-Dimethyl Octane	0.25	4-Methyl Nonane	0.25	2-Methyl Nonane
Branched C11 alkanes	0.5	2,6-Dimethyl Nonane	0.25	4-Methyl Decane	0.25	3-Methyl Decane
Branched C12 Alkanes	0.5	3,6-Dimethyl Decane	0.25	5-Methyl Undecane	0.25	3-Methyl Undecane
Branched C13 Alkanes	0.5	3,6-Dimethyl Undecane	0.25	5-Methyl Dodecane	0.25	3-Methyl Dodecane
Branched C14 Alkanes	0.5	3,7-Dimethyl Dodecane	0.25	6-Methyl Tridecane	0.25	3-Methyl Tridecane
Branched C15 Alkanes	0.5	3,7-Dimethyl Tridecane	0.25	6-Methyl Tetradecane	0.25	3-Methyl Tetradecane
Branched C16 Alkanes	0.5	4,8-Dimethyl Tetradecane	0.25	7-Methyl Pentadecane	0.25	3-Methyl Pentadecane
Branched C17 Alkanes	0.5	4,8-Dimethyl Tetradecane	0.25	7-Methyl Pentadecane	0.25	3-Methyl Pentadecane
Branched C18 Alkanes	0.5	4,8-Dimethyl Tetradecane	0.25	7-Methyl Pentadecane	0.25	3-Methyl Pentadecane
Branched C19 Alkanes	0.5	4,8-Dimethyl Tetradecane	0.25	7-Methyl Pentadecane	0.25	3-Methyl Pentadecane
Branched C20 Alkanes	0.5	4,8-Dimethyl Tetradecane	0.25	7-Methyl Pentadecane	0.25	3-Methyl Pentadecane
Branched C21 Alkanes	0.5	4,8-Dimethyl Tetradecane	0.25	7-Methyl Pentadecane	0.25	3-Methyl Pentadecane
Branched C22 Alkanes	0.5	4,8-Dimethyl Tetradecane	0.25	7-Methyl Pentadecane	0.25	3-Methyl Pentadecane
C6 Cycloalkanes	1	Cyclohexane		-		
C7 Cycloalkanes	1	Methylcyclohexane				
C8 Bicycloalkanes	1	Methylcyclohexane				
C8 Cycloalkanes	1	Ethylcyclohexane				
C9 Bicycloalkanes	0.5	Propyl Cyclohexane	0.5	1-Ethyl-4-Methyl Cyclohexane		
C9 Cycloalkanes	0.5	Propyl Cyclohexane	0.5	1-Ethyl-4-Methyl Cyclohexane		
C10 Bicycloalkanes	0.34	Butyl Cyclohexane	0.33	5 5 5	0.33	1,4-Diethyl-Cyclohexane
5				Cyclohexane	_	
isobutylclohexane; (2-	1	Butyl Cyclohexane		-		
methylpropyl) cyclohexane						
sec-butylcyclohexane	1	Butyl Cyclohexane				

# Table B-9. Lumped molecule representations used in the SAPRC-07 mechanism

Table B-9 (continued)

Compound or Mixture				Representation		
Compound of Mixture	Mol	Compound	Mol	Compound	Mol	Compound
C10 Cycloalkanes	0.34	Butyl Cyclohexane	0.33	1-Methyl-3-Isopropyl	0.33	1,4-Diethyl-Cyclohexane
				Cyclohexane		
C11 Bicycloalkanes	0.34	Pentyl Cyclohexane	0.33	1,3-Diethyl-5-Methyl Cyclohexane	0.33	1-Ethyl-2-Propyl Cyclohexane
C11 Cycloalkanes	0.34	Pentyl Cyclohexane	0.33	1,3-Diethyl-5-Methyl	0 33	1-Ethyl-2-Propyl Cyclohexane
CTT Cycloarkanes	0.54	I entyl Cyclonexane	0.55	Cyclohexane	0.55	1-Euryi-2-1 topyi Cyclonexale
C12 Tricycloalkanes	0.34	Hexyl Cyclohexane	0.33	1,3,5-Triethyl Cyclohexane	0.33	1-Methyl-4-Pentyl Cyclohexane
C12 Bicycloalkanes		Hexyl Cyclohexane		1,3,5-Triethyl Cyclohexane		1-Methyl-4-Pentyl Cyclohexane
C12 Cycloalkanes		Hexyl Cyclohexane		1,3,5-Triethyl Cyclohexane		1-Methyl-4-Pentyl Cyclohexane
C13 Tricycloalkanes		Heptyl Cyclohexane		1,3-Diethyl-5-Propyl		1-Methyl-2-Hexyl-Cyclohexane
)	0.01	-r·JJ	0.00	Cyclohexane		j
C13 Bicycloalkanes	0.34	Heptyl Cyclohexane	0.33	1,3-Diethyl-5-Propyl	0.33	1-Methyl-2-Hexyl-Cyclohexane
5		1 5 5		Cyclohexane		5 5 5
C13 Cycloalkanes	0.34	Heptyl Cyclohexane	0.33	1,3-Diethyl-5-Propyl	0.33	1-Methyl-2-Hexyl-Cyclohexane
		F J J I I I I		Cyclohexane		
C14 Tricycloalkanes	0.34	Octyl Cyclohexane	0.33	1,3-Dipropyl-5-Ethyl	0.33	trans 1-Methyl-4-Heptyl
5		5 5		Cyclohexane		Cyclohexane
C14 Bicycloalkanes	0.34	Octyl Cyclohexane	0.33	1,3-Dipropyl-5-Ethyl	0.33	trans 1-Methyl-4-Heptyl
5		5 5		Cyclohexane		Cyclohexane
C14 Cycloalkanes	0.34	Octyl Cyclohexane	0.33	1,3-Dipropyl-5-Ethyl	0.33	trans 1-Methyl-4-Heptyl
5		5 5		Cyclohexane		Cyclohexane
C15 Tricycloalkanes	0.34	Nonyl Cyclohexane	0.33	1,3,5-Tripropyl Cyclohexane	0.33	1-Methyl-2-Octyl Cyclohexane
C15 Bicycloalkanes		Nonyl Cyclohexane		1,3,5-Tripropyl Cyclohexane		1-Methyl-2-Octyl Cyclohexane
C15 Cycloalkanes		Nonyl Cyclohexane		1,3,5-Tripropyl Cyclohexane		1-Methyl-2-Octyl Cyclohexane
C16 Tricycloalkanes		Nonyl Cyclohexane		1,3,5-Tripropyl Cyclohexane		1-Methyl-2-Octyl Cyclohexane
C16 Bicycloalkanes		Nonyl Cyclohexane		1,3,5-Tripropyl Cyclohexane		1-Methyl-2-Octyl Cyclohexane
C16 Cycloalkanes		Decyl Cyclohexane		1,3-Propyl-5-Butyl Cyclohexane		1-Methyl-4-Nonyl Cyclohexane
C17 Tricycloalkanes		Nonyl Cyclohexane		1,3,5-Tripropyl Cyclohexane		1-Methyl-2-Octyl Cyclohexane
C17 Bicycloalkanes		Nonyl Cyclohexane		1,3,5-Tripropyl Cyclohexane		1-Methyl-2-Octyl Cyclohexane
C17 Cycloalkanes		Decyl Cyclohexane		1,3-Propyl-5-Butyl Cyclohexane		1-Methyl-4-Nonyl Cyclohexane
C18 Tricycloalkanes		Nonyl Cyclohexane		1,3,5-Tripropyl Cyclohexane		1-Methyl-2-Octyl Cyclohexane
C18 Bicycloalkanes		Nonyl Cyclohexane		1,3,5-Tripropyl Cyclohexane		1-Methyl-2-Octyl Cyclohexane
C18 Cycloalkanes		Decyl Cyclohexane		1,3-Propyl-5-Butyl Cyclohexane		1-Methyl-4-Nonyl Cyclohexane
C19 Tricycloalkanes		Nonyl Cyclohexane		1,3,5-Tripropyl Cyclohexane		1-Methyl-2-Octyl Cyclohexane
C19 Bicycloalkanes		Nonyl Cyclohexane		1,3,5-Tripropyl Cyclohexane		1-Methyl-2-Octyl Cyclohexane
C19 Cycloalkanes		Decyl Cyclohexane		1,3-Propyl-5-Butyl Cyclohexane		1-Methyl-4-Nonyl Cyclohexane
C20 Tricycloalkanes		Nonyl Cyclohexane		1,3,5-Tripropyl Cyclohexane		1-Methyl-2-Octyl Cyclohexane

Compound or Mixture				Representation		
compound of wirxfule	Mol	Compound	Mol	Compound	Mol	Compound
C20 Bicycloalkanes	0.34	Nonyl Cyclohexane	0.33	1,3,5-Tripropyl Cyclohexane	0.33	1-Methyl-2-Octyl Cyclohexane
C20 Cycloalkanes	0.34	Decyl Cyclohexane	0.33	1,3-Propyl-5-Butyl Cyclohexane	0.33	1-Methyl-4-Nonyl Cyclohexane
C21 Tricycloalkanes		Nonyl Cyclohexane	0.33	1,3,5-Tripropyl Cyclohexane	0.33	1-Methyl-2-Octyl Cyclohexane
C21 Bicycloalkanes	0.34	Nonyl Cyclohexane	0.33	1,3,5-Tripropyl Cyclohexane	0.33	1-Methyl-2-Octyl Cyclohexane
C21 Cycloalkanes	0.34	Decyl Cyclohexane	0.33	1,3-Propyl-5-Butyl Cyclohexane	0.33	1-Methyl-4-Nonyl Cyclohexane
C22 Tricycloalkanes	0.34	Nonyl Cyclohexane	0.33	1,3,5-Tripropyl Cyclohexane	0.33	1-Methyl-2-Octyl Cyclohexane
C22 Bicycloalkanes	0.34	Nonyl Cyclohexane	0.33	1,3,5-Tripropyl Cyclohexane	0.33	1-Methyl-2-Octyl Cyclohexane
C22 Cycloalkanes	0.34	Decyl Cyclohexane	0.33	1,3-Propyl-5-Butyl Cyclohexane	0.33	1-Methyl-4-Nonyl Cyclohexane
C4 Terminal Alkenes	1	1-Butene				
C5 Terminal Alkenes	1	1-Pentene				
C6 Terminal Alkenes	1	1-Hexene				
C8 Terminal Alkenes	1	1-Octene				
C9 Terminal Alkenes	1	1-Nonene				
C10 Terminal Alkenes	1	1-Decene				
C11 Terminal Alkenes	1	1-Undecene				
C12 Terminal Alkenes	1	1-Dodecene				
C13 Terminal Alkenes	1	1-Tridecene				
C14 Terminal Alkenes	1	1-Tetradecene				
1-pentadecene	1	1-Tetradecene				
C15 Terminal Alkenes	1	1-Tetradecene				
C7 Terminal Alkenes	1	1-Heptene				
C4 Internal Alkenes	0.5	trans-2-Butene	0.5	cis-2-Butene		
2-Pentenes	0.5	cis-2-Pentene	0.5	trans-2-Pentene		
C5 Internal Alkenes	0.5	cis-2-Pentene	0.5	trans-2-Pentene		
cis 4-Methyl-2-Pentene	1	Trans 4-Methyl-2-Pentene				
2-Hexenes	0.5	Cis-2-Hexene	0.5	Trans-2-Hexene		
C6 Internal Alkenes	0.5	Cis-2-Hexene	0.5	Trans-2-Hexene		
2-Heptenes	0.5	Trans-3-Heptene	0.5	Cis-3-Heptene		
C7 Internal Alkenes	1	Trans-3-Heptene		•		
3-Octenes	1	Trans-3-Octene				
C8 Internal Alkenes	1	Trans-4-Octene				
-Nonene	1	Trans-4-Nonene				
3-Nonenes	1	Trans-4-Nonene				
C9 Internal Alkenes	1	Trans-4-Nonene				
C10 3-Alkenes	1	Trans-4-Decene				
C10 Internal Alkenes	1	Trans-4-Decene				
C11 3-Alkenes	1	Trans-5-Undecene				

Common and an Minterna				Representation		
Compound or Mixture	Mol	Compound	Mol	Compound	Mol	Compound
C11 Internal Alkenes	1	Trans-5-Undecene				
C12 2-Alkenes	1	Trans-5-Dodecene				
C12 3-Alkenes	1	Trans-5-Dodecene				
C12 Internal Alkenes	1	Trans-5-Dodecene				
C13 3-Alkenes	1	Trans-5-Tridecene				
C13 Internal Alkenes	1	Trans-5-Tridecene				
C14 3-Alkenes	1	Trans-5-Tetradecene				
C14 Internal Alkenes	1	Trans-5-Tetradecene				
C15 3-Alkenes	1	Trans-5-Pentadecene				
C15 Internal Alkenes	1	Trans-5-Pentadecene				
C4 Alkenes	0.5	1-Butene	0.25	trans-2-Butene	0.25	cis-2-Butene
C5 Alkenes	0.5	1-Pentene	0.25	cis-2-Pentene	0.25	trans-2-Pentene
C6 Alkenes	0.5	1-Heptene	0.25	Cis-2-Hexene	0.25	Trans-2-Hexene
C7 Alkenes	0.5	1-Heptene	0.5	Trans-3-Heptene		
C8 Alkenes	0.5	1-Octene	0.5	Trans-4-Octene		
C9 Alkenes	0.5	1-Nonene	0.5	Trans-4-Nonene		
C10 Alkenes	0.5	1-Decene	0.5	Trans-4-Decene		
C11 Alkenes	0.5	1-Undecene	0.5	Trans-5-Undecene		
C12 Alkenes	0.5	1-Dodecene	0.5	Trans-5-Dodecene		
C13 Alkenes	0.5	1-Tridecene	0.5	Trans-5-Tridecene		
C14 Alkenes	0.5	1-Tetradecene	0.5	Trans-5-Tetradecene		
C15 Alkenes	0.5	1-Tetradecene	0.5	Trans-5-Pentadecene		
1-buten-3-yne (vinyl acetylene)	1	1-Butene				
Cis 1,3-Pentadiene	1	Trans 1,3-Pentadiene				
trans,trans-2,4-hexadiene	1	Trans-2-Hexene				
trans 1,3-Hexadiene	1	Trans 1,3-Pentadiene				
C6 Cyclic or di-olefins	0.5	Cis-2-Hexene	0.5	Trans-2-Hexene		
C7 Cyclic or di-olefins	1	Trans-2-Heptene				
C8 Cyclic or di-olefins	1	Trans-4-Octene				
C9 Cyclic or di-olefins	1	Trans-4-Nonene				
C10 Cyclic or di-olefins	1	Trans-4-Decene				
C11 Cyclic or di-olefins	1	Trans-5-Undecene				
C12 Cyclic or di-olefins	1	Trans-5-Dodecene				
C13 Cyclic or di-olefins	1	Trans-5-Tridecene				
C14 Cyclic or di-olefins	1	Trans-5-Tetradecene				
C15 Cyclic or di-olefins	1	Trans-5-Pentadecene				
Cyclopentadiene	- 1	Cyclopentene				

Compound or Mixture	Mal	Common d	Mal	Representation	Mal	Commonia
		Compound		Compound		Compound
Terpene	0.4	α-Pinene		β-Pinene	0.1	d-Limonene
	0.15	3-Carene	0.1	Sabinene		
Allylbenzene	1	Styrene				
α-Methyl Styrene	1	Styrene				
C9 Styrenes	1	Styrene				
C10 Styrenes	1	Styrene				
C9 Monosubstituted Benzenes	1	n-Propyl Benzene				
n-Butyl Benzene	1	C10 Monosubstituted Benzenes				
s-Butyl Benzene	1	C10 Monosubstituted Benzenes				
n-pentylbenzene	1	C11 Monosubstituted Benzenes				
C17 Monosubstituted Benzenes	1	C16 Monosubstituted Benzenes				
C18 Monosubstituted Benzenes	1	C16 Monosubstituted Benzenes				
C19 Monosubstituted Benzenes	1	C16 Monosubstituted Benzenes				
C20 Monosubstituted Benzenes	1	C16 Monosubstituted Benzenes				
C21 Monosubstituted Benzenes	1	C16 Monosubstituted Benzenes				
C22 Monosubstituted Benzenes	1	C16 Monosubstituted Benzenes				
C8 Disubstituted Benzenes		m-Xylene		o-Xylene		p-Xylene
C9 Disubstituted Benzenes	0.334	m-Ethyl Toluene	0.333	o-Ethyl Toluene	0.333	p-Ethyl Toluene
o-cymene; 1-methyl-2-(1-	1	o-c10 disubstituted benzenes				
methylethyl)benzene						
1-methyl-2-n-propylbenzene	1	o-c10 disubstituted benzenes				
m-cymene; 1-methyl-3-(1-	1	m-c10 disubstituted benzenes				
methylethyl)benzene						
1-methyl-3-n-propylbenzene	1	m-c10 disubstituted benzenes				
1-methyl-4-n-propylbenzene	1	p-c10 disubstituted benzenes				
C10 Disubstituted Benzenes		m-c10 disubstituted benzenes	0.333	o-c10 disubstituted benzenes	0.333	p-c10 disubstituted benzenes
m-Diethyl Benzene	1	m-c10 disubstituted benzenes				
o-Diethyl Benzene	1	o-c10 disubstituted benzenes				
p-Diethyl Benzene	1	p-c10 disubstituted benzenes				
1-butyl-2-methylbenzene	1	o-c11 disubstituted benzenes				
1-ethyl-2-n-propylbenzene	1	o-c11 disubstituted benzenes				
o-t-butyl toluene; 1-(1,1-	1	o-c11 disubstituted benzenes				
dimethylethyl)-2-methylbenzene						
1-methyl-3-n-butyl-benzene	1	m-c11 disubstituted benzenes				
p-Isobutyl toluene; 1-methyl-4(2-	1	p-c11 disubstituted benzenes				
methylpropyl) benzene						
C11 Disubstituted Benzenes		m-c11 disubstituted benzenes		o-c11 disubstituted benzenes		

Common don Minture				Representation		
Compound or Mixture	Mol	Compound	Mol	Compound	Mol	Compound
1,3-di-n-propylbenzene	1	o-c12 disubstituted benzenes				
1,4 diisopropyl benzene	1	p-c12 disubstituted benzenes				
3-Isopropyl Cumene; 1,3-	1	m-c12 disubstituted benzenes				
diisopropyl benzene						
C12 Disubstituted Benzenes	0.334	m-c12 disubstituted benzenes	0.333	o-c12 disubstituted benzenes	0.333	p-c12 disubstituted benzenes
C13 Disubstituted Benzenes	0.334	m-c13 disubstituted benzenes	0.333	o-c13 disubstituted benzenes		p-c13 disubstituted benzenes
C14 Disubstituted Benzenes	0.334	m-c14 disubstituted benzenes	0.333	o-c14 disubstituted benzenes	0.333	p-c14 disubstituted benzenes
C15 Disubstituted Benzenes	0.334	m-c15 disubstituted benzenes	0.333	o-c15 disubstituted benzenes		p-c15 disubstituted benzenes
C16 Disubstituted Benzenes	0.334	m-c16 disubstituted benzenes	0.333	o-c16 disubstituted benzenes	0.333	p-c16 disubstituted benzenes
C17 Disubstituted Benzenes	0.334	m-c16 disubstituted benzenes	0.333	o-c16 disubstituted benzenes	0.333	p-c16 disubstituted benzenes
C18 Disubstituted Benzenes	0.334	m-c16 disubstituted benzenes	0.333	o-c16 disubstituted benzenes	0.333	p-c16 disubstituted benzenes
C19 Disubstituted Benzenes	0.334	m-c16 disubstituted benzenes	0.333	o-c16 disubstituted benzenes	0.333	p-c16 disubstituted benzenes
C20 Disubstituted Benzenes	0.334	m-c16 disubstituted benzenes	0.333	o-c16 disubstituted benzenes	0.333	p-c16 disubstituted benzenes
C21 Disubstituted Benzenes	0.334	m-c16 disubstituted benzenes	0.333	o-c16 disubstituted benzenes		p-c16 disubstituted benzenes
C22 Disubstituted Benzenes	0.334	m-c16 disubstituted benzenes	0.333	o-c16 disubstituted benzenes		p-c16 disubstituted benzenes
Isomers of Ethylbenzene	0.17	m-Xylene	0.17	o-Xylene		p-Xylene
-		Ethyl Benzene		2		1 2
Isomers of Propylbenzene	0.111	1,3,5-Trimethyl Benzene	0.111	1,2,3-Trimethyl Benzene	0.111	1,2,4-Trimethyl Benzene
10		n-Propyl Benzene		m-Ethyl Toluene		o-Ethyl Toluene
	0.111	p-Ethyl Toluene		-		-
C9 Trisubstituted Benzenes		1,2,4-Trimethyl Benzene	0.333	1,2,3-Trimethyl Benzene	0.333	1,3,5-Trimethyl Benzene
1,2,3,4-tetramethylbenzene	0.334	1,2,4-c10 trisubstituted benzenes	0.333	1,2,3-c10 trisubstituted benzenes	0.333	1,3,5-c10 trisubstituted benzenes
1,2,4,5-tetramethylbenzene	0.334	1,2,4-c10 trisubstituted benzenes	0.333	1,2,3-c10 trisubstituted benzenes	0.333	1,3,5-c10 trisubstituted benzenes
1,2-dimethyl-3-ethylbenzene	1	1,2,3-c10 trisubstituted benzenes				
1,2-dimethyl-4-ethylbenzene	1	1,2,4-c10 trisubstituted benzenes				
1,3-dimethyl-2-ethylbenzene	1	1,2,3-c10 trisubstituted benzenes				
1,3-dimethyl-4-ethylbenzene	1	1,2,4-c10 trisubstituted benzenes				
1,3-dimethyl-5-ethylbenzene	1	1,3,5-c10 trisubstituted benzenes				
1,4-dimethyl-2-ethylbenzene	1	1,2,4-c10 trisubstituted benzenes				
1,2,3,5 Tetramethyl Benzene	0.334	1,2,4-c10 trisubstituted benzenes	0.333	1,2,3-c10 trisubstituted benzenes	0.333	1,3,5-c10 trisubstituted benzenes
Isomers of Butylbenzene	0.334	C10 Monosubstituted Benzenes	0.111	o-c10 disubstituted benzenes	0.111	o-c10 disubstituted benzenes
2	0.111	p-c10 disubstituted benzenes	0.111	1,2,3-c10 trisubstituted benzenes	0.111	1,2,4-c10 trisubstituted benzenes
		1,3,5-c10 trisubstituted benzenes				
C10 Trisubstituted Benzenes		1,2,4-c10 trisubstituted benzenes	0.333	1,2,3-c10 trisubstituted benzenes	0.333	1,3,5-c10 trisubstituted benzenes
C10 Tetrasubstituted Benzenes		1,2,4-c10 trisubstituted benzenes		1,2,3-c10 trisubstituted benzenes		1,3,5-c10 trisubstituted benzenes
Pentamethylbenzene		1,2,4-c11 trisubstituted benzenes	0.333	1,2,3-c11 trisubstituted benzenes		1,3,5-c11 trisubstituted benzenes
1-methyl-3,5-diethylbenzene	1	1,3,5-c11 trisubstituted benzenes				

Compound or Mixture	Mol Compound	Representation Mol Compound	Mol Compound
	1	1	*
Isomers of Pentylbenzene	0.334 C10 Monosubstituted Benzer		0.111 o-c11 disubstituted benzenes
	0.111 p-c11 disubstituted benzenes	0.111 1,2,3-c11 trisubstituted benzen	nes 0.111 1,2,4-c11 trisubstituted benzenes
	0.111 1,3,5-c11 trisubstituted benze		
C11 Trisubstituted Benzenes	0.334 1,2,4-c11 trisubstituted benze		
C11 Tetrasubstituted Benzenes	0.334 1,2,4-c11 trisubstituted benze		
C11 Pentasubstituted Benzenes	0.334 1,2,4-c11 trisubstituted benze		nes 0.333 1,3,5-c11 trisubstituted benzenes
1-(1,1-dimethylethyl)-3,5-	1 1,3,5-c12 trisubstituted benze	nes	
dimethylbenzene	0.224 C10 Managerbatituted Damage	$a_{1}$ 0.111 $a_{1}$ a 12 disubstituted how more	0.111 a all disubstituted how - and
Isomers of Hexylbenzene	0.334 C10 Monosubstituted Benzer		0.111 o-c12 disubstituted benzenes
	0.111 p-c12 disubstituted benzenes	0.111 1,2,3-c12 trisubstituted benzen	nes 0.111 1,2,4-c12 trisubstituted benzenes
C12 Trisubstituted Benzenes	0.111 1,3,5-c12 trisubstituted benze 0.334 1,2,4-c12 trisubstituted benze		nes 0.333 1,3,5-c12 trisubstituted benzenes
C12 Tetrasubstituted Benzenes	0.334 1,2,4-c12 trisubstituted benze $0.334$ 1,2,4-c12 trisubstituted benze		
C12 Pentasubstituted Benzenes	0.334 1,2,4-c12 trisubstituted benze $0.334$ 1,2,4-c12 trisubstituted benze		
C12 Fentasubstituted Benzenes	0.334 1,2,4-c12 trisubstituted benze		
C12 Trisubstituted Benzenes	0.334 1,2,4-c12 trisubstituted benze 0.334 1,2,4-c13 trisubstituted benze		
C14 Trisubstituted Benzenes	0.334 1,2,4-c13 this distituted being		
C15 Trisubstituted Benzenes	0.334 1,2,4-c15 trisubstituted benze		
C16 Trisubstituted Benzenes	0.334 1,2,4-c16 trisubstituted benze		
C17 Trisubstituted Benzenes	0.334 1,2,4-c16 trisubstituted benze		
C18 Trisubstituted Benzenes	0.334 1,2,4-c16 trisubstituted benze		
C19 Trisubstituted Benzenes	0.334 1,2,4-c16 trisubstituted benze		
C20 Trisubstituted Benzenes	0.334 1,2,4-c16 trisubstituted benze		
C21 Trisubstituted Benzenes	0.334 1,2,4-c16 trisubstituted benze		
C22 Trisubstituted Benzenes	0.334 1,2,4-c16 trisubstituted benze		
Indene	1 Styrene	····· , , ···· ··· ··· ··· ···	······································
Indan	1 Tetralin		
Methyl Indans	1 Tetralin		
1-Methyl Naphthalene	1 Methyl Naphthalenes		
2-Methyl Naphthalene	1 Methyl Naphthalenes		
C11 Tetralin or Indan	1 Tetralin		
1-Ethylnaphthalene	1 Methyl Naphthalenes		
C12 Naphthalenes	0.5 Methyl Naphthalenes	0.5 2,3-Dimethyl Naphthalene	
C12 Monosubstituted	1 Methyl Naphthalenes		
Naphthalene			
C12 Disubstituted Naphthalenes	1 2,3-Dimethyl Naphthalene		
Dimethyl Naphthalenes	1 2,3-Dimethyl Naphthalene		

Compound or Mixture	Mol	Compound	Mol	Representation Compound	Mol	Compound
C12 Tetralin or Indan	1	Tetralin		<b>F</b>		<b>r</b> · · · · ·
C13 Naphthalenes	0.5	Methyl Naphthalenes	0.5	2,3-Dimethyl Naphthalene		
C13 Monosubstituted	1	Methyl Naphthalenes	0.5	2,5-Dimetriyi Napitinatene		
Naphthalene	1	Weary Maphalaches				
C13 Disubstituted Naphthalenes	1	2,3-Dimethyl Naphthalene				
C13 Trisubstituted Naphthalenes	1	2,3-Dimethyl Naphthalene				
C13 Tetralin or Indan	1	Tetralin				
C14 Naphthalenes	0.5	Methyl Naphthalenes	0.5	2,3-Dimethyl Naphthalene		
C14 Tetralin or Indan	1	Tetralin	0.5	2,5 Diffetily1 (upfitiluterie		
C15 Naphthalenes	0.5	Methyl Naphthalenes	0.5	2,3-Dimethyl Naphthalene		
C15 Tetralin or Indan	1	Tetralin	0.5	2,5 Diffettiyi Naphthalene		
C16 Naphthalenes	0.5	Methyl Naphthalenes	0.5	2,3-Dimethyl Naphthalene		
C16 Tetralin or Indan	1	Tetralin	0.0	2,5 Dimetry Ruphthalene		
C17 Naphthalenes	0.5	Methyl Naphthalenes	0.5	2,3-Dimethyl Naphthalene		
C17 Tetralin or Indan	1	Tetralin	0.5	2,5 Diffettiyi Naphthalene		
C18 Naphthalenes	0.5	Methyl Naphthalenes	0.5	2,3-Dimethyl Naphthalene		
C18 Tetralin or Indan	1	Tetralin	0.5	2,5 Diffetily1 (upfitiluterie		
C19 Naphthalenes	0.5	Methyl Naphthalenes	0.5	2,3-Dimethyl Naphthalene		
C19 Tetralin or Indan	1	Tetralin	0.2	2,5 Diffetily1 (aprillatene		
C20 Naphthalenes	0.5	Methyl Naphthalenes	0.5	2,3-Dimethyl Naphthalene		
C20 Tetralin or Indan	1	Tetralin	0.2	2,5 Dimeniyi Kuphulatene		
C21 Naphthalenes	0.5	Methyl Naphthalenes	0.5	2,3-Dimethyl Naphthalene		
C21 Tetralin or Indan	1	Tetralin	0.2	2,5 Diffetily1 (aprillatene		
C22 Naphthalenes	0.5	Methyl Naphthalenes	0.5	2,3-Dimethyl Naphthalene		
C22 Tetralin or Indan	1	Tetralin	0.0	_,		
Hexyl Acetates	0.5	n-Hexyl Acetate	0.125	2-Methylpentyl Acetate	0.125	3-Methylpentyl Acetate
		4-Methylpentyl Acetate		2,3-Dimethylbutyl Acetate	0.120	
Dipropylene glycol methyl ether	0.5	Dipropylene glycol methyl ether		Dipropylene glycol methyl ether		
acetate isomers		acetate isomer #1	5.2	acetate isomer #2		
Substituted C7 ester (C12)	0.67	3-Hydroxy-2,2,4-	0.33	1-Hydroxy-2,2,4-		
		Trimethylpentyl-1-Isobutyrate		Trimethylpentyl-3-Isobutyrate		
Texanol isomers	0.67	3-Hydroxy-2,2,4-	0.33	1-Hydroxy-2,2,4-		
	,	Trimethylpentyl-1-Isobutyrate		Trimethylpentyl-3-Isobutyrate		
Substituted C9 Ester (C12)	0.67	3-Hydroxy-2,2,4-	0.33	1-Hydroxy-2,2,4-		
(012)	,	Trimethylpentyl-1-Isobutyrate	2.20	Trimethylpentyl-3-Isobutyrate		
Peroxyacetic Acid	1	Acetic Acid		, <b></b> _, <b></b> , <b></b> , <b></b> , <b></b> , <b></b> , <b></b> _, <b></b> _, <b></b> _, <b></b> , <b></b> _, <b></b> , <b></b> _, <b></b> _, <b></b> _, <b></b> , <b></b> _, <b></b> _, <b></b> , <b></b> _, <b></b> , <b></b> _, <b></b> , <b></b> , <b></b> , <b></b> _, <b></b> , <b>_</b>		
	-	2-methyl furan				

Compound or Minturo				Representation		
Compound or Mixture	Mol	Compound	Mol	Compound	Mo	l Compound
C4 aldehydes	1	Butanal				
C5 Aldehydes	1	Pentanal (Valeraldehyde)				
C6 Aldehydes	1	Hexanal				
C7 Aldehydes	1	Heptanal				
C8 Aldehydes	1	Octanal				
Tolualdehyde	1	Benzaldehyde				
C5 Cyclic Ketones	1	Cyclopentanone				
C5 Ketones	1	2-Pentanone				
C6 Cyclic Ketones	1	Cyclohexanone				
C6 Ketones	1	Methyl n-Butyl Ketone				
C7 Cyclic Ketones	1	Cyclohexanone				
C7 Ketones	1	2-Heptanone				
C8 Cyclic Ketones	1	Cyclohexanone				
C8 Ketones	1	2-Octanone				
C9 Cyclic Ketones	1	Cyclohexanone				
C9 Ketones	1	2-Nonanone				
C10 Cyclic Ketones	1	Cyclohexanone				
C10 Ketones	1	2-Decanone				
mesityl oxide (2-methyl-2-	1	Lumped product model species				
penten-4-one)		ISO-PROD				
isophorone {3,5,5-trimethyl-2-	1	Lumped product model species				
cyclohexenone}		ISO-PROD				
Phenol	1	o-Cresol				
C7 Alkyl Phenols	1	o-Cresol				
m-Cresol	1	o-Cresol				
p-Cresol	1	o-Cresol				
2,4-Dimethyl Phenol	1	o-Cresol				
2,5-Dimethyl Phenol	1	o-Cresol				
3,4-Dimethyl Phenol	1	o-Cresol				
2,3-Dimethyl Phenol	1	o-Cresol				
2,6-Dimethyl Phenol	1	o-Cresol				
C8 Alkyl Phenols	1	o-Cresol				
2,3,5-Trimethyl Phenol	1	o-Cresol				
2,3,6-Trimethyl Phenol	1	o-Cresol				
C9 Alkyl Phenols	1	o-Cresol				
C10 Alkyl Phenols	1	o-Cresol				
C11 Alkyl Phenols	1	o-Cresol				

Compound or Mixture				Representation		
Compound of Wixture	Mol	Compound	Mol	Compound	Mol	Compound
C12 Alkyl Phenols	1	o-Cresol				
1-phenoxy-2-propanol	1	n-Propyl Benzene				
2,6-Toluene Diisocyanate	1	2,4-Toluene Diisocyanate				
Toluene Diisocyanate (mixed isomers)	1	2,4-Toluene Diisocyanate				
Carbon Tetrachloride	1	Represented as inert				
Methylene Bromide	1	Represented as inert				
3-(Chloromethyl)-Heptane	1	3-Methyl Heptane				
cis-1,2-Dichloroethene	1	trans-1,2-Dichloroethene				
1,3-dichloropropene mixture	0.56	cis-1,3-dichloropropene	0.44	trans-1,3-dichloropropene		
Unspeciated C6 Alkanes	0.25 0.5	2,3-Dimethyl Butane Cyclohexane	0.125	3-Methylpentane	0.125	2-Methyl Pentane
Unspeciated C7 Alkanes	0.25 0.5	2,4-Dimethyl Pentane Methylcyclohexane	0.125	3-Methyl Hexane	0.125	2-Methyl Hexane
Unspeciated C8 Alkanes	0.25 0.5	2,4-Dimethyl Hexane Ethylcyclohexane	0.125	4-Methyl Heptane	0.125	2-Methyl Heptane
Unspeciated C9 Alkanes		2,4-Dimethyl Heptane	0.125	4-Methyl Octane	0.125	2-Methyl Octane
		Propyl Cyclohexane		1-Ethyl-4-Methyl Cyclohexane		
Unspeciated C10 Alkanes		2,6-Dimethyl Octane		4-Methyl Nonane	0.125	2-Methyl Nonane
1	0.17	Butyl Cyclohexane		1-Methyl-3-Isopropyl Cyclohexane		1,4-Diethyl-Cyclohexane
Unspeciated C11 Alkanes	0.25	2,6-Dimethyl Nonane	0.125	4-Methyl Decane	0.125	3-Methyl Decane
	0.17	Pentyl Cyclohexane	0.165	1,3-Diethyl-5-Methyl Cyclohexane	0.165	1-Ethyl-2-Propyl Cyclohexane
Unspeciated C12 Alkanes	0.25	3,6-Dimethyl Decane	0.125	5-Methyl Undecane	0.125	3-Methyl Undecane
	0.17	Hexyl Cyclohexane		1,3,5-Triethyl Cyclohexane	0.165	1-Methyl-4-Pentyl Cyclohexane
Unspeciated C13 Alkanes		3,6-Dimethyl Undecane		5-Methyl Dodecane		3-Methyl Dodecane
-	0.17	Heptyl Cyclohexane	0.165	1,3-Diethyl-5-Propyl Cyclohexane	0.165	1-Methyl-2-Hexyl-Cyclohexane
Unspeciated C14 Alkanes	0.25	3,7-Dimethyl Dodecane	0.125	6-Methyl Tridecane	0.125	3-Methyl Tridecane
-	0.17	Octyl Cyclohexane	0.165	1,3-Dipropyl-5-Ethyl Cyclohexane	0.165	trans 1-Methyl-4-Heptyl Cyclohexane
Unspeciated C15 Alkanes	0.25	3,7-Dimethyl Tridecane	0.125	6-Methyl Tetradecane	0.125	3-Methyl Tetradecane
-		Nonyl Cyclohexane		1,3,5-Tripropyl Cyclohexane		1-Methyl-2-Octyl Cyclohexane
Unspeciated C16 Alkanes		4,8-Dimethyl Tetradecane		7-Methyl Pentadecane		3-Methyl Pentadecane
-	0.17	Decyl Cyclohexane		1,3-Propyl-5-Butyl Cyclohexane	0.165	1-Methyl-4-Nonyl Cyclohexane
Unspeciated C17 Alkanes	0.25	4,8-Dimethyl Tetradecane		7-Methyl Pentadecane		3-Methyl Pentadecane

Compound or Mixture				Representation		
Compound of Mixture	Mol	Compound	Mol	Compound	Mol	Compound
	0.17	Decyl Cyclohexane	0.165	1,3-Propyl-5-Butyl Cyclohexane	0.165	1-Methyl-4-Nonyl Cyclohexane
Unspeciated C18 Alkanes	0.25	4,8-Dimethyl Tetradecane	0.125	7-Methyl Pentadecane	0.125	3-Methyl Pentadecane
-	0.17	Decyl Cyclohexane	0.165	1,3-Propyl-5-Butyl Cyclohexane	0.165	1-Methyl-4-Nonyl Cyclohexane
Unspeciated C10 Aromatics	0.17	1,3,5-Trimethyl Benzene	0.17	1,2,3-Trimethyl Benzene	0.17	1,2,4-Trimethyl Benzene
-	0.49	n-Propyl Benzene				
Unspeciated C11 Aromatics	0.17	1,3,5-Trimethyl Benzene	0.17	1,2,3-Trimethyl Benzene	0.17	1,2,4-Trimethyl Benzene
•		n-Propyl Benzene				
Unspeciated C12 Aromatics		1,3,5-Trimethyl Benzene	0.17	1,2,3-Trimethyl Benzene	0.17	1,2,4-Trimethyl Benzene
1		n-Propyl Benzene				

# Table B-10. Assignments of explicitly represented compounds to lumped model species in the fixed parameter mechanism.

	Model Species and Compounds Rep	presented
Cyclopropane Ethylene Oxide Para Toluene Isocyanate[a] 2,4-Toluene Diisocyanate [a]	<u>INERT</u> Methylene Diphenylene Diisocyanate [a] Methyl Chloride Methyl Bromide Chloroform	1,1,1-Trichloroethane Hexamethyldisiloxane [a] Hydroxymethyldisiloxane [a] D4 Cyclosiloxane [a] D5 Cyclosiloxane [a]
	<u>CH4</u> Methane	
Ethane Methyl Formate Dimethyl Carbonate Dichloromethane	<u>ALK1</u> 1,1-Dichloroethane 1,2-Dichloroethane Ethyl Bromide 1,1,2-Trichloroethane	1,2-Dibromoethane Perchloroethylene Methyl Isothiocyanate
Propane Neopentane 2,2,3,3-Tetramethyl Butane Cyclobutane t-Butyl Alcohol Ethyl Formate Methyl Acetate	<u>ALK2</u> Ethyl Acetate Methyl Propionate Methyl Pivalate t-Butyl Acetate Propylene Carbonate Dimethyl Succinate Propylene Oxide	Cyclobutanone Ethyl Chloride 1,2-Dichloropropane n-Propyl Bromide Carbon Disulfide
n-Butane Isobutane 2,2-Dimethyl Butane 2,2-Dimethyl Pentane 3,3-Dimethyl Pentane Isopropyl Cyclopropane Ethanol Dimethyl Ether Methyl t-Butyl Ether	<u>ALK3</u> 2,2-Dimethoxy Propane gamma-butyrolactone n-Propyl Formate Isopropyl Formate Ethyl Propionate Isopropyl Acetate Methyl Butyrate Methyl Isobutyrate n-Butyl Formate	Propyl Acetate Methyl Lactate Methyl Isopropyl Carbonate 1,2-Epoxybutane 1-Chlorobutane n-Butyl Bromide Trichloroethylene
n-Pentane n-Hexane Iso-Pentane 2,3-Dimethyl Butane 2-Methyl Pentane 3-Methylpentane 2,2,3-Trimethyl Butane 2,4-Dimethyl Pentane 2,2,4-Trimethyl Pentane 2,2-Dimethyl Hexane 2,3,3-trimethylpentane 3,3-dimethylhexane 2,2,3-trimethyl-pentane	<u>ALK4</u> 4,4-dimethylheptane 2,2-dimethylheptane 2,2,4-trimethylhexane Cyclopentane 1,1-dimethylcyclopentane 1,1,2-trimethylcyclopentane 1,1,3-trimethylcyclopentane Isopropyl Alcohol n-Propyl Alcohol Dimethoxy methane Ethyl Butyrate Isobutyl Acetate	Amyl Acetate isoamyl acetate (3-methylbutyl acetate) 2-methyl-1-butyl acetate Isobutyl Isobutyrate n-pentyl propionate Ethyl Lactate Ethylene Glycol Diacetate 1,2-Propylene glycol diacetate Dimethyl Glutarate dihydroxyacetone Vinyl Chloride 1,1-Dichloroethene

2,2,5-Trimethyl Hexane 3,3-Diethyl Pentane 2,4,4-trimethylhexane 3,3-dimethylheptane

n-Heptane n-Octane n-Nonane n-Decane n-Undecane n-Dodecane n-Tridecane n-Tetradecane n-Pentadecane n-C16 2,3-Dimethyl Pentane 2-Methyl Hexane 3-Methyl Hexane 3-ethvlpentane 2,3,4-Trimethyl Pentane 2,3-Dimethyl Hexane 2.4-Dimethyl Hexane 2,5-Dimethyl Hexane 2-Methyl Heptane 3-Methyl Heptane 4-Methyl Heptane 3,4-dimethylhexane 3-Ethvl 2-Methvl Pentane 2,3,5-Trimethyl Hexane 2,4-Dimethyl Heptane 2-Methvl Octane 3,5-Dimethyl Heptane 4-Ethyl Heptane 4-Methvl Octane 2,6-dimethylheptane 2.3-dimethylheptane 2,5-dimethylheptane 3-methyloctane 3.4-dimethylheptane 3-ethylheptane 2,4,6-Trimethyl Heptane 2,4-Dimethyl Octane 2,6-Dimethyl Octane 2-Methyl Nonane 3.4-Diethyl Hexane 3-Methyl Nonane 4-Methyl Nonane 4-Propyl Heptane 2,4,4-trimethylheptane 2,5,5-trimethylheptane 3,3-dimethyloctane

ALK4 (continued) n-Butyl Acetate n-Propyl Propionate s-Butyl Acetate **Butyl** Propionate

# ALK5

trans-1-Methyl-4-Heptyl Cyclohexane Octvl Cvclohexane 1,3,5-Tripropyl Cyclohexane 1-Methyl-2-Octyl Cyclohexane Nonyl Cyclohexane 1,3-Propyl-5-Butyl Cyclohexane 1-Methyl-4-Nonyl Cyclohexane Decyl Cyclohexane Isobutyl Alcohol n-Butyl Alcohol s-Butyl Alcohol Cyclopentanol 2-Pentanol 3-Pentanol Pentyl Alcohol isoamyl alcohol (3-methyl-1butanol) 2-methyl-1-butanol Cyclohexanol 1-Hexanol 2-Hexanol 4-methyl-2-pentanol (methyl isobutyl 3-Methylhexyl Acetate carbinol) 1-Heptanol dimethylpentanol (2,3-dimethyl-1pentanol) 1-Octanol 2-Ethyl-1-Hexanol 2-Octanol 3-Octanol 4-Octanol 5-methyl-1-heptanol trimethylcyclohexanol dimethylheptanol (2,6-dimethyl-2heptanol) 2,6-dimethyl-4-heptanol menthol 8-Methyl-1-Nonanol (Isodecyl Alcohol) 1-decanol 3,7-dimethyl-1-octanol Trimethylnonanol (threo- erythro-); 2,6,8-Trimethyl-4-nonanol Ethylene Glycol Propylene Glycol

Trans-1,2-Dichloroethene 3-Chloropropene trans-1,3-dichloropropene cis-1,3-dichloropropene

2-(2-Ethylhexyloxy) Ethanol 2-(2-Hexyloxyethoxy) Ethanol glycol ether dpnb {1-(2-butoxy-1methylethoxy)-2-propanol} 2-[2-(2-Butoxyethoxy) ethoxy] Ethanol Tripropylene Glycol Monomethyl Ether 3.6.9.12-Tetraoxahexadecan-1-ol n-Propyl Butyrate Ethyl 3-Ethoxy Propionate 2,3-Dimethylbutyl Acetate 2-Methylpentyl Acetate 3-Methylpentyl Acetate 4-Methylpentyl Acetate n-Butyl Butyrate n-Hexvl Acetate methyl amyl acetate (4-methyl-2pentanol acetate) 2,4-Dimethylpentyl Acetate 2-Methylhexyl Acetate 3-Ethylpentyl Acetate 4-Methylhexyl Acetate 5-Methylhexyl Acetate Isoamvl Isobutvrate n-Heptyl Acetate 2,4-Dimethylhexyl Acetate 2-Ethyl-Hexyl Acetate 3,4-Dimethylhexyl Acetate 3.5-Dimethylhexyl Acetate 3-Ethylhexyl Acetate 3-Methylheptyl Aceate 4,5-Dimethylhexyl Acetate 4-Methylheptyl Acetate 5-Methylheptyl Aceate n-Octvl Acetate 2,3,5-Teimethylhexyl Acetate 2,3-Dimethylheptyl Acetate 2,4-Dimethylheptyl Acetate 2,5-Dimethylheptyl Acetate 2-Methyloctyl Acetate 3,5-Dimethylheptyl Acetate 3,6-Dimethylheptyl Acetate 3-Ethylheptyl Acetate 4,5-Dimethylheptyl Acetate

Model Species and Compounds Represented					
ALK5 (continued)					
4,4-dimethyloctane	Glycerol	4,6-Dimethylheptyl Acetate			
2,2-dimethyloctane	1,3-Butanediol	4-Methyloctyl Acetate			
2,2,4-trimethylheptane	1,2-Butandiol	5-Methyloctyl Acetate			
2,2,5-trimethylheptane	1,4-Butanediol	n-Nonyl Acetate			
2,3,6-trimethylheptane	2,3-Butanediol	3,6-Dimethyloctyl Acetate			
2,3-dimethyloctane	pentaerythritol	3-Isopropylheptyl Acetate			
2,5-dimethyloctane	1,2-Dihydroxy Hexane	4,6-Dimethyloctyl Acetate			
2-methyl-3-ethylheptane	2-Methyl-2,4-Pentanediol	3,5,7-Trimethyloctyl Acetate			
4-ethyloctane	2-Ethyl-1,3-hexanediol	3-Ethyl-6-Methyloctyl Acetate			
2,3,4,6-Tetramethyl Heptane	Trimethylene Oxide	4,7-Dimethylnonyl Acetate			
2,6-Dimethyl Nonane	1,3-dioxolane	methyl dodecanoate {methyl laurate}			
3,5-Diethyl Heptane	Tetrahydrofuran				
3-Methyl Decane	Diethyl Ether	2,3,5,7-Tetramethyloctyl Acetate			
4-Methyl Decane	1,4-dioxane	3,5,7-Trimethylnonyl Acetate			
2,3,5,7-Tetramethyl Octane	Alpha-Methyltetrahydrofuran	3,6,8-Trimethylnonyl Acetate			
2,6-Diethyl Octane	Tetrahydropyran	2,4,6,8-Tetramethylnonyl Acetate			
3,6-Dimethyl Decane	Ethyl Isopropyl Ether	3-Ethyl-6,7-Dimethylnonyl Acetate			
3-Methyl Undecane	Methyl n-Butyl Ether	4,7,9-Trimethyldecyl Acetate			
5-Methyl Undecane	Di-n-Propyl Ether	methyl myristate {methyl			
2,3,6-Trimethyl 4-Isopropyl Heptane	Ethyl n-Butyl Ether	tetradecanoate}			
2,4,6,8-Tetramethyl Nonane	Ethyl t-Butyl Ether	2,3,5,6,8-Pentaamethylnonyl Acetate			
3,6-Dimethyl Undecane	Methyl t-Amyl Ether				
3,7-Diethyl Nonane	diisopropyl ether	3,5,7,9-Tetramethyldecyl Acetate			
3-Methyl Dodecane	ethylene glycol diethyl ether; 1,2-	5-Ethyl-3,6,8-Trimethylnonyl			
5-Methyl Dodecane	diethoxyethane	Acetate			
2,4,5,6,8-Pentamethyl Nonane	acetal (1,1-diethoxyethane)	2-Methoxyethyl Acetate			
2-Methyl 3,5-Diisopropyl Heptane	4,4-Dimethyl-3-oxahexane	1-Methoxy-2-Propyl Acetate			
3,7-Dimethyl Dodecane	2-Butyl Tetrahydrofuran	2-Ethoxyethyl Acetate			
3,8-Diethyl Decane	Di-Isobutyl Ether	2-Methyoxy-1-propyl Acetate			
3-Methyl Tridecane	Di-n-butyl Ether	methoxypropanol acetate			
6-Methyl Tridecane	2-methoxy-1-(2-methoxy-1-	Diisopropyl Carbonate			
2,6,8-Trimethyl 4-Isopropyl Nonane		2-Butoxyethyl Acetate			
3,7-Dimethyl Tridecane	Di-n-Pentyl Ether	Dimethyl Adipate			
3,9-Diethyl Undecane	2-Methoxyethanol	2-(2-Ethoxyethoxy) ethyl acetate			
3-Methyl Tetradecane	1-Methoxy-2-Propanol	Dipropylene glycol n-propyl ether			
6-Methyl Tetradecane	2-Ethoxyethanol	isomer #1			
2,7-Dimethyl 3,5-Diisopropyl	2-Methoxy-1-Propanol	Dipropylene glycol methyl ether			
Heptane	3-methoxy-1-propanol	acetate isomer #1			
3-Methyl Pentadecane	Diethylene Glycol	Dipropylene glycol methyl ether			
4,8-Dimethyl Tetradecane	tetrahydro-2-furanmethanol	acetate isomer #2			
7-Methyl Pentadecane	1-Ethoxy-2-Propanol	glyceryl triacetate			
Cyclohexane	2-Propoxyethanol	2-(2-Butoxyethoxy) ethyl acetate			
1,2-dimethylcyclopentane	3-Ethoxy-1-Propanol	1-Hydroxy-2,2,4-Trimethylpentyl-3-			
1,3-Dimethyl Cyclopentane	3-Methoxy-1-Butanol	Isobutyrate			
Cycloheptane	2-(2-Methoxyethoxy) Ethanol	3-Hydroxy-2,2,4-Trimethylpentyl-1-			
Ethyl Cyclopentane	1-Propoxy-2-Propanol (Propylene	Isobutyrate			
Methylcyclohexane	glycol n-propyl ether)	Dimethyl Sebacate			
1,1-Dimethyl Cyclohexane	2-Butoxyethanol	diisopropyl adipate			
1,2,3-trimethylcyclopentane	3 methoxy -3 methyl-Butanol	malic acid			
1,2,4-trimethylcyclopentane	n-propoxypropanol	adipic acid			
1-methyl-3-ethylcyclopentane	2-(2-Ethoxyethoxy) Ethanol	Cyclopentanone			
i mengi s empleyetopentane	2 (2 Emoryomory) Emanor	C, etopenanone			

1,2-dimethylcyclohexane 1,4-dimethylcyclohexane 1,3-Dimethyl Cyclohexane Cyclooctane Ethylcyclohexane Propyl Cyclopentane cis-Hydrindane; Bicyclo[4.3.0]nonane 1.2.3-trimethylcyclohexane 1,3,5-trimethylcyclohexane 1,1,3-Trimethyl Cyclohexane 1-Ethyl-4-Methyl Cyclohexane Propyl Cyclohexane 1,3-Diethyl-Cyclohexane 1,4-Diethyl-Cyclohexane 1-Methyl-3-Isopropyl Cyclohexane Butyl Cyclohexane 1,3-Diethyl-5-Methyl Cyclohexane 1-Ethyl-2-Propyl Cyclohexane Pentvl Cvclohexane 1,3,5-Triethyl Cyclohexane 1-Methyl-4-Pentyl Cyclohexane Hexvl Cvclohexane 1,3-Diethyl-5-Propyl Cyclohexane 1-Methyl-2-Hexyl-Cyclohexane Heptyl Cyclohexane 1,3-Dipropyl-5-Ethyl Cyclohexane

Benzene Nitrobenzene m-Nitrotoluene

Toluene Ethyl Benzene n-Propyl Benzene Isopropyl Benzene (cumene) C10 Monosubstituted Benzenes t-Butyl Benzene C11 Monosubstituted Benzenes

m-Xylene o-Xylene p-Xylene m-Ethyl Toluene o-Ethyl Toluene p-Ethyl Toluene m-c10 disubstituted benzenes o-c10 disubstituted benzenes p-c10 disubstituted benzenes

ALK5 (continued) Dipropylene Glycol Isomer (1-[2hydroxypropyl]-2-propanol) triethylene glycol 1-tert-Butoxy-2-Propanol 2-tert-Butoxy-1-Propanol n-Butoxy-2-Propanol (Propylene Glycol n-Butyl Ether) 2-(2-Propoxyethoxy) ethanol Dipropylene Glycol Methyl Ether isomer (1-methoxy-2-[2hydroxypropoxy]-propane) Dipropylene Glycol Methyl Ether isomer (2-[2-methoxypropoxy]-1propanol) 2-[2-(2-Methoxyethoxy) ethoxy] ethanol 2-Hexyloxyethanol 2,2,4-Trimethyl-1,3-Pentanediol 2-(2-Butoxyethoxy)-Ethanol dipropylene glycol ethyl ether 2-[2-(2-Ethoxyethoxy) ethoxy] Ethanol tetraethylene glycol 1-(butoxyethoxy)-2-propanol 2-[2-(2-Propoxyethoxy) ethoxy] Ethanol 2,5,8,11-Tetraoxatridecan-13-ol

#### **BENZENE**

Monochlorobenzene p-Dichlorobenzene Hexafluorobenzene

## <u>ARO1</u>

C12 Monosubstituted Benzenes C13 Monosubstituted Benzenes C14 Monosubstituted Benzenes C15 Monosubstituted Benzenes C16 Monosubstituted Benzenes Benzyl alcohol Methoxybenzene; Anisole

## ARO2

o-c14 disubstituted benzenes p-c14 disubstituted benzenes m-c15 disubstituted benzenes p-c15 disubstituted benzenes m-c16 disubstituted benzenes o-c16 disubstituted benzenes p-c16 disubstituted benzenes 1,2,3-Trimethyl Benzene Cyclohexanone 2-propyl cyclohexanone 4-propyl cyclohexanone 2-Nonanone Di-isobutyl ketone (2,6-dimethyl-4heptanone) Camphor 2-Decanone 2,6,8-trimethyl-4-nonanone; Isobutyl heptyl ketone Methylamine **Dimethyl Amine** Ethyl Amine Trimethyl Amine **Triethyl Amine** Ethanolamine Dimethylaminoethanol 2-amino-1-butanol 2-Amino-2-Methyl-1-Propanol **Diethanol** Amine Triethanolamine triisopropanolamine Acrylonitrile Dimethyl Sulfoxide EPTC (S-Ethyl Dipropylthiocarbamate) Molinate Pebulate

Benzotrifluoride p-Trifluoromethyl-Cl-Benzene

2-Phenoxyethanol; Ethylene glycol phenyl ether Phthalic Anhydride 1,2-Diacetyl benzene Diethyl Phthalate Dibutyl phthalate Thiobencarb

1,2,4-c13 trisubstituted benzenes 1,3,5-c13 trisubstituted benzenes 1,2,3-c14 trisubstituted benzenes 1,2,4-c14 trisubstituted benzenes 1,3,5-c14 trisubstituted benzenes 1,2,3-c15 trisubstituted benzenes 1,2,4-c15 trisubstituted benzenes 1,3,5-c15 trisubstituted benzenes

1,2,3-c16 trisubstituted benzenes

1-methyl-4-isopropylbenzene (pcymene)

m-c11 disubstituted benzenes o-c11 disubstituted benzenes p-c11 disubstituted benzenes m-c12 disubstituted benzenes o-c12 disubstituted benzenes m-c13 disubstituted benzenes o-c13 disubstituted benzenes p-c13 disubstituted benzenes m-c14 disubstituted benzenes ARO2 (continued) 1,2,4-Trimethyl Benzene 1,3,5-Trimethyl Benzene 1,2,3-c10 trisubstituted benzenes 1,2,4-c10 trisubstituted benzenes 1,3,5-c10 trisubstituted benzenes 1,2,3-c11 trisubstituted benzenes 1,2,4-c11 trisubstituted benzenes 1,2,3-c12 trisubstituted benzenes 1,2,4-c12 trisubstituted benzenes 1,2,4-c12 trisubstituted benzenes 1,2,4-c12 trisubstituted benzenes 1,2,4-c12 trisubstituted benzenes 1,2,4-c13 trisubstituted benzenes

1,2,4-c16 trisubstituted benzenes 1,3,5-c16 trisubstituted benzenes Naphthalene Tetralin Methyl Naphthalenes 2,3-Dimethyl Naphthalene Furan 2-methyl furan 3-methyl furan 2,5-dimethyl furan

# <u>ETHENE</u>

Ethene

## OLE1

Propene 1-Butene 1-Pentene 3-Methyl-1-Butene 1-Hexene 3,3-Dimethyl-1-Butene 3-Methyl-1-Pentene 4-Methyl-1-Pentene 1-Heptene 3,4-dimethyl-1-pentene 3-methyl-1-hexene

# Isobutene

2-Methvl-1-Butene 2,3-Dimethyl-1-Butene 2-Ethyl-1-Butene 2-Methyl-1-Pentene 2,4-dimethyl-1-pentene 2,3-dimethyl-1-pentene 3,3-dimethyl-1-pentene 2-methyl-1-hexene 2,3,3-trimethyl-1-Butene 3-Methyl-2-Isopropyl-1-Butene 4,4-dimethyl-1-pentene cis-2-Butene trans-2-Butene 2-Methyl-2-Butene cis-2-Pentene trans-2-Pentene 3-methyl-trans-2-pentene 2,3-Dimethyl-2-Butene 2-Methyl-2-Pentene Cis-2-Hexene Cis-3-Hexene

1-Octene 2,4,4-trimethyl-1-pentene 1-Nonene 1-Decene 1-Undecene 1-Dodecene 1-Tridecene 1-Tridecene 1-Tetradecene 1,2-propadiene (allene) Methyl Acetylene Ethyl Acetylene

## OLE2

2.4-dimethyl-2-pentene 2-methyl-2-hexene 3-ethyl-2-pentene 3-methyl-trans-3-hexene cis-2-heptene 2-Methyl-trans-3-Hexene 3-methyl-cis-3-hexene 3,4-dimethyl-cis-2-pentene 2,3-Dimethyl-2-Pentene cis-3-Heptene trans 4,4-dimethyl-2-Pentene Trans-2-Heptene Trans-3-Heptene trans-2-octene 2-Methyl-2-heptene cis-4-Octene Trans 2,2-Dimethyl 3-Hexene Trans 2,5-Dimethyl 3-Hexene Trans-3-Octene Trans-4-Octene 2,4,4-trimethyl-2-Pentene Trans-4-Nonene

Acrylic Acid Methyl Acrylate Vinyl Acetate Ethyl Acrylate hydroxypropyl acrylate n-butyl acrylate isobutyl acrylate 2-Ethyl-Hexyl Acrylate N-Methyl-2-Pyrrolidone 2-(Cl-methyl)-3-Cl-Propene

Trans-5-Tetradecene Trans-5-Pentadecene Cyclopentene 3-methylcyclopentene 1-Methyl cyclopentene Cyclohexene 1-Methyl Cyclohexene 4-Methyl Cyclohexene 1,2-Dimethyl Cyclohexene 1.2-Butadiene 1.3-Butadiene Trans 1,3-Pentadiene 1.4-Pentadiene 1,2-Pentadiene 3-Methyl-1,2-Butadiene Trans 1,4-Hexadiene Stvrene b-Methyl Styrene 1,3-butadiyne 2-Butyne Methacrylic Acid 2-Methyl-3-Butene-2-ol

Cis-3-Methyl-2-Pentene Trans 3-Methyl-2-Pentene Trans 4-Methyl-2-Pentene Trans-2-Hexene Trans-3-Hexene 4,4-dimethyl-cis-2-pentene <u>OLE2</u> (continued) 3,4-Diethyl-2-Hexene Cis-5-Decene Trans-4-Decene Trans-5-Undecene Trans-5-Dodecene Trans-5-Tridecene

**β**-Pinene

d-Limonene

Methyl Methacrylate Ethyl Methacrylate Butyl Methacrylate Isobutyl Methacrylate

#### ISOPRENE Isoprene

<u>TERP</u>

3-Carene α-Pinene <u>1</u>

Sabinene  $\alpha$ -terpineol

ACETYLEN Acetylene <u>HCHO</u> Formaldehyde <u>CCHO</u> Acetaldehyde

<u>RCHO</u> 3-Methylbutanal (Isovaleraldehyde) Heptanal

Propionaldehyde3-Methylbutanal (Isovaler2-MethylpropanalPentanal (Valeraldehyde)ButanalGlutaraldehyde2,2-Dimethylpropanal (pivaldehyde)Hexanal

ACET Acetone

HCOOH

Formic Acid

RCOOH

MGLY

Methyl Glyoxal

BACL

Methyl Ethyl Ketone 2-Pentanone 3-Pentanone <u>MEK</u> Methyl Isopropyl Ketone 2,4-pentanedione Methyl t-Butyl Ketone

Hydroxy Acetone Diacetone Alcohol

2-methyl-hexanal

Octanal

4-Methyl-2-Pentanone Methyl n-Butyl Ketone 2-Heptanone

> <u>MEOH</u> Methanol

Glycolic Acid Propionic Acid

> <u>GLY</u> Glyoxal

Biacetyl Methyl Nitrite

> <u>CRES</u> o-Cresol

<u>PROD2</u> 2-Methyl-3-Hexanone Di-Isopropyl Ketone

isobutyric acid

Chloroacetaldehyde

Chloropicrin

butanoic acid

2-Methyl-3-Hexanone3-Methyl-2-HexanoneDi-Isopropyl Ketone2-Octanone5-Methyl-2-HexanoneMethoxy Acetone

<u>CCOOH</u> Acetic Acid

3-Methylbutanoic acid 2-Ethyl Hexanoic Acid

Benzaldehyde

BALD

247

Model Species and Compounds Represented				
	MACR			
Acrolein	Methacrolein			
	IPRD			
Crotonaldehyde	Hydroxy Methacrolein			
	MVK			
Methylvinyl ketone	1-nonene-4-one			

[a] These compounds are ozone inhibitors. These are treated as inert since this is a less bad approximation than representing them using reactive model species.

# APPENDIX C. MECHANISM EVALUATION TABULATIONS AND PLOTS

This appendix contains the plots of the results of the model simulations of the environmental chamber experiments. The data presented in these plots are described in the "Data Presented" subsection of the "Mechanism Evaluation" section of the report. Reference is made to Table C-1, which contains the list of environmental chamber experiments used in this mechanism evaluation. Because of its size, this table is available only as supplementary material in the Excel file that also contains the tabulations in the other appendices to this report. This is described in Appendix D.

Table C-1.List of environmental chamber experiments used in the mechanism evaluation.(Available in electronic form only)

Because of the size of this table, it is only available in as supplementary material in electronic form. See Appendix D.

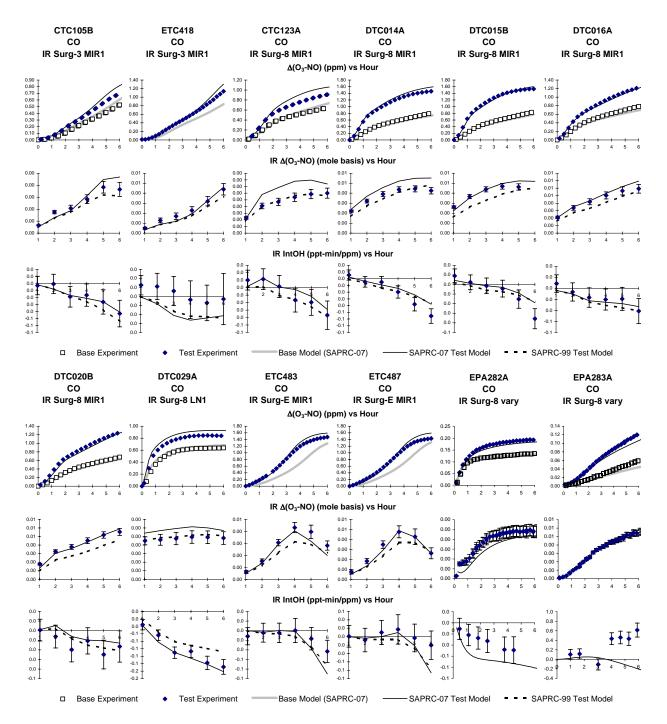


Figure C-1. Plots of experimental and calculated environmental chamber reactivity results for carbon monoxide.

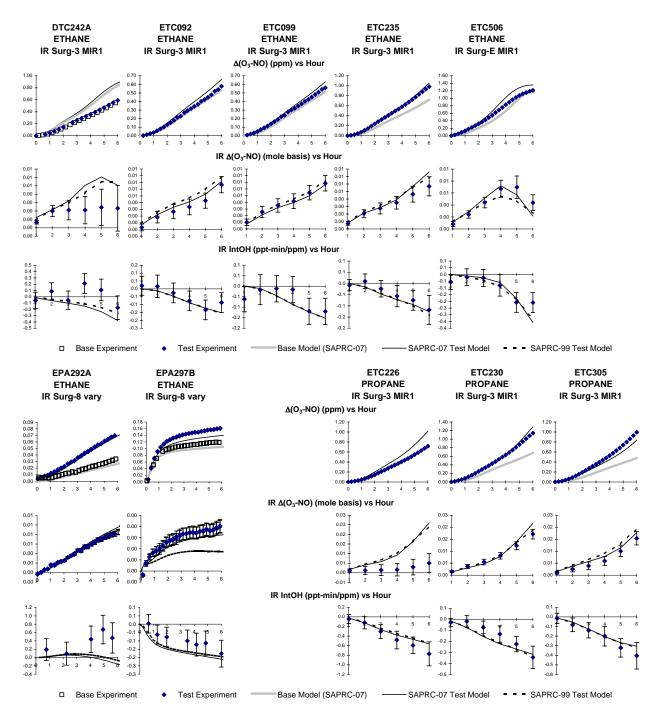


Figure C-2. Plots of experimental and calculated environmental chamber reactivity results for ethane and propane

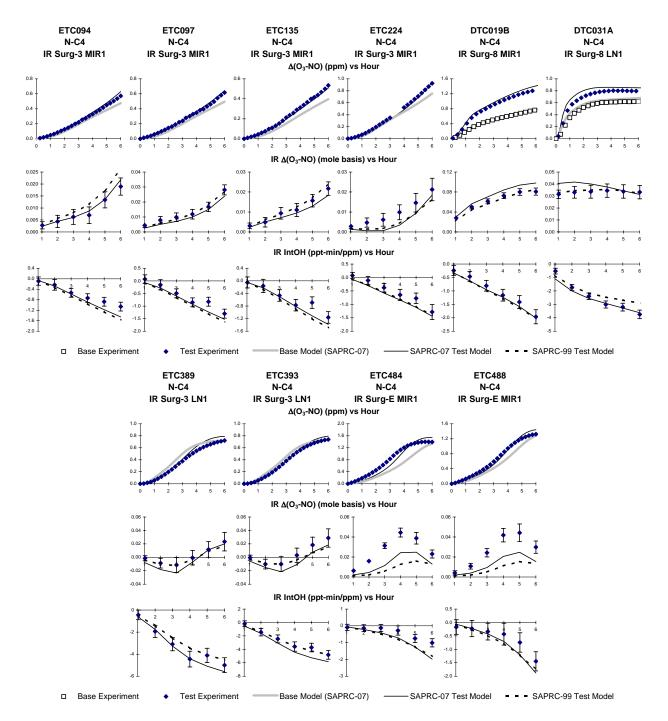


Figure C-3. Plots of experimental and calculated environmental chamber reactivity results for nbutane

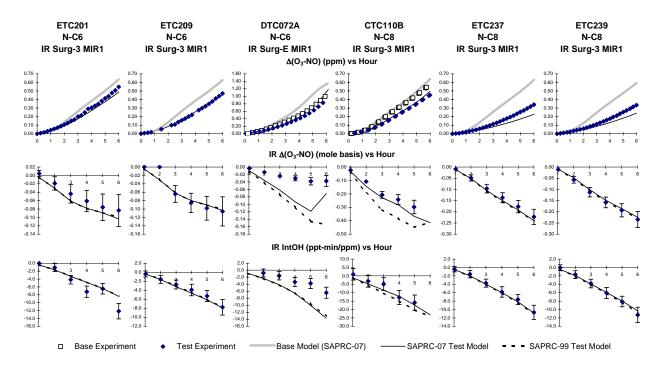


Figure C-4. Plots of experimental and calculated environmental chamber reactivity results for nhexane and the Surg-3 MIR1 experiments for n-octane.

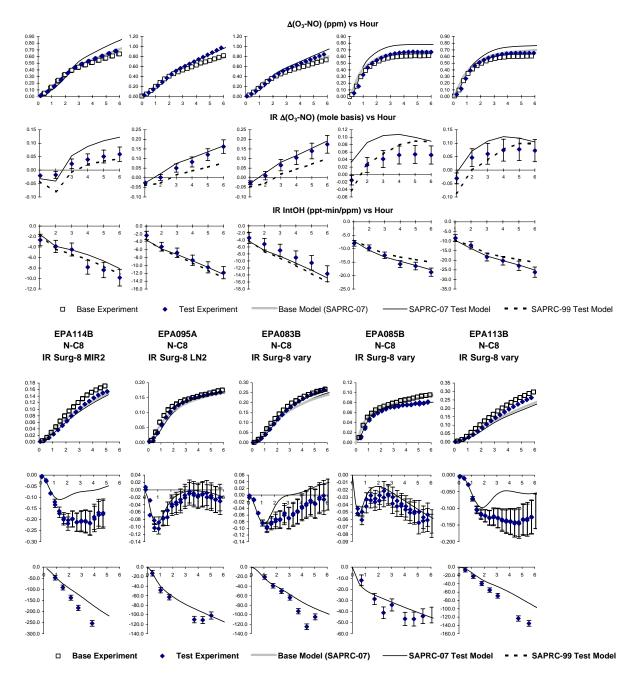


Figure C-5. Plots of experimental and calculated environmental chamber reactivity results for noctane (excluding the Surg-3 MIR1 experiments, which are on Figure C-4).

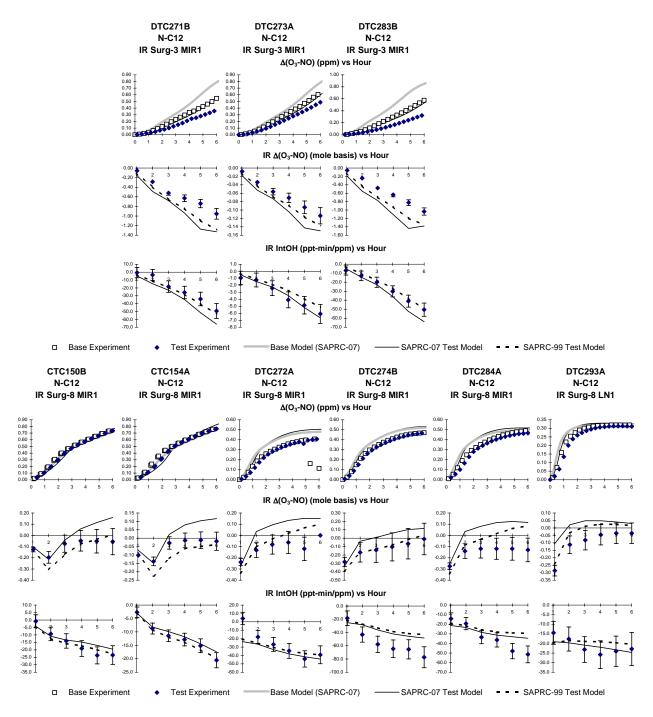


Figure C-6. Plots of experimental and calculated environmental chamber reactivity results for n-dodecane.

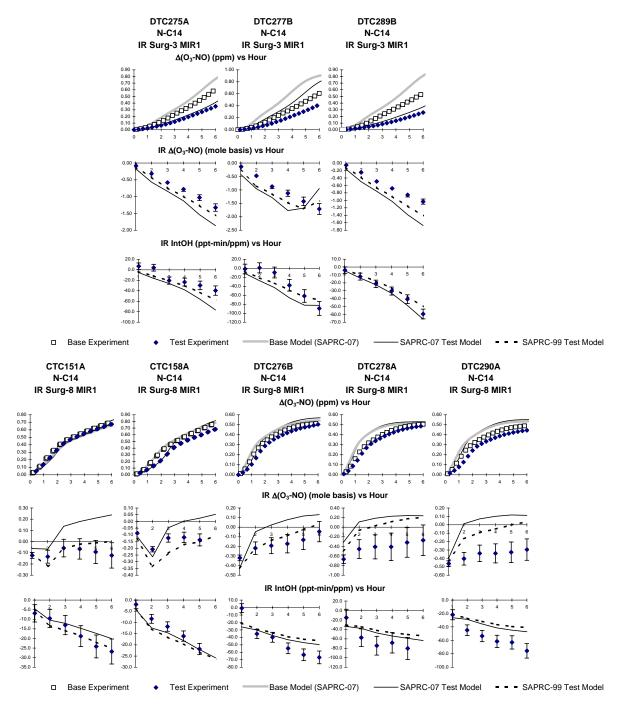


Figure C-7. Plots of experimental and calculated environmental chamber reactivity results for n-tetradecane

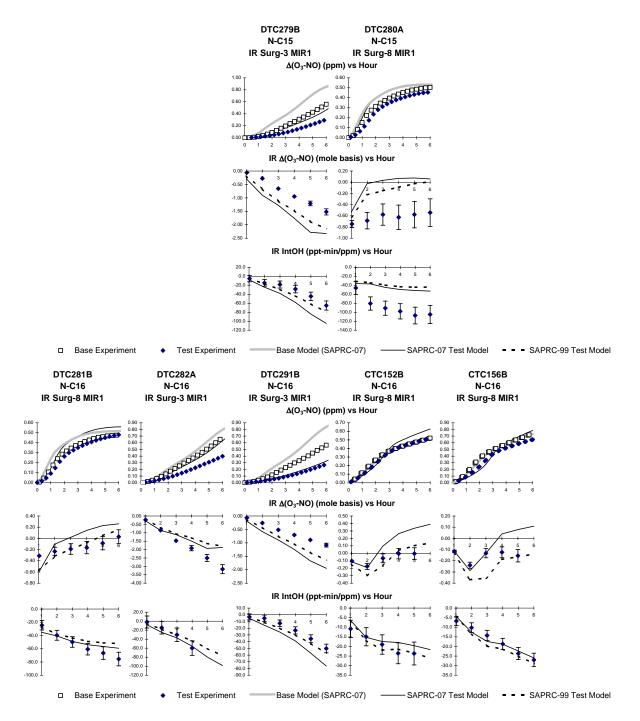


Figure C-8. Plots of experimental and calculated environmental chamber reactivity results for n-pentadecane and n-hexadecane.

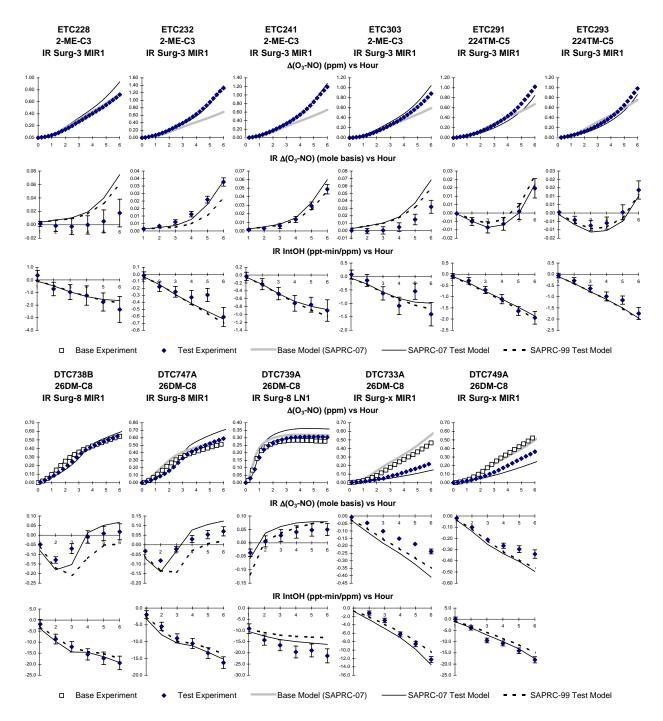


Figure C-9. Plots of experimental and calculated environmental chamber reactivity results for isobutane, 2,2,4-trimethyl pentane, and 2,6-dimethyl octane.

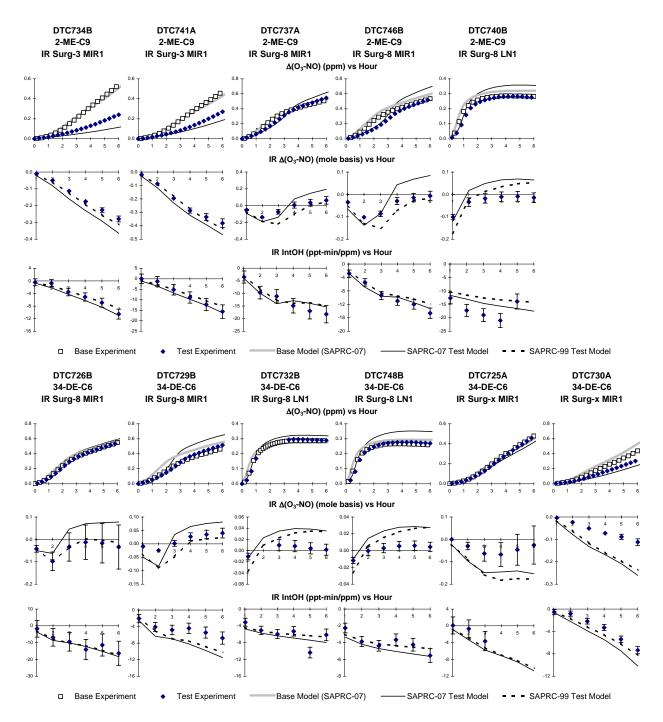


Figure C-10. Plots of experimental and calculated environmental chamber reactivity results for 2methyl nonane and 3,4-diethyl hexane.

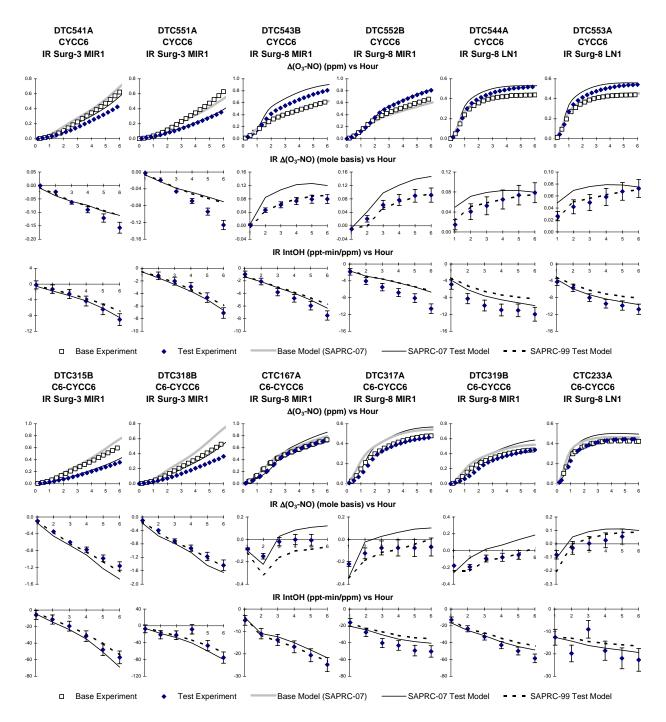


Figure C-11. Plots of experimental and calculated environmental chamber reactivity results for cyclohexane and hexyl cyclohexane.

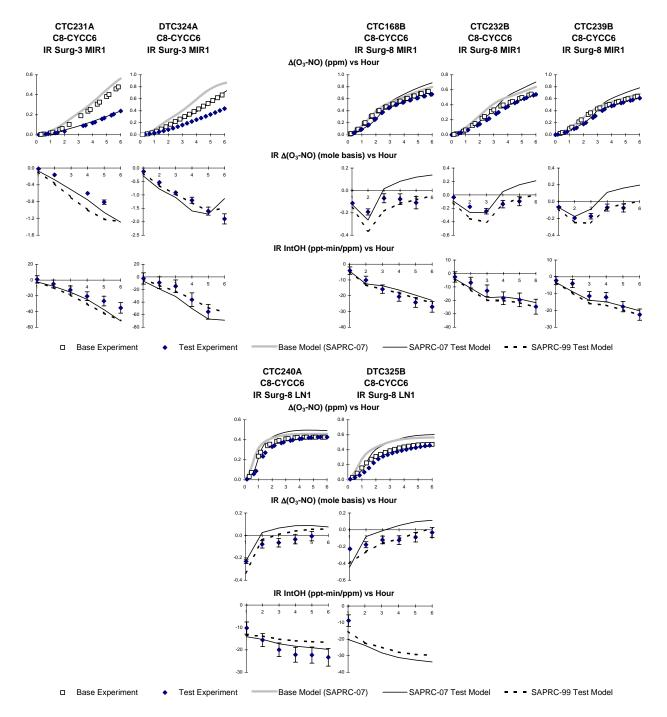


Figure C-12. Plots of experimental and calculated environmental chamber reactivity results for octyl cyclohexane.

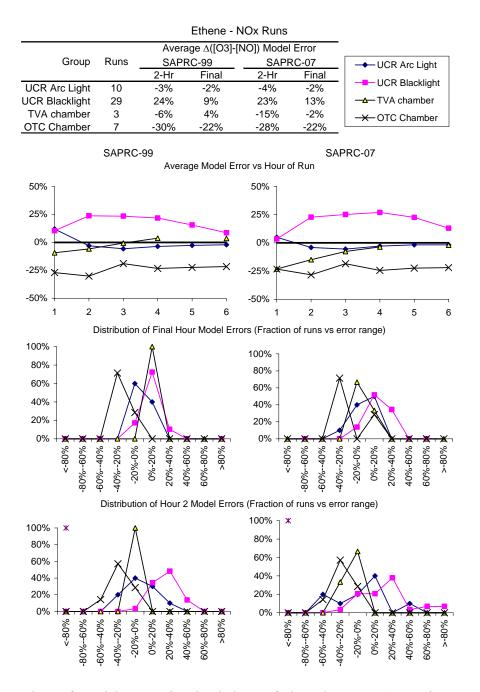


Figure C-13. Plots of model errors in simulations of the ethene -  $NO_x$  environmental chamber experiments.

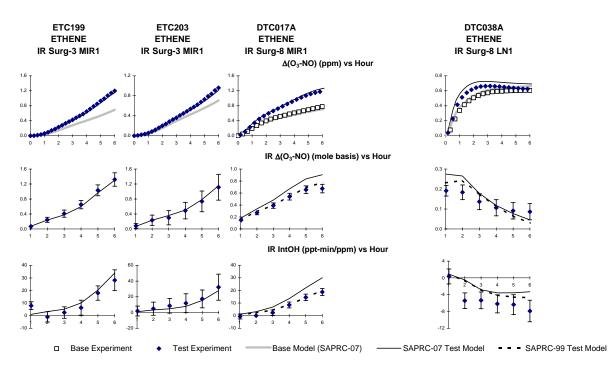
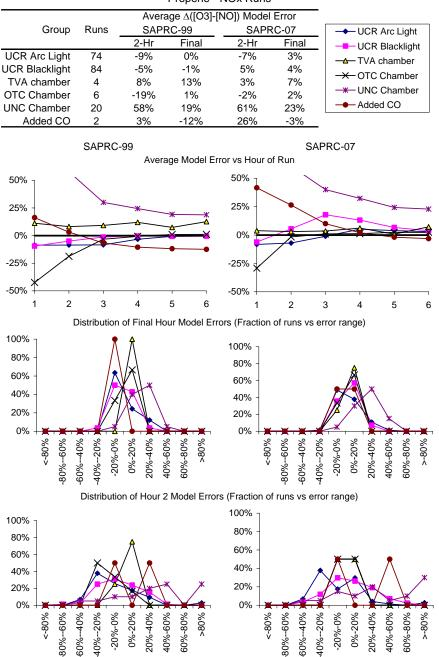


Figure C-14. Plots of experimental and calculated environmental chamber reactivity results for ethene.



Propene - NOx Runs

Figure C-15. Plots of model errors in simulations of the propene -  $NO_x$  environmental chamber experiments.

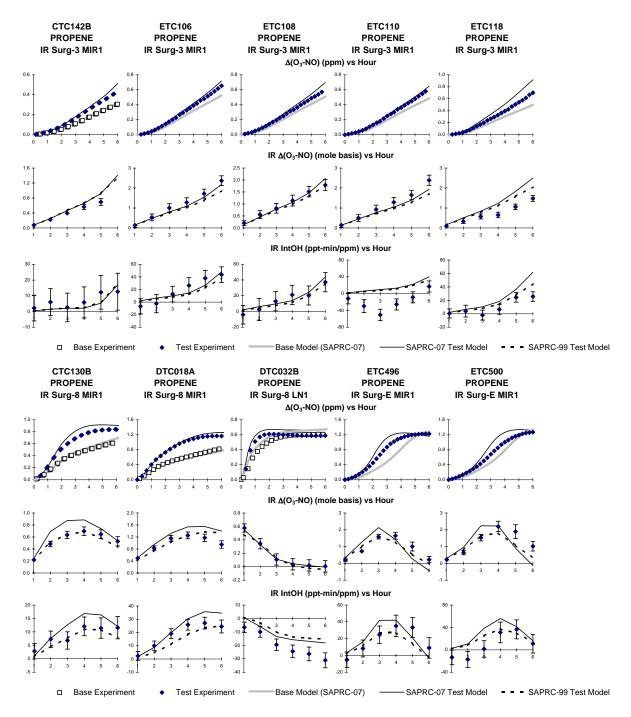
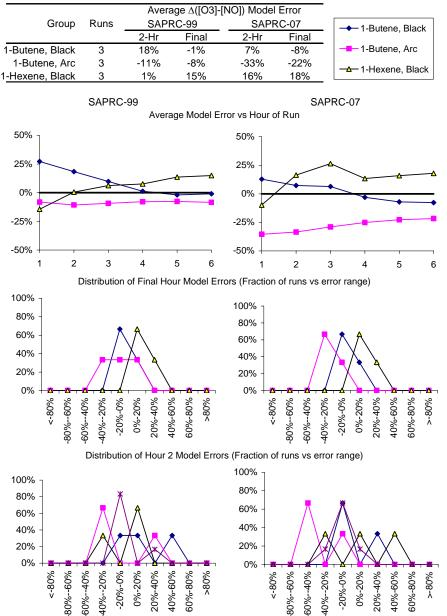
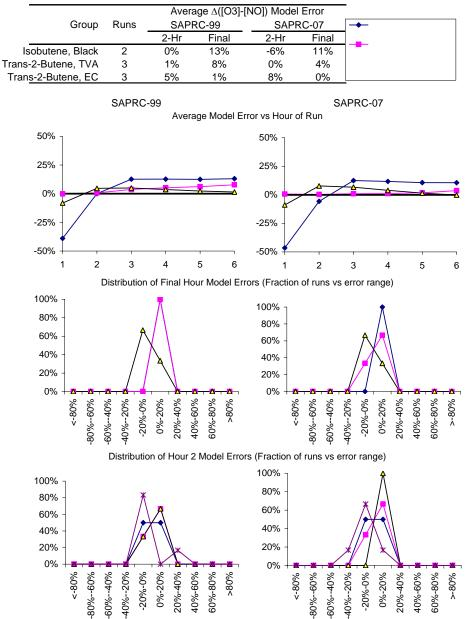


Figure C-16. Plots of experimental and calculated environmental chamber reactivity results for propene.



1-Butene - NOx and 1-Hexene - NOx Runs

Figure C-17. Plots of model errors in simulations of the 1-buteme and 1-hexene -  $NO_x$  environmental chamber experiments.



Trans-2-Butene - NOx and Isobutene - NOx

Figure C-18. Plots of model errors in simulations of the trans-2-butene and isobutene -  $NO_x$  environmental chamber experiments.

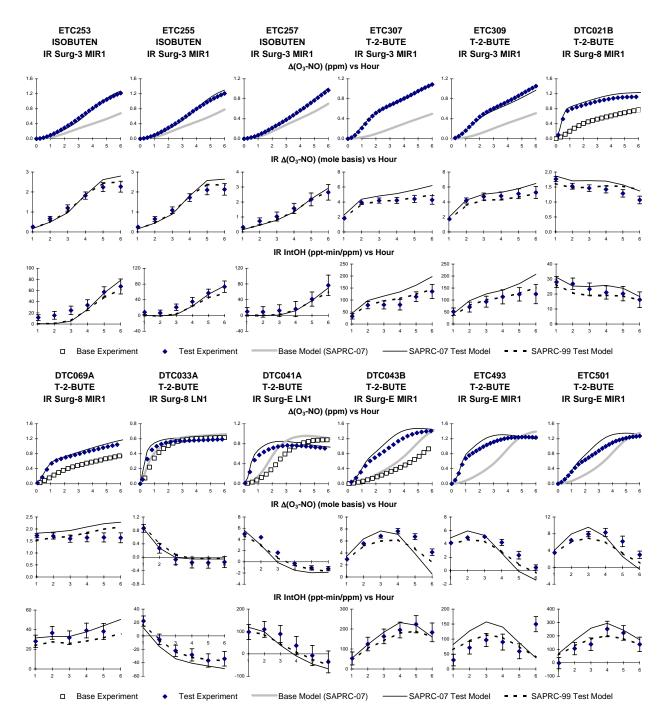


Figure C-19. Plots of experimental and calculated environmental chamber reactivity results for isobutene and trans-2-butene.

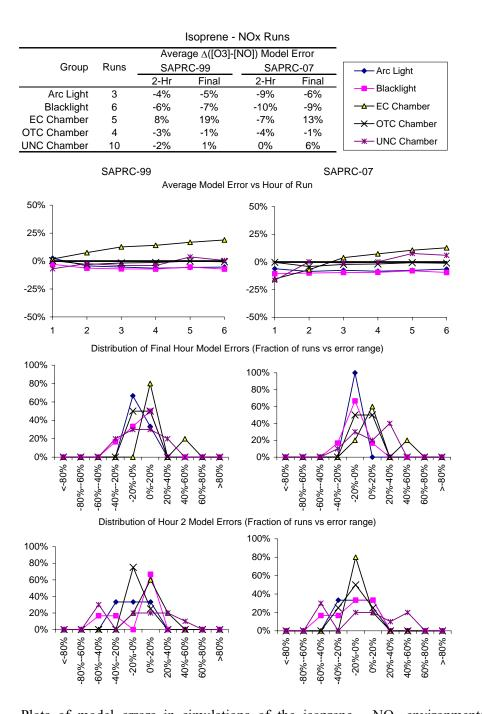


Figure C-20. Plots of model errors in simulations of the isoprene -  $NO_x$  environmental chamber experiments.

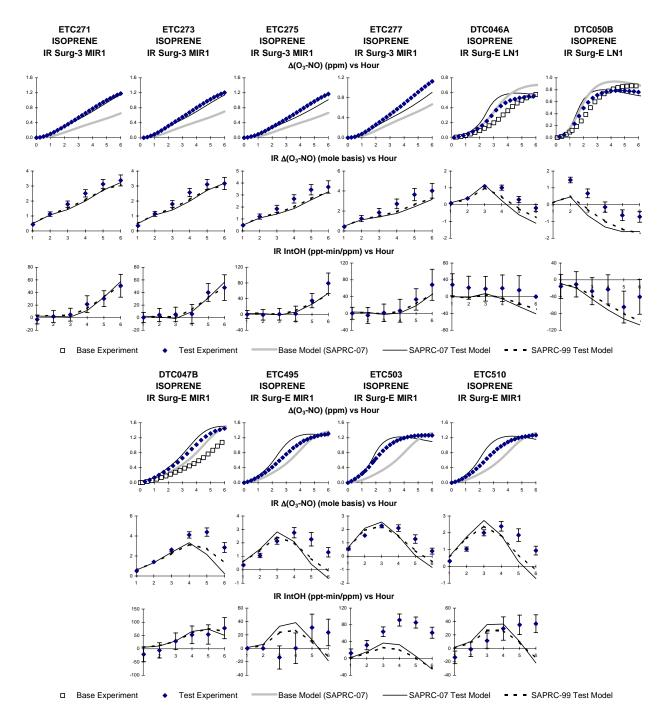
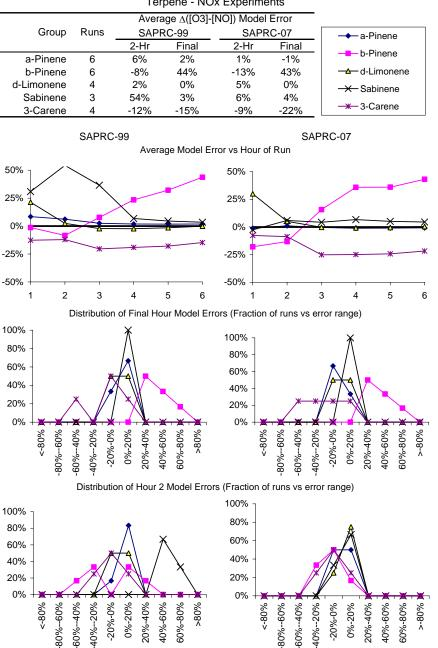


Figure C-21. Plots of experimental and calculated environmental chamber reactivity results for isoprene



Terpene - NOx Experiments

Figure C-22. Plots of model errors in simulations of the terpene - NO_x environmental chamber experiments.

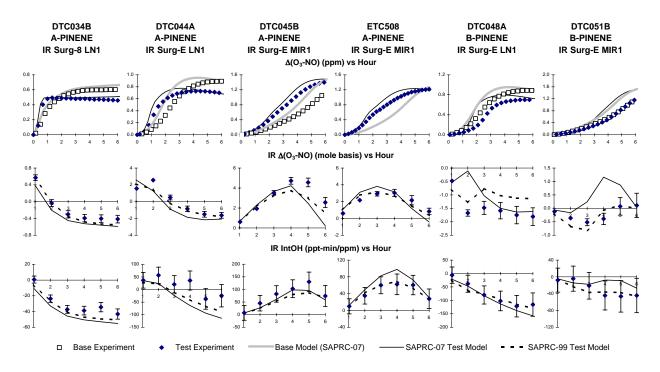


Figure C-23. Plots of experimental and calculated environmental chamber reactivity results for  $\alpha$ - and  $\beta$ -pinene.

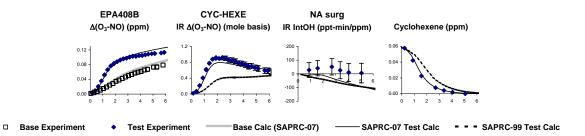


Figure C-24. Plots of experimental and calculated environmental chamber reactivity results for cyclohexene.

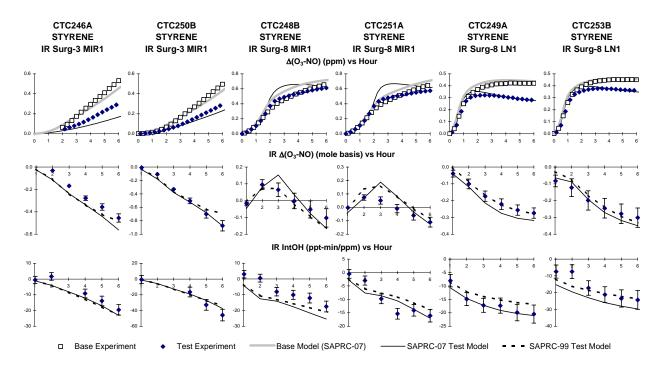
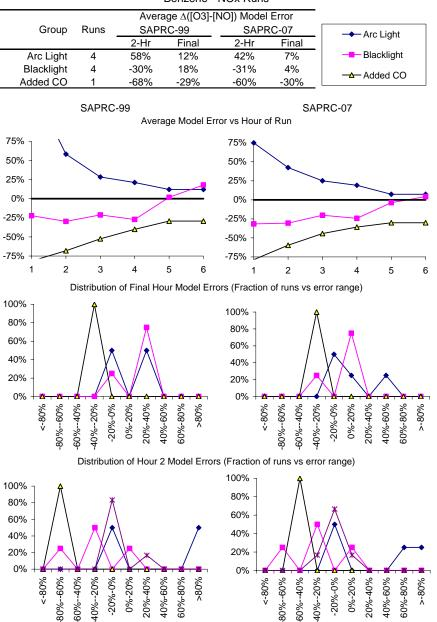


Figure C-25. Plots of experimental and calculated environmental chamber reactivity results for styrene.



Benzene - NOx Runs

Figure C-26. Plots of model errors in simulations of the benzene and benzene + CO - NO_x environmental chamber experiments.

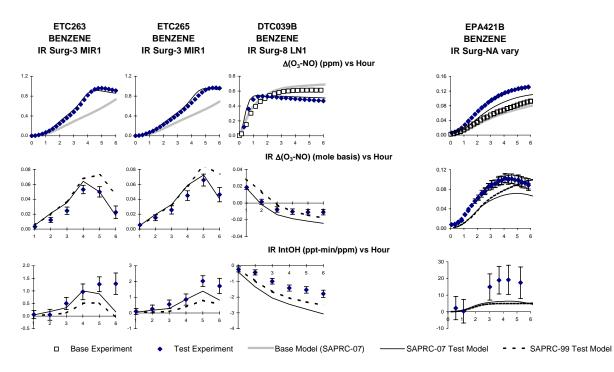
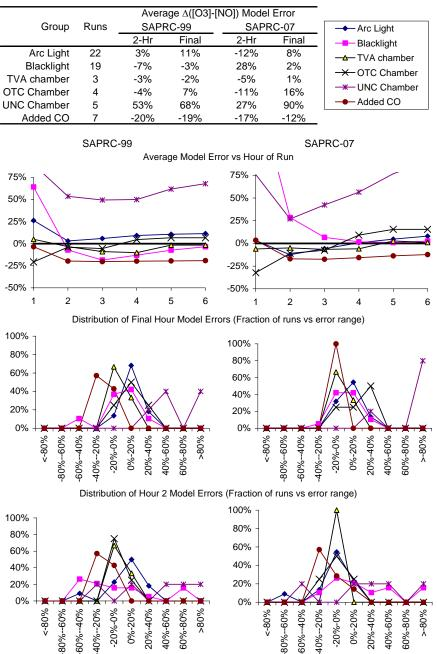


Figure C-27. Plots of experimental and calculated environmental chamber reactivity results for benzene.



Toluene - NOx Runs

Figure C-28. Plots of model errors in simulations of the toluene and toluene + CO - NO_x environmental chamber experiments.

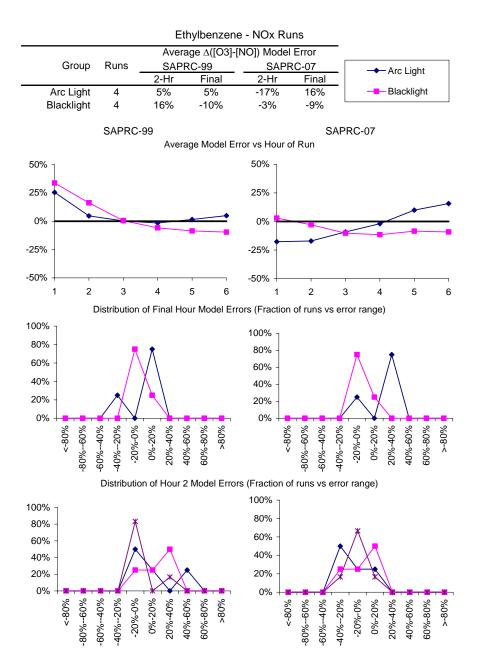


Figure C-29. Plots of model errors in simulations of the ethylbenzene -  $NO_x$  environmental chamber experiments.

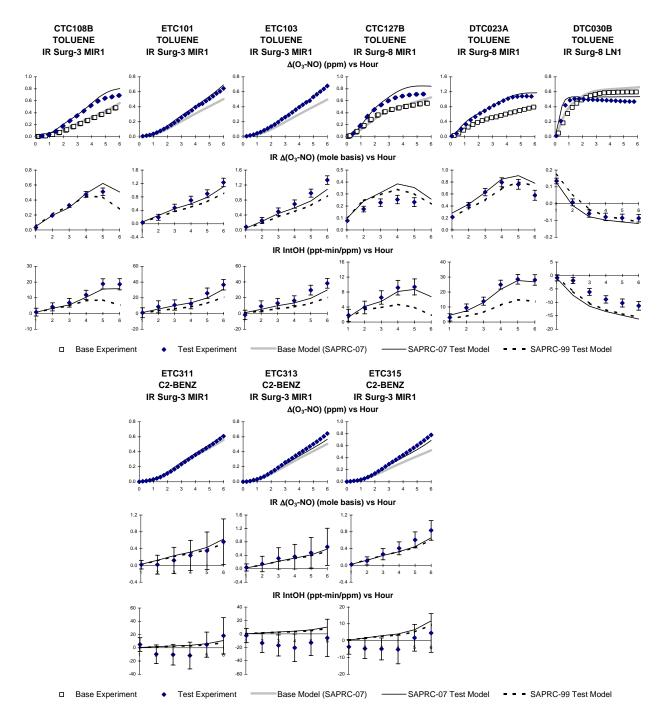
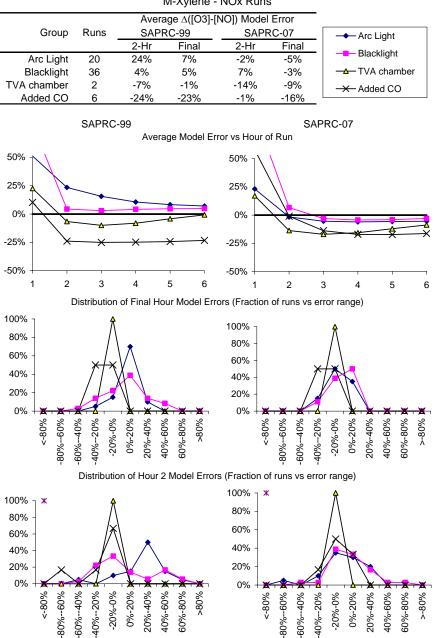


Figure C-30. Plots of experimental and calculated environmental chamber reactivity results for toluene and ethylbenzene.



M-Xylene - NOx Runs

Figure C-31. Plots of model errors in simulations of the m-xylene and m-xylene + CO - NO_x environmental chamber experiments.

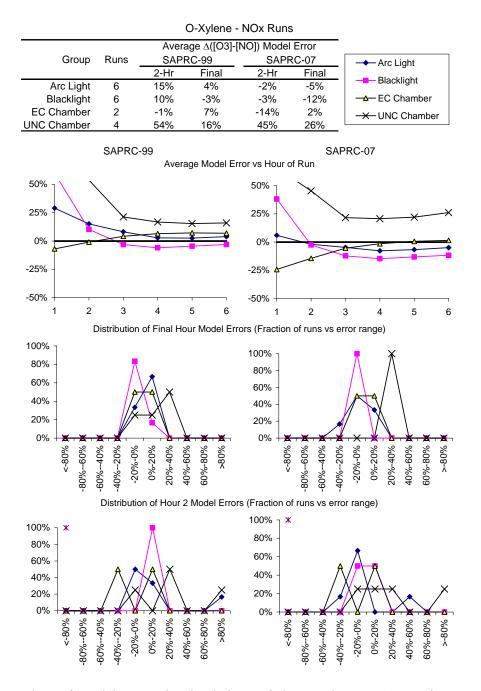


Figure C-32. Plots of model errors in simulations of the o-xylene -  $NO_x$  environmental chamber experiments.

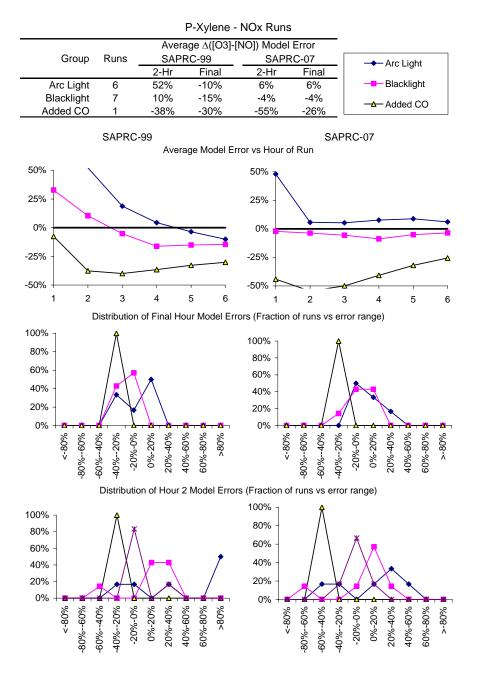


Figure C-33. Plots of model errors in simulations of the p-xylene -  $NO_x$  environmental chamber experiments.

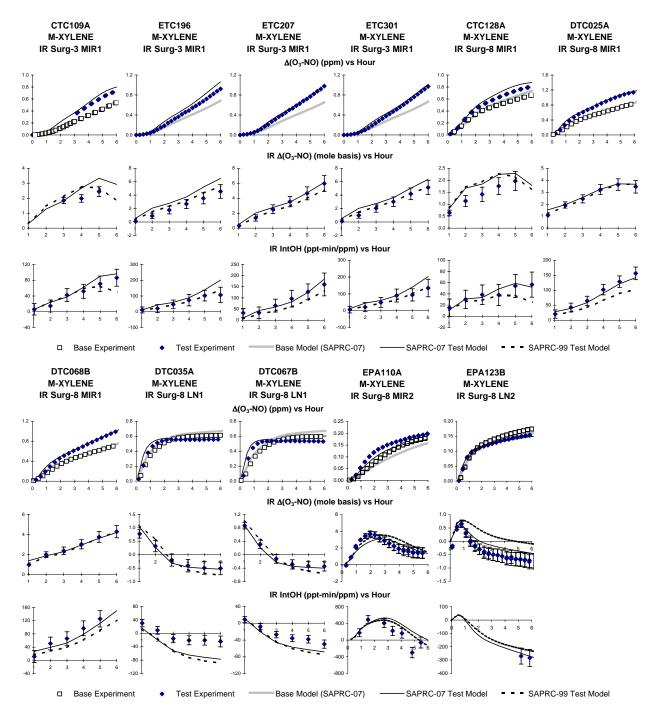


Figure C-34. Plots of experimental and calculated environmental chamber reactivity results for mxylene (additional experiments shown on Figure C-35).

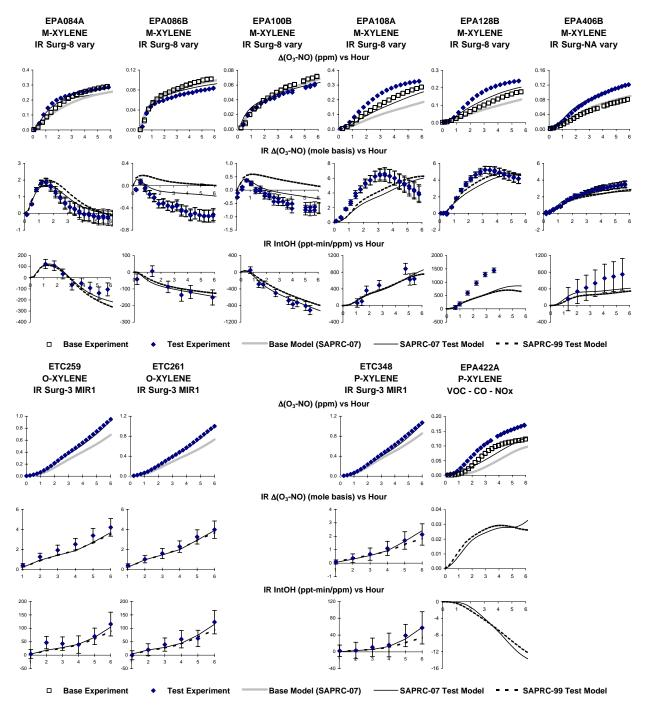


Figure C-35. Plots of experimental and calculated environmental chamber reactivity results for mxylene (with variable surrogate conditions), o-xylene, and p-xylene.

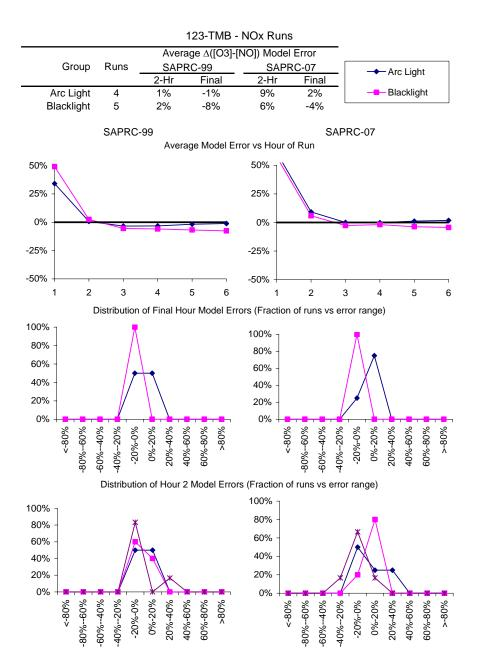
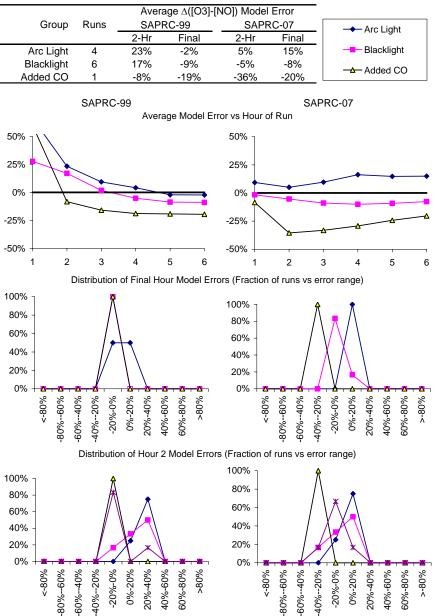


Figure C-36. Plots of model errors in simulations of the 1,2,3-trimethylbenzene - NO_x environmental chamber experiments.



124-TMB - NOx Runs

Figure C-37. Plots of model errors in simulations of the 1,2,4-trimethylbenzene -  $NO_x$  environmental chamber experiments.

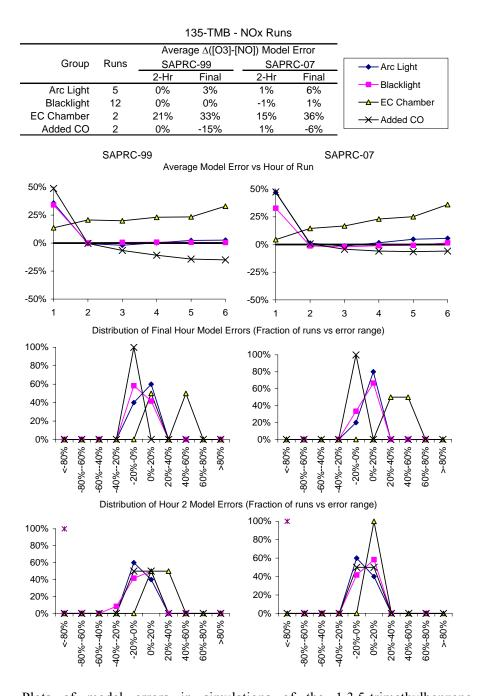


Figure C-38. Plots of model errors in simulations of the 1,3,5-trimethylbenzene and 1,3,5-trimethylbenzene +  $CO - NO_x$  environmental chamber experiments.

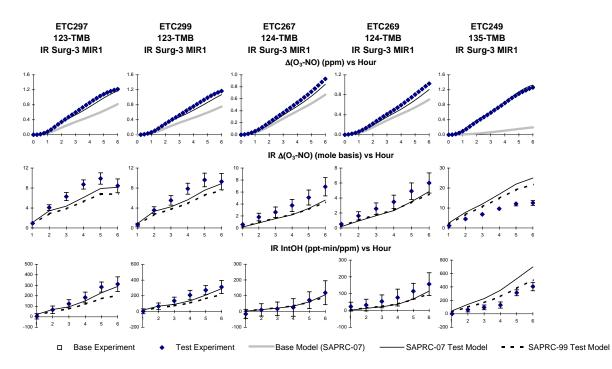
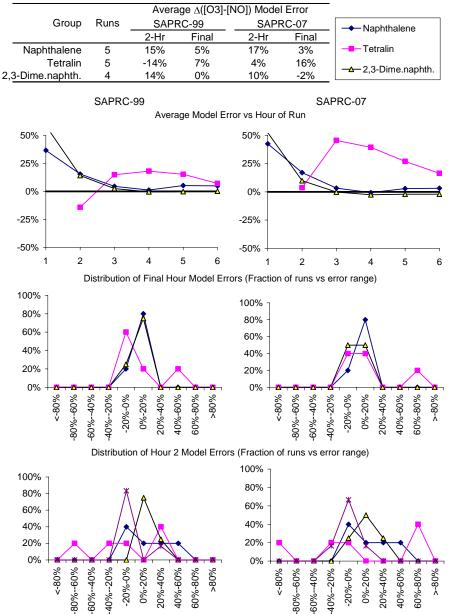


Figure C-39. Plots of experimental and calculated environmental chamber reactivity results for 1,2,3-, 1,2,4- and 1,3,4-trimethylbenzenes.



Naphtlanenes and Tetralin NOx Experiments

Figure C-40. Plots of model errors in simulations of the naphthalene, 2,3-dimethylnaphthalene, and tetralin -  $NO_x$  environmental chamber experiments.

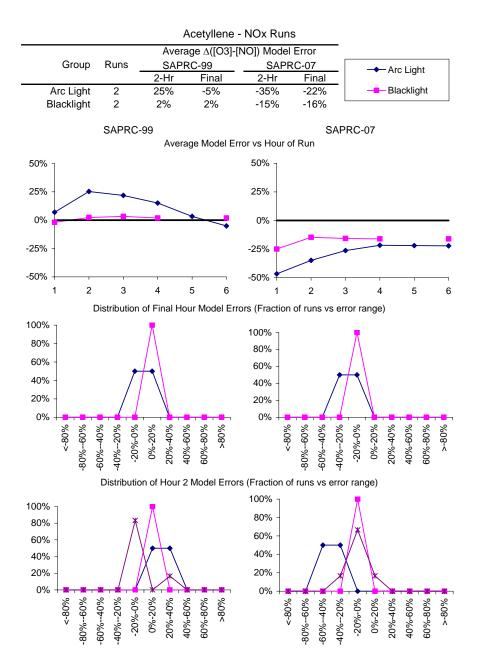


Figure C-41. Plots of model errors in simulations of the acetylene -  $NO_x$  environmental chamber experiments.

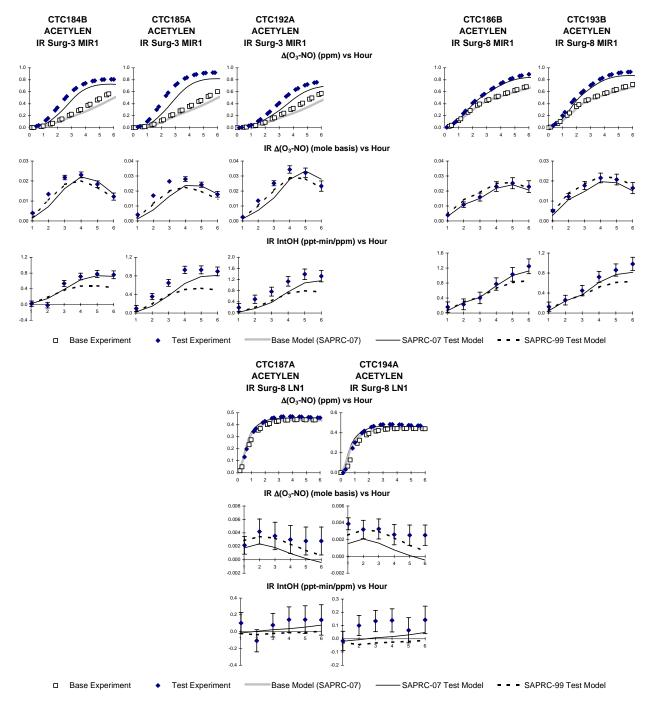


Figure C-42. Plots of experimental and calculated environmental chamber reactivity results for acetylene.

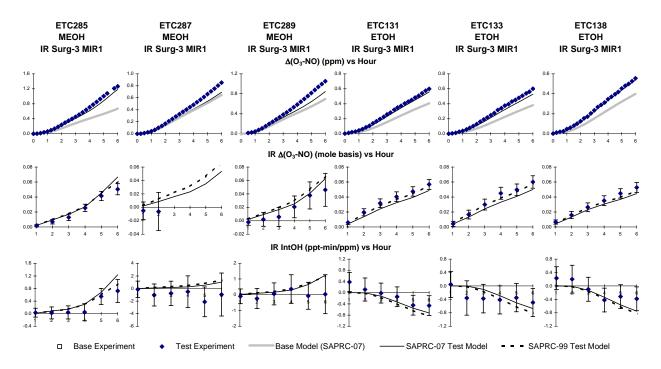


Figure C-43. Plots of experimental and calculated environmental chamber reactivity results for methanol and ethanol.

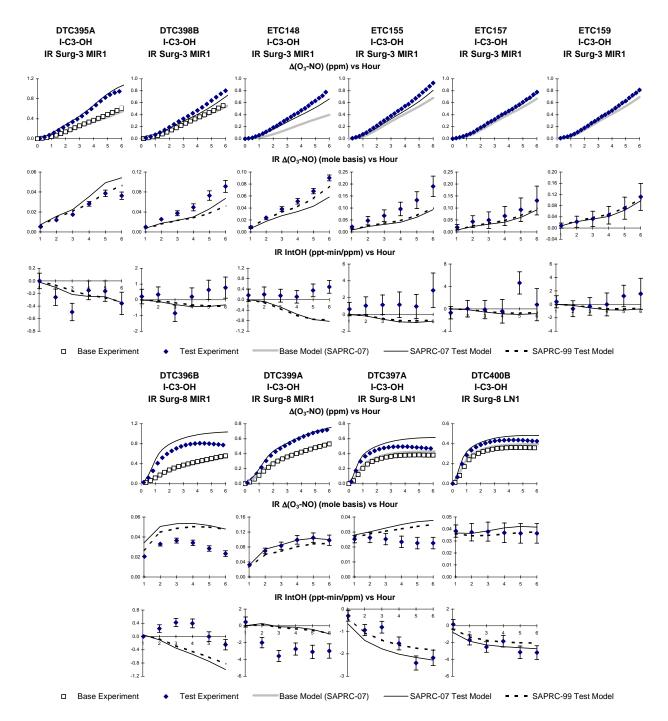


Figure C-44. Plots of experimental and calculated environmental chamber reactivity results for isopropyl alcohol.

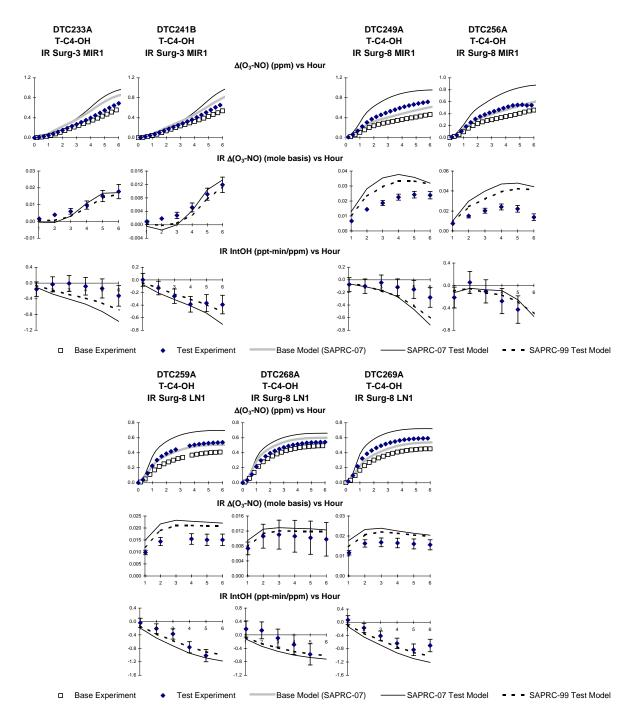


Figure C-45. Plots of experimental and calculated environmental chamber reactivity results for t-butyl alcohol.

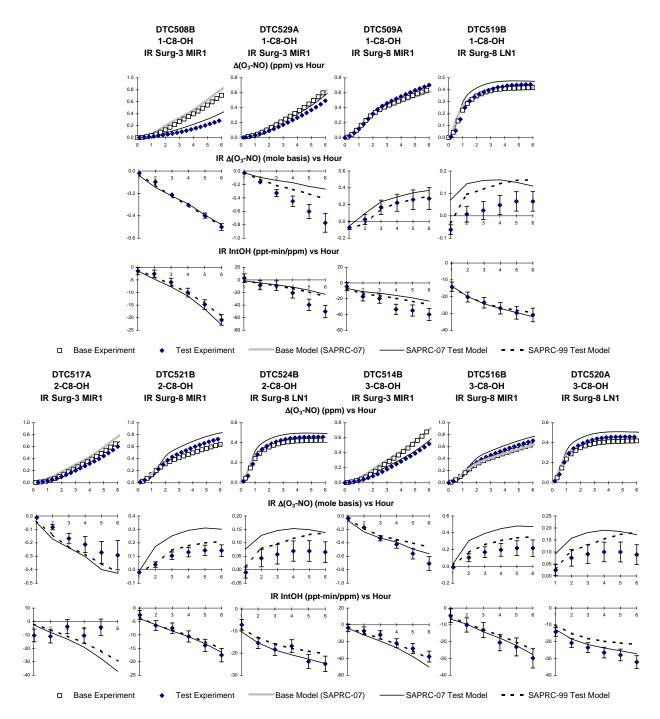


Figure C-46. Plots of experimental and calculated environmental chamber reactivity results for 1-, 2-, and 3-octanol.

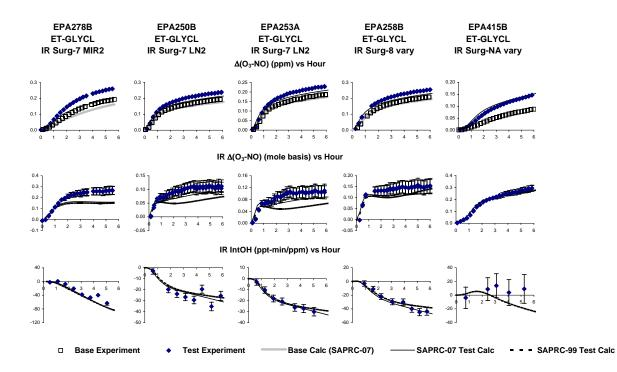


Figure C-47. Plots of experimental and calculated environmental chamber reactivity results for ethylene glycol.

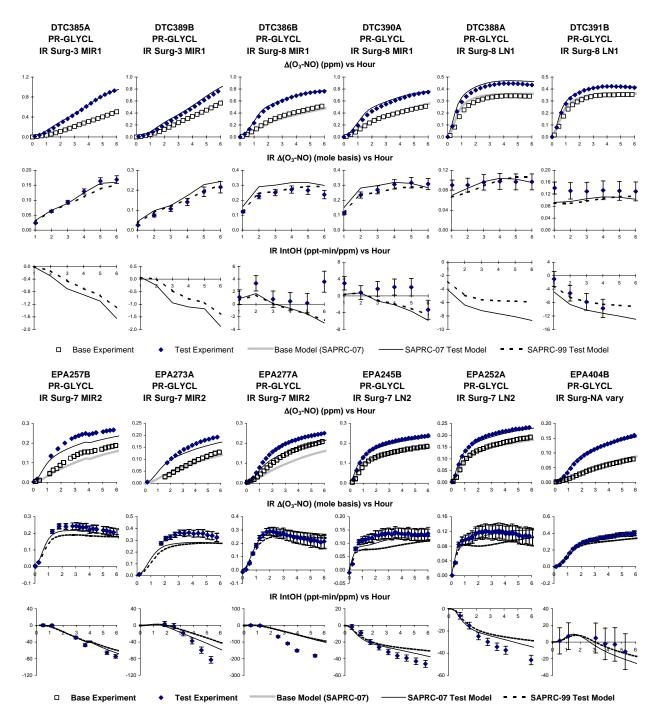


Figure C-48. Plots of experimental and calculated environmental chamber reactivity results for propylene glycol.

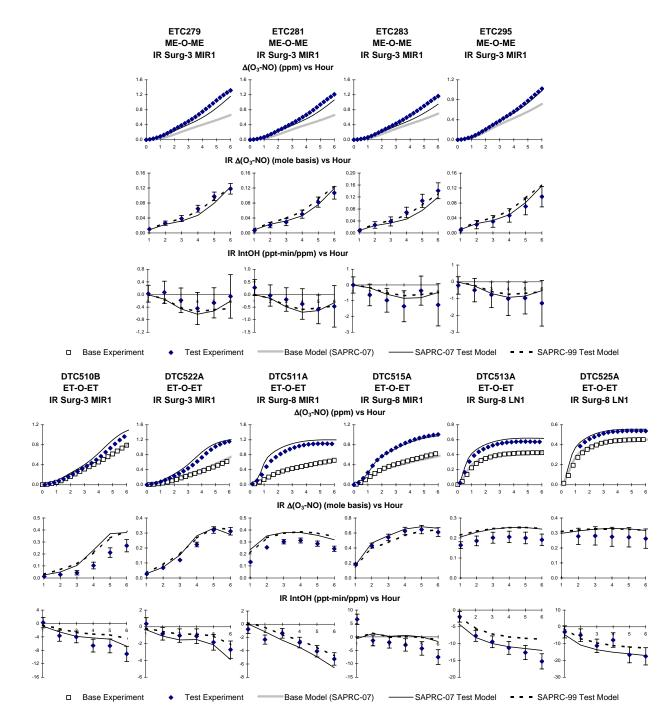


Figure C-49. Plots of experimental and calculated environmental chamber reactivity results for dimethyl ether and diethyl ether.

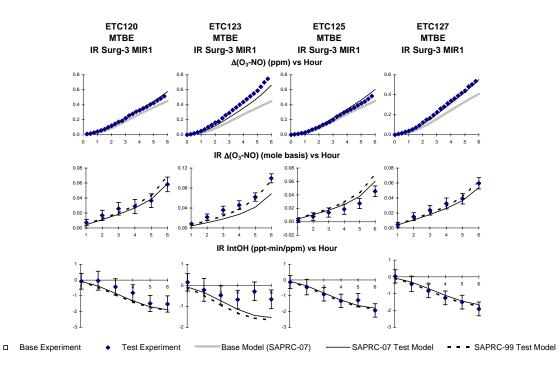


Figure C-50. Plots of experimental and calculated environmental chamber reactivity results for methyl t-butyl ether.

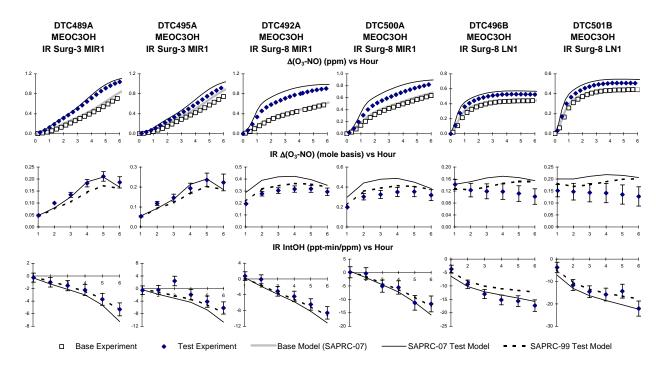


Figure C-51. Plots of experimental and calculated environmental chamber reactivity results for 1methoxy-2-propanol.

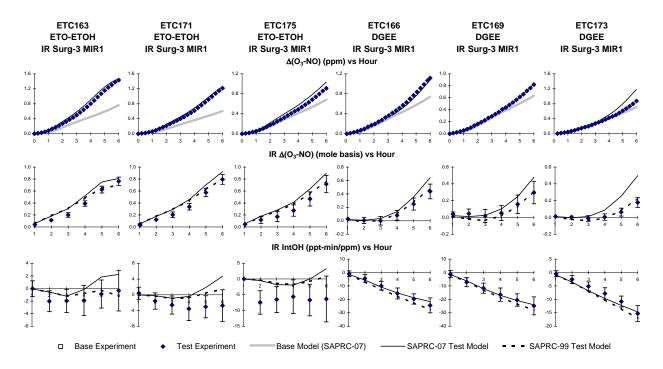


Figure C-52. Plots of experimental and calculated environmental chamber reactivity results for 2ethoxyethanol and 2-(2-ethoxyethoxy) ethanol (DGEE).

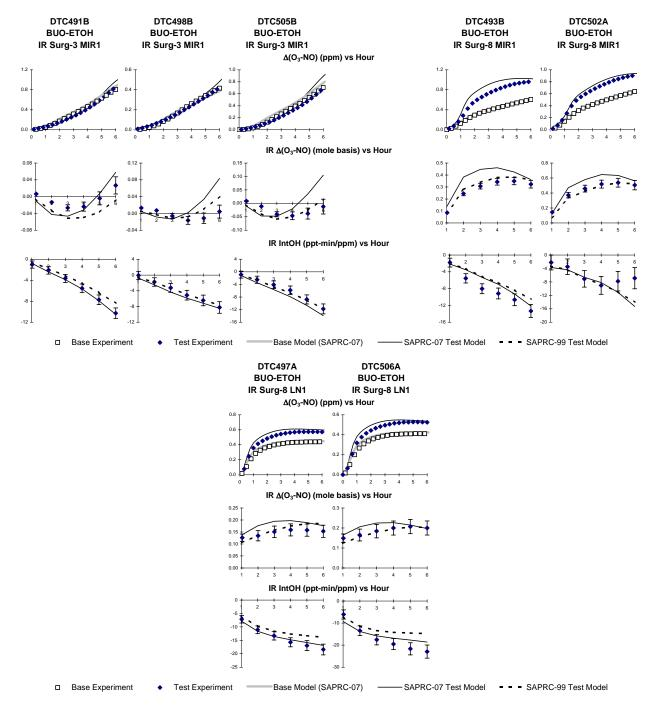


Figure C-53. Plots of experimental and calculated environmental chamber reactivity results for 2butoxyethanol.

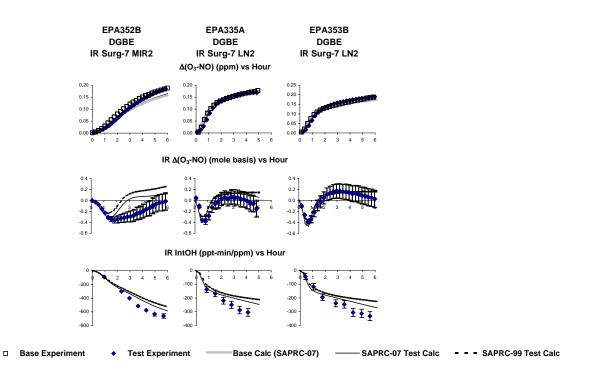


Figure C-54. Plots of experimental and calculated environmental chamber reactivity results for 2-(2butoxyethoxy)-ethanol.

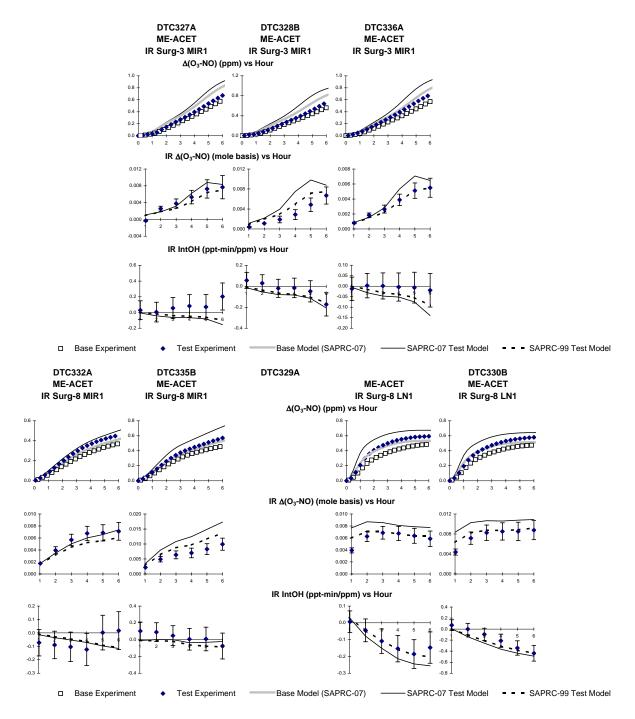


Figure C-55. Plots of experimental and calculated environmental chamber reactivity results for methyl acetate.

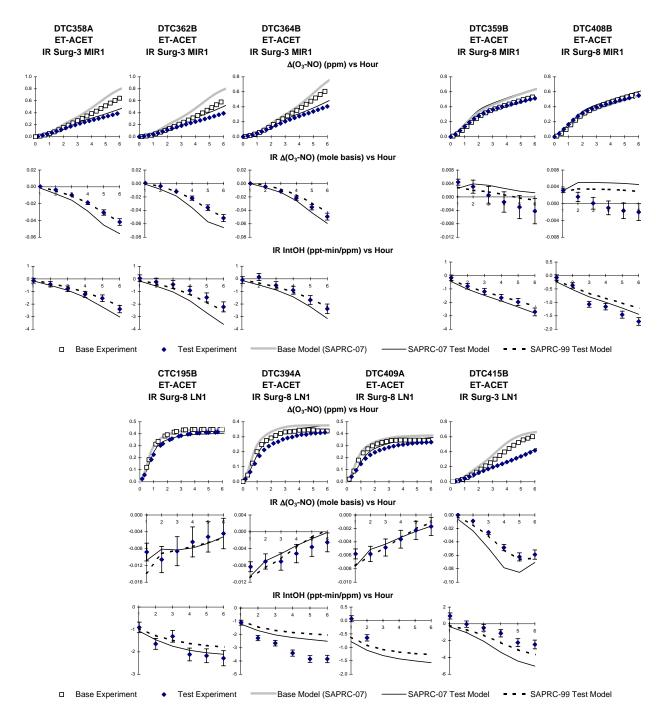


Figure C-56. Plots of experimental and calculated environmental chamber reactivity results for ethyl acetate.

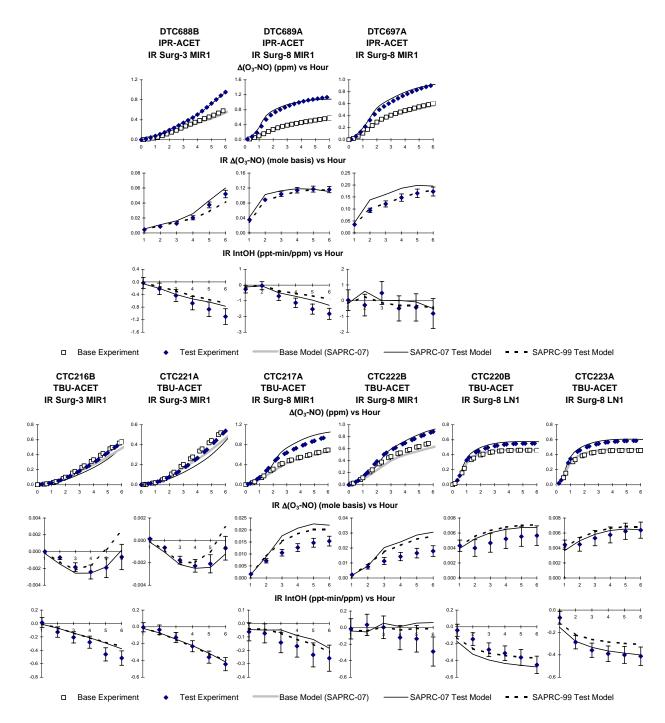


Figure C-57. Plots of experimental and calculated environmental chamber reactivity results for isopropyl and t-butyl acetates.

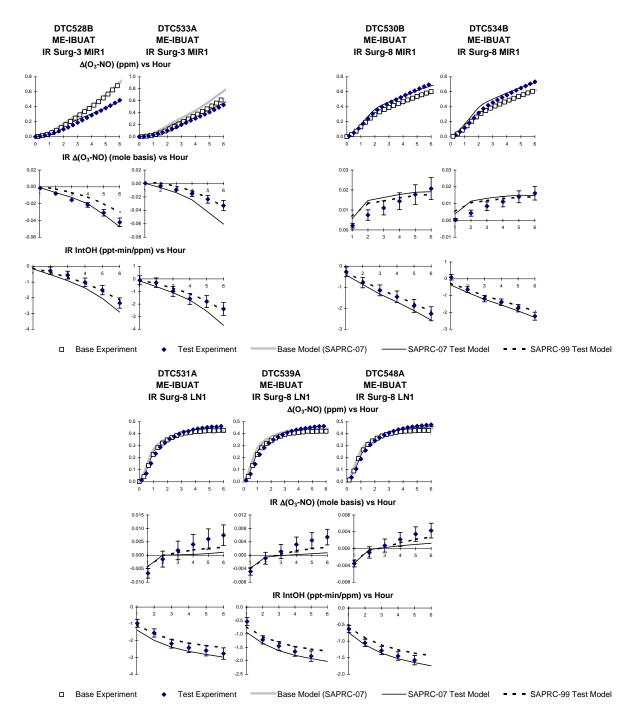


Figure C-58. Plots of experimental and calculated environmental chamber reactivity results for methyl isobutyrate.

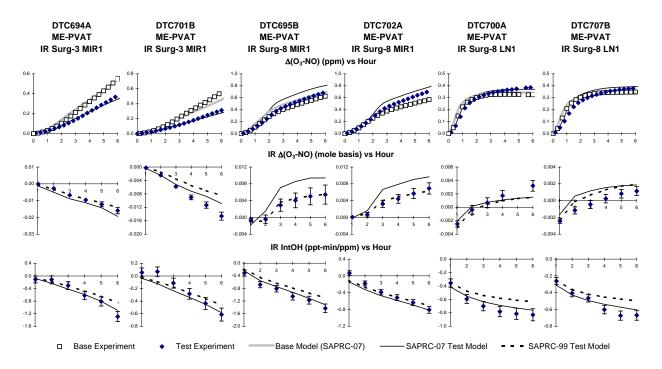


Figure C-59. Plots of experimental and calculated environmental chamber reactivity results for methyl pivalate.

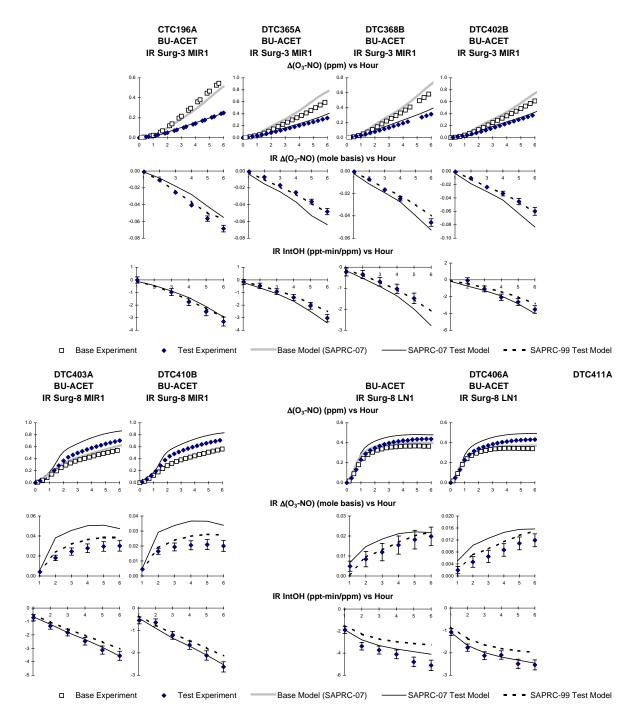


Figure C-60. Plots of experimental and calculated environmental chamber reactivity results for n-butyl acetate.

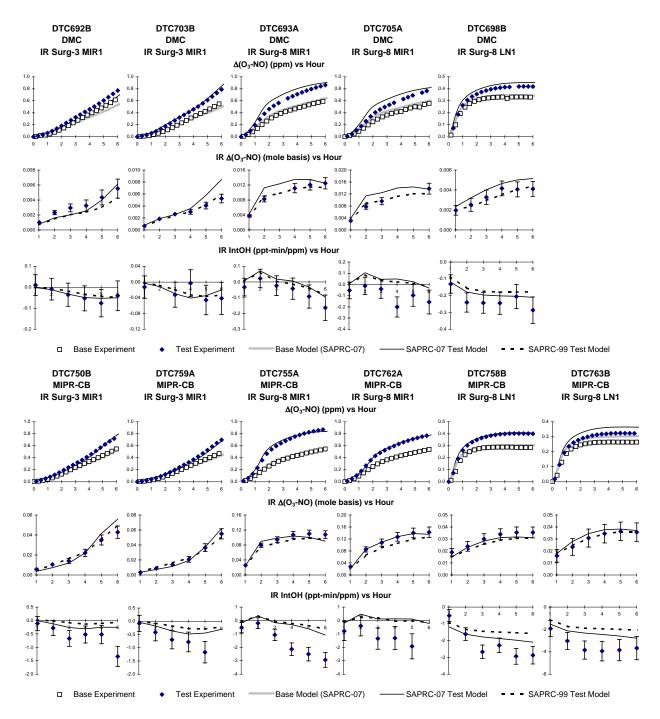


Figure C-61. Plots of experimental and calculated environmental chamber reactivity results for dimethyl carbonate and methyl isopropyl carbonate.

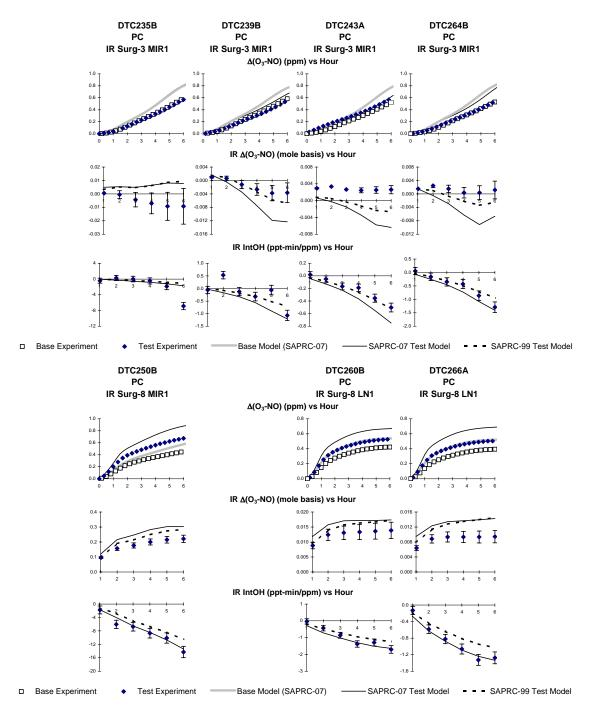


Figure C-62. Plots of experimental and calculated environmental chamber reactivity results for propylene carbonate.

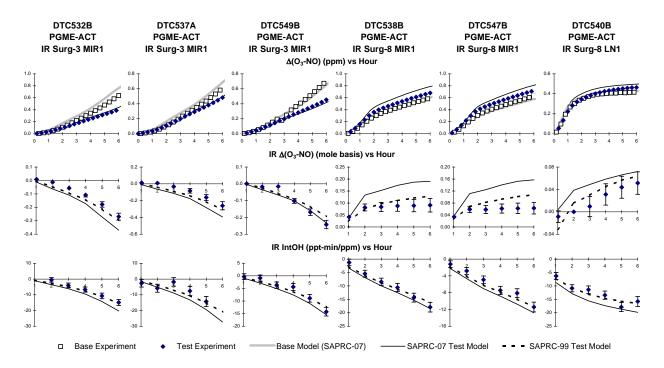


Figure C-63. Plots of experimental and calculated environmental chamber reactivity results for 1methoxy-2-propyl acetate.

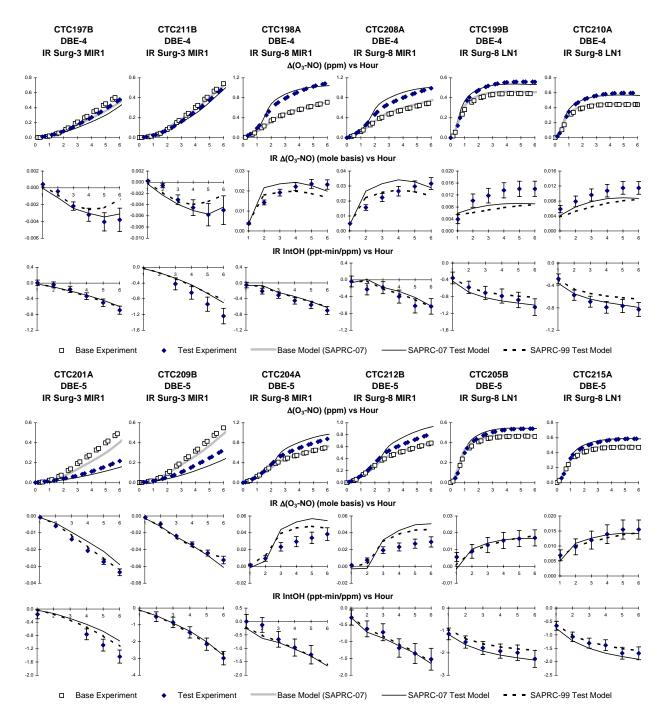


Figure C-64. Plots of experimental and calculated environmental chamber reactivity results for dimethyl succinate and dimethyl glutarate.

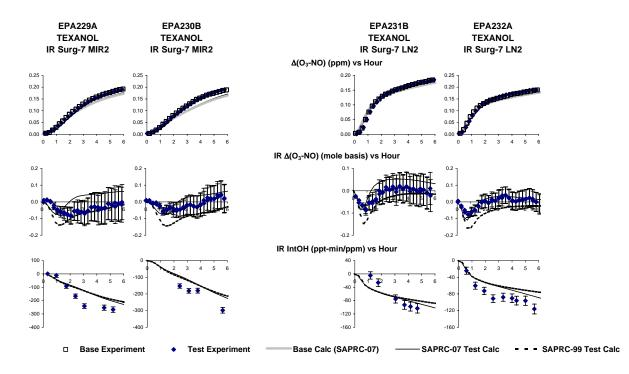


Figure C-65. Plots of experimental and calculated environmental chamber reactivity results for the  $Texanol \mathbb{R}^1$  isomers.

¹ Texanol is a trademark of Eastman Chemical Company.

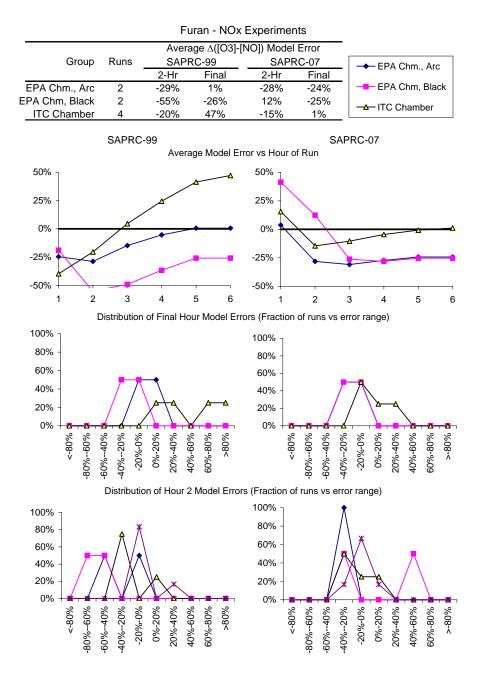
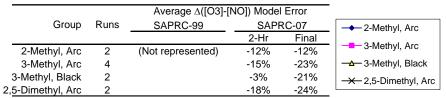
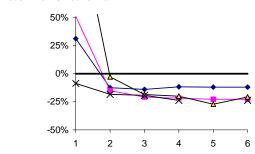


Figure C-66. Plots of model errors in simulations of the furan -  $NO_x$  environmental chamber experiments.



Methylfuran - NOx Runs





Distribution of Final Hour Model Errors (Fraction of runs vs error range)

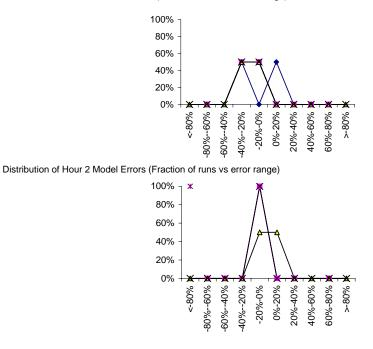
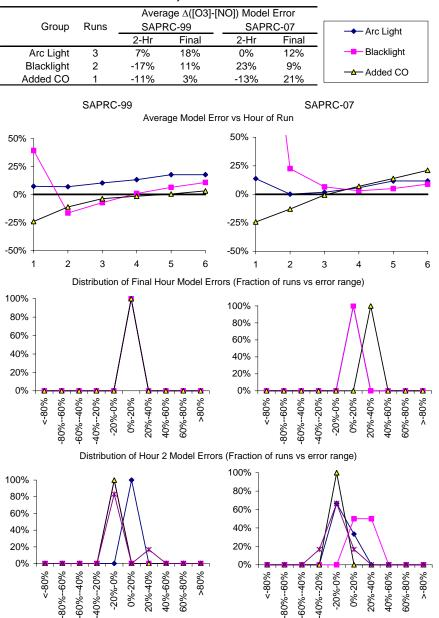


Figure C-67. Plots of model errors in simulations of the methylfuran -  $NO_x$  environmental chamber experiments.



Benzyl Alcohol - NOx Runs

Figure C-68. Plots of model errors in simulations of the benzyl alcohol and benzyl alcohol +  $CO - NO_x$  environmental chamber experiments.

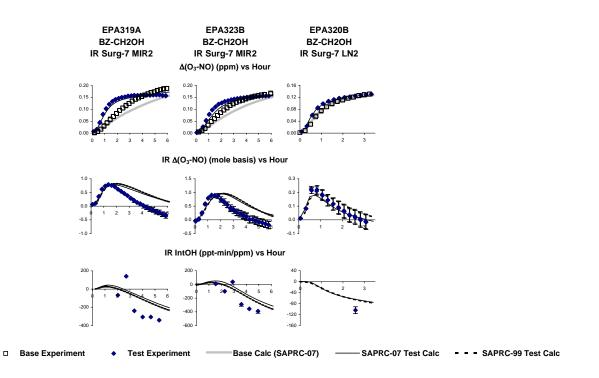
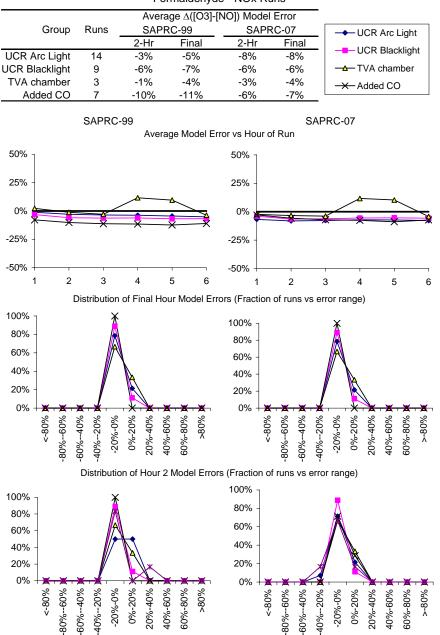


Figure C-69. Plots of experimental and calculated environmental chamber reactivity results for benzyl alcohol.



Formaldehyde - NOx Runs

Figure C-70. Plots of model errors in simulations of the formal dehyde -  $NO_x$  environmental chamber experiments.

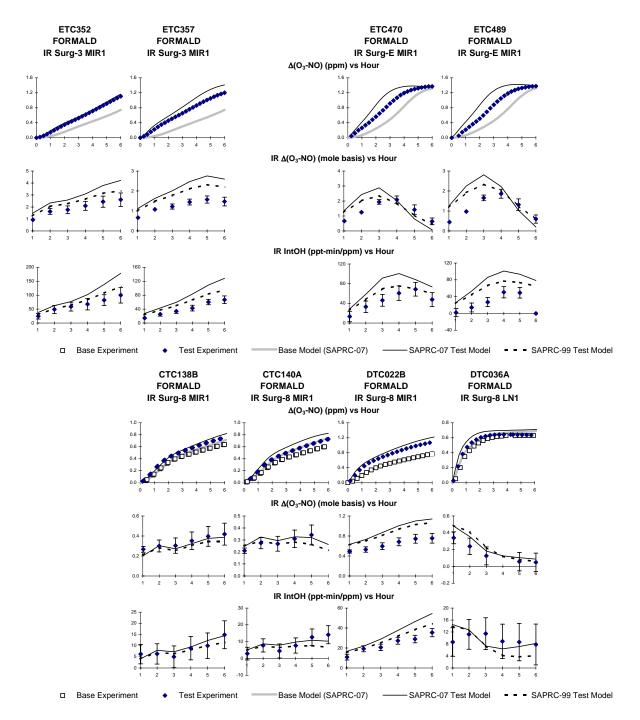
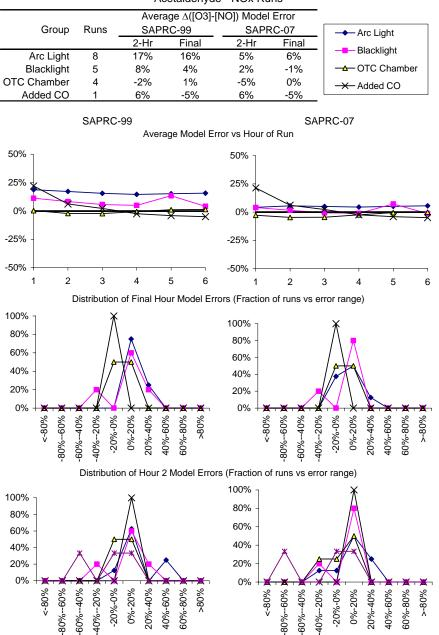


Figure C-71. Plots of experimental and calculated environmental chamber reactivity results for formaldehyde.



Acetaldehyde - NOx Runs

Figure C-72. Plots of model errors in simulations of the acetaldehyde -  $NO_x$  environmental chamber experiments.

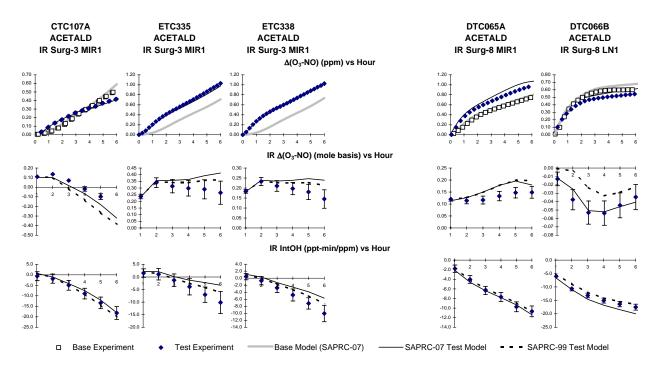
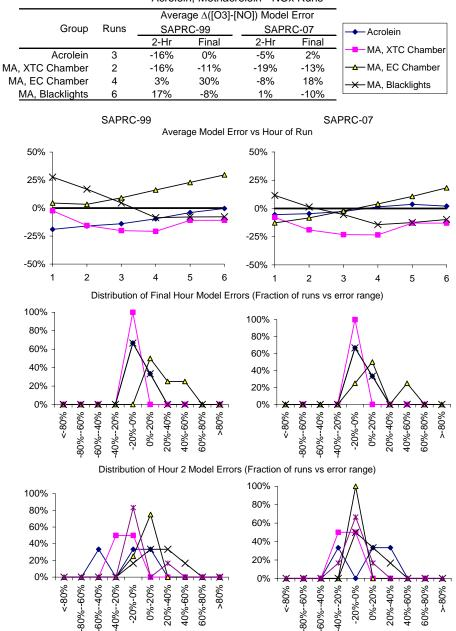


Figure C-73. Plots of experimental and calculated environmental chamber reactivity results for acetaldehyde.



Acrolein, Methacrolein - NOx Runs

Figure C-74. Plots of model errors in simulations of the acrolein and methacrolein  $(MA) - NO_x$  environmental chamber experiments.

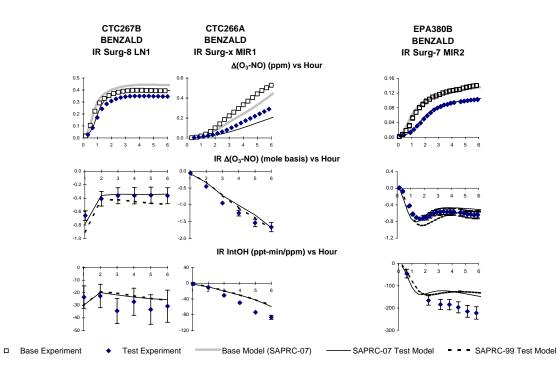
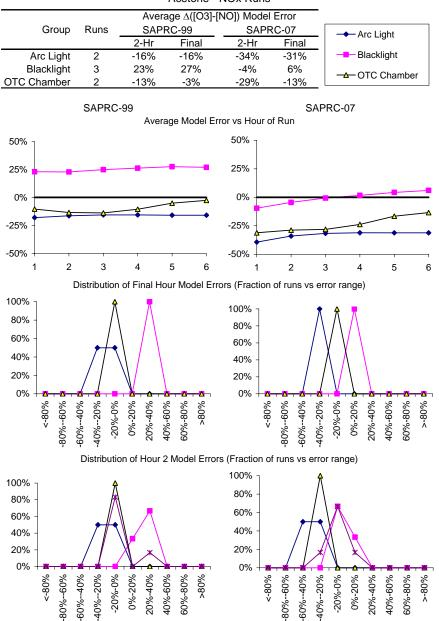


Figure C-75. Plots of experimental and calculated environmental chamber reactivity results for benzaldehyde.



Acetone - NOx Runs

Figure C-76. Plots of model errors in simulations of the acetone -  $NO_x$  environmental chamber experiments.

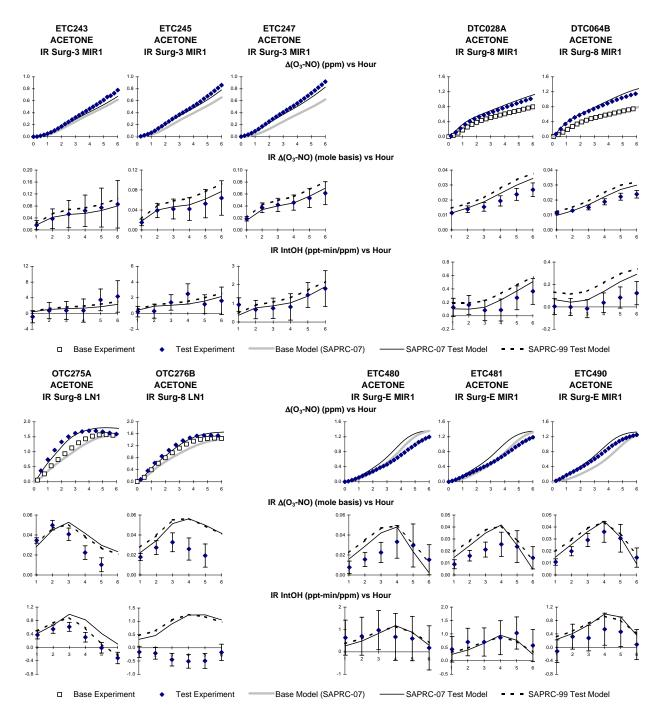


Figure C-77. Plots of experimental and calculated environmental chamber reactivity results for acetone.

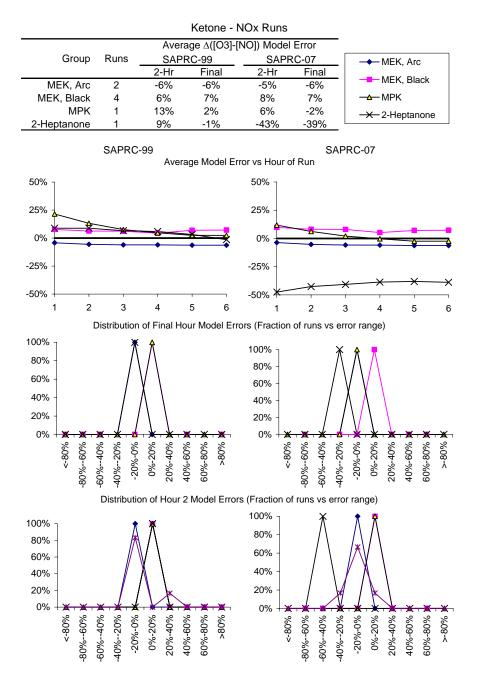


Figure C-78. Plots of model errors in simulations of the methyl ethyl ketone (MEK), 2-pentanone (MPK) and 2-heptanone - NO_x environmental chamber experiments.

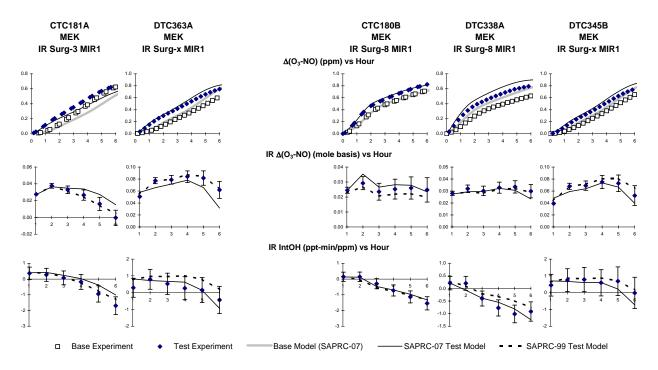


Figure C-79. Plots of experimental and calculated environmental chamber reactivity results for methyl ethyl ketone.

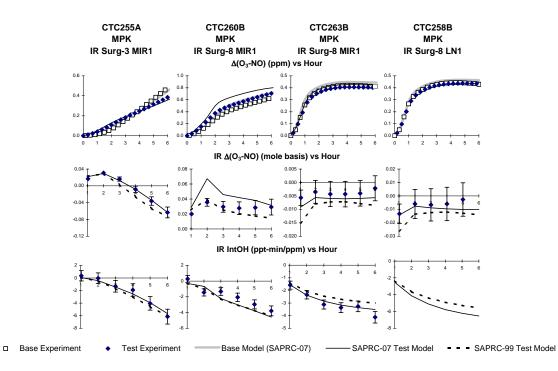


Figure C-80. Plots of experimental and calculated environmental chamber reactivity results for 2-pentanone.

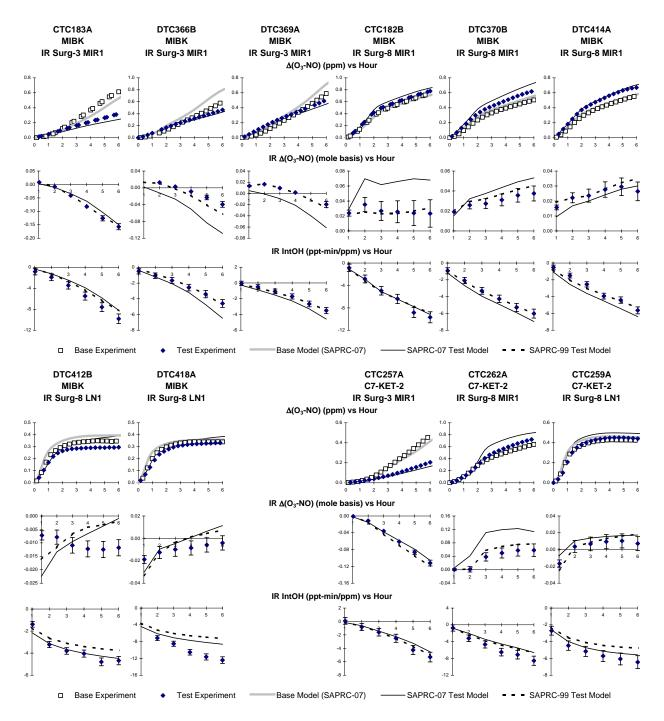


Figure C-81. Plots of experimental and calculated environmental chamber reactivity results for 4methyl-2-pentanone and 2-heptanone.

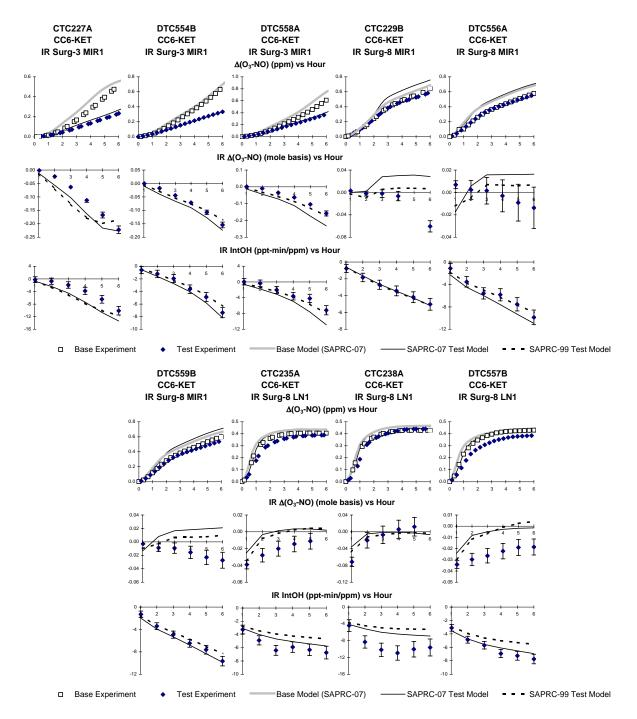


Figure C-82. Plots of experimental and calculated environmental chamber reactivity results for cyclohexanone.

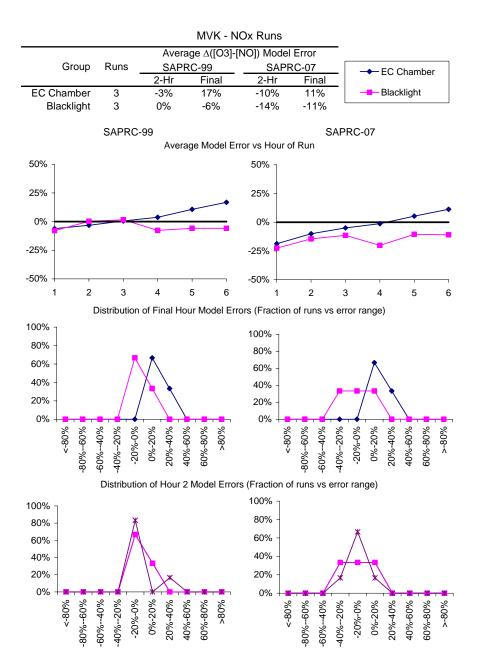


Figure C-83. Plots of model errors in simulations of the methyl vinyl ketone -  $NO_x$  environmental chamber experiments.

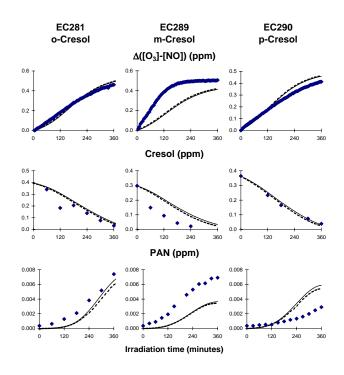


Figure C-84. Plots of experimental and calculated  $\Delta([O_3]-[NO])$ , cresol, and PAN concentrations in the cresol - NO_x environmental chamber experiments.

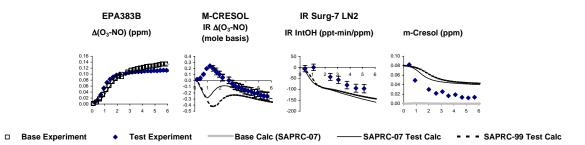


Figure C-85. Plots of experimental and calculated environmental chamber reactivity results for mcresol.

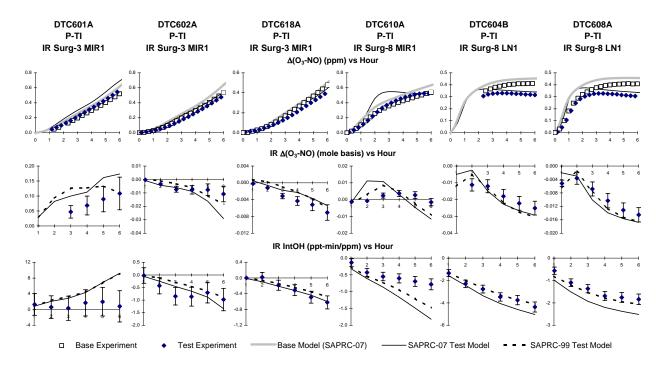


Figure C-86. Plots of experimental and calculated environmental chamber reactivity results for para toluene isocyanate.

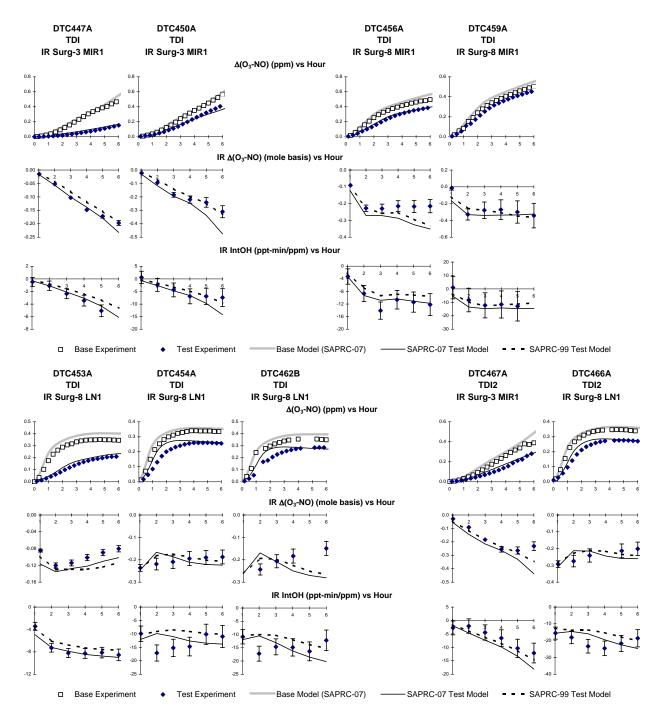


Figure C-87. Plots of experimental and calculated environmental chamber reactivity results for 2,4-toluene diisocyanate (TDI1) and 2,6-toluene diisocyanate (TDI2).

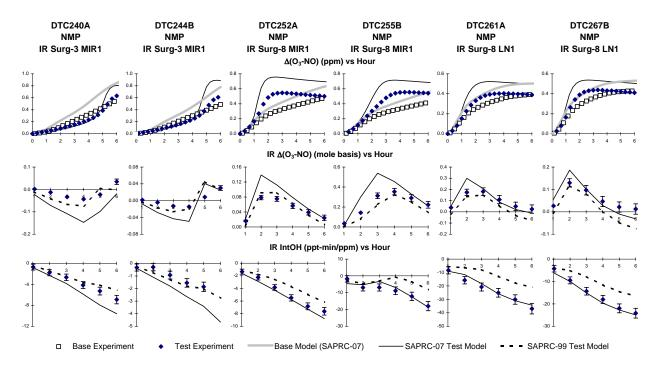


Figure C-88. Plots of experimental and calculated environmental chamber reactivity results for nmethyl-2-pyrrolidone.

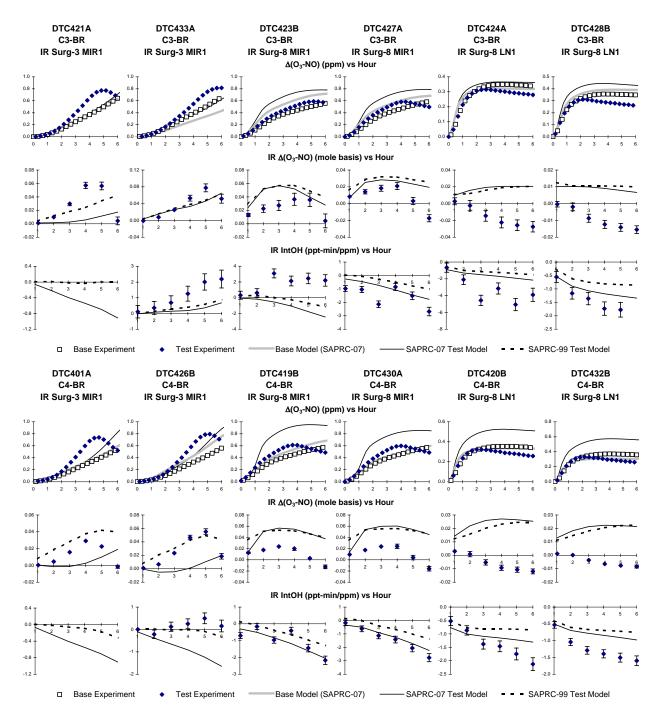


Figure C-89. Plots of experimental and calculated environmental chamber reactivity results for npropyl bromide and n-butyl bromide.

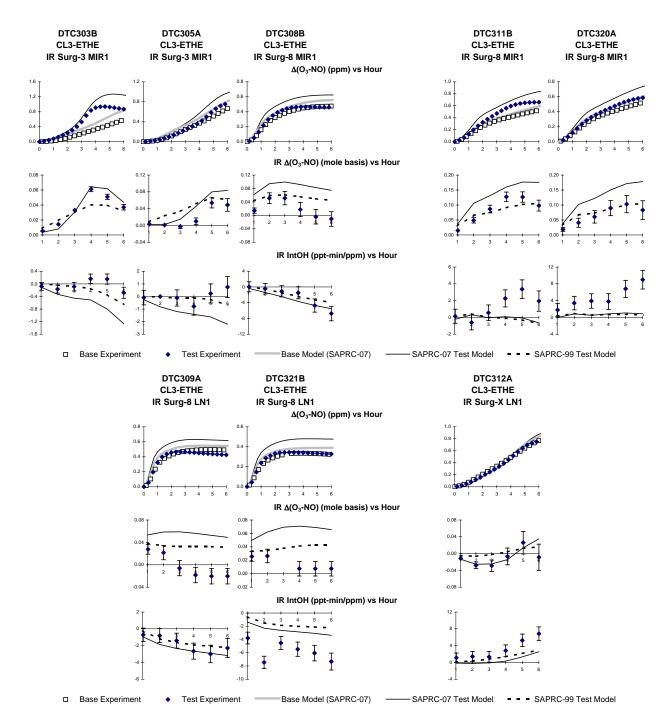


Figure C-90. Plots of experimental and calculated environmental chamber reactivity results for trichloroethylene.

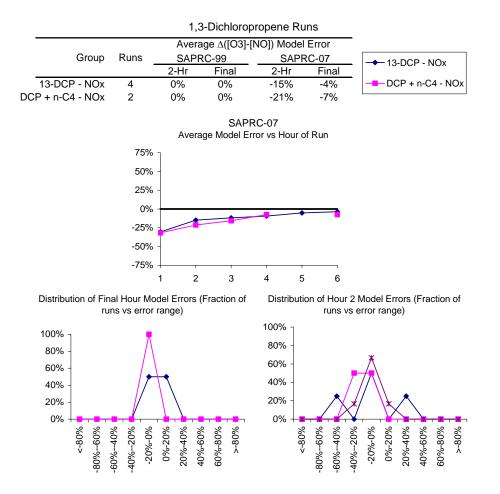


Figure C-91. Plots of model errors in simulations of the 1,3-dichloropropene and 1,3-dichloropropene + n-butane - NO_x environmental chamber experiments.

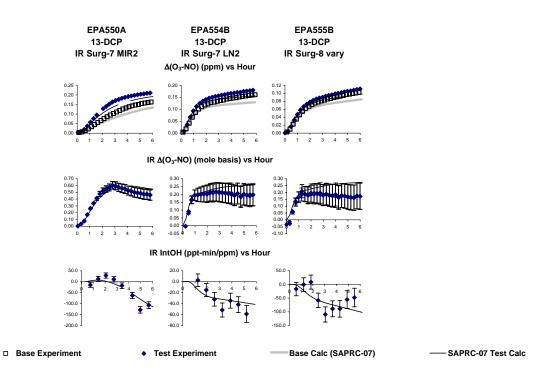


Figure C-92. Plots of experimental and calculated environmental chamber reactivity results for the 1,3dichloropropenes.

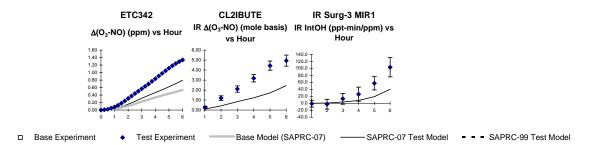


Figure C-93. Plots of experimental and calculated environmental chamber reactivity results for 2- (chloromethyl)-3-chloro-propene.

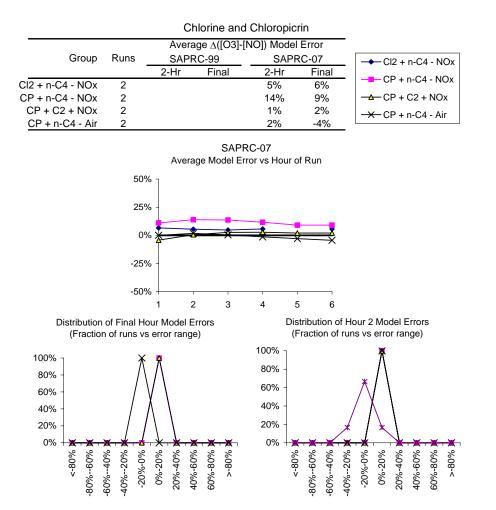


Figure C-94 Plots of model errors in simulations of the chloropicrin (CP) – alkane –  $NO_x$  and the chlorine + alkane –  $NO_x$  experiments.

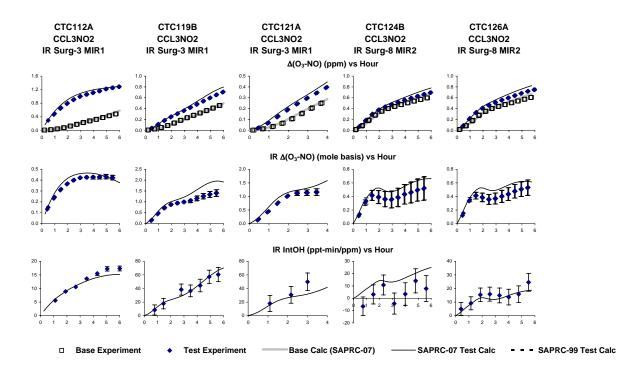
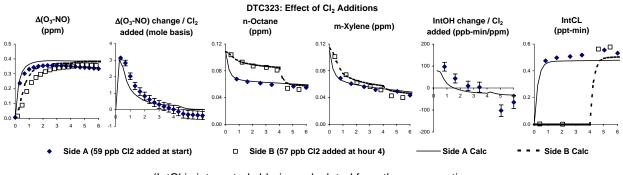


Figure C-95. Plots of experimental and calculated environmental chamber reactivity results for chloropicrin.



(IntCl is integrated chlorine calculated from the consumption rate for n-octane relative to the consumption rate of m-xylene)

Figure C-96. Plots of experimental and calculated environmental chamber reactivity results for chlorine. Note that chlorine was added to the "base case" experiment after four hours of irradiation.

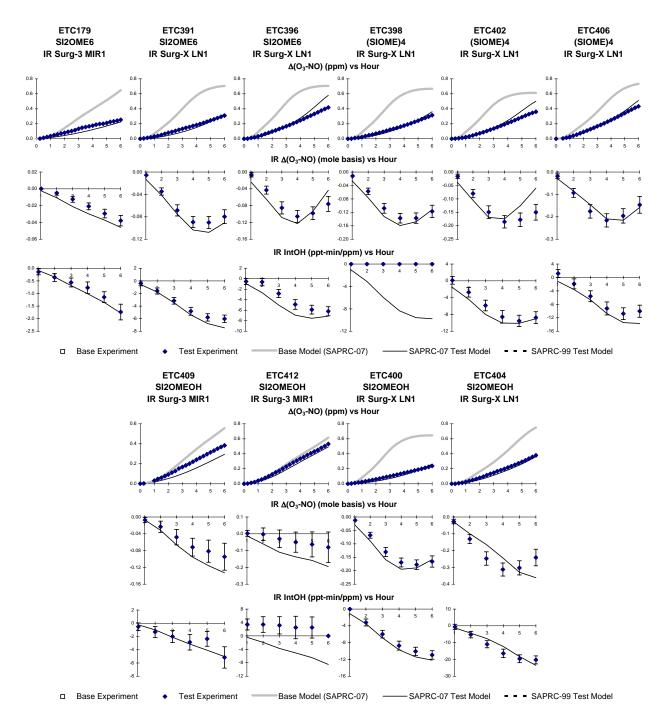


Figure C-97. Plots of experimental and calculated environmental chamber reactivity results for hexamethyldisiloxane, d4 cyclosiloxane, and hydroxymethyldisiloxane.

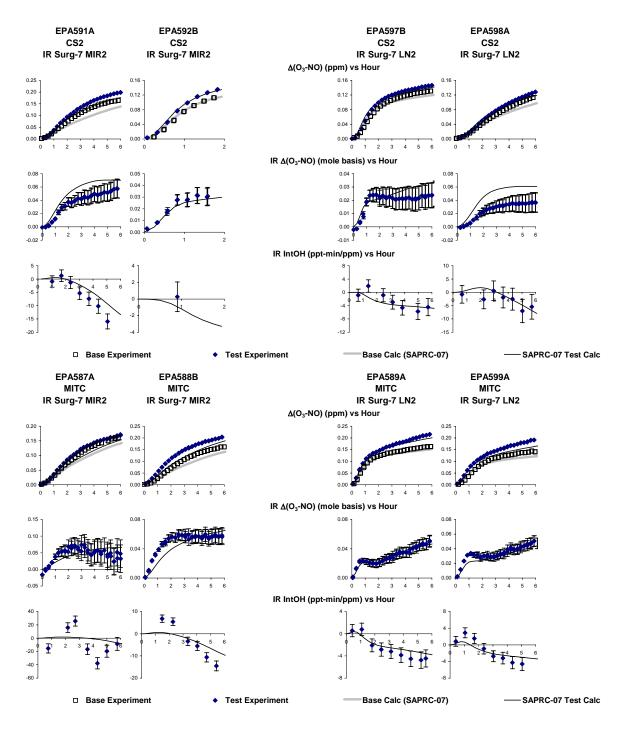


Figure C-98. Plots of experimental and calculated environmental chamber reactivity results for carbon disulfide and methyl isothiocyanate.

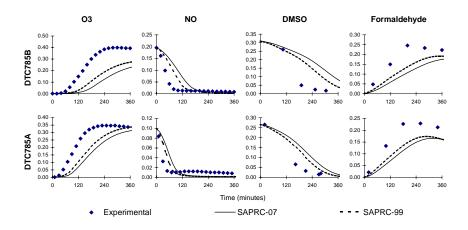


Figure C-99. Plots of experimental and calculated O₃, NO, DMSO and formaldehyde in the dimethyl sulfoxide - NO_x environmental chamber experiments.

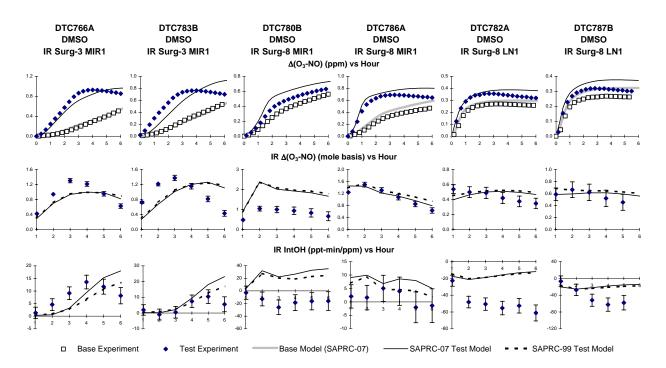


Figure C-100. Plots of experimental and calculated environmental chamber reactivity results for dimethyl sulfoxide.

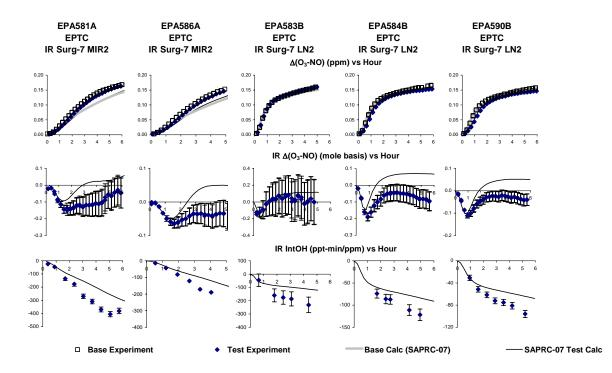


Figure C-101. Plots of experimental and calculated environmental chamber reactivity results for s-ethyl dipropylthiocarbamate (EPTC).

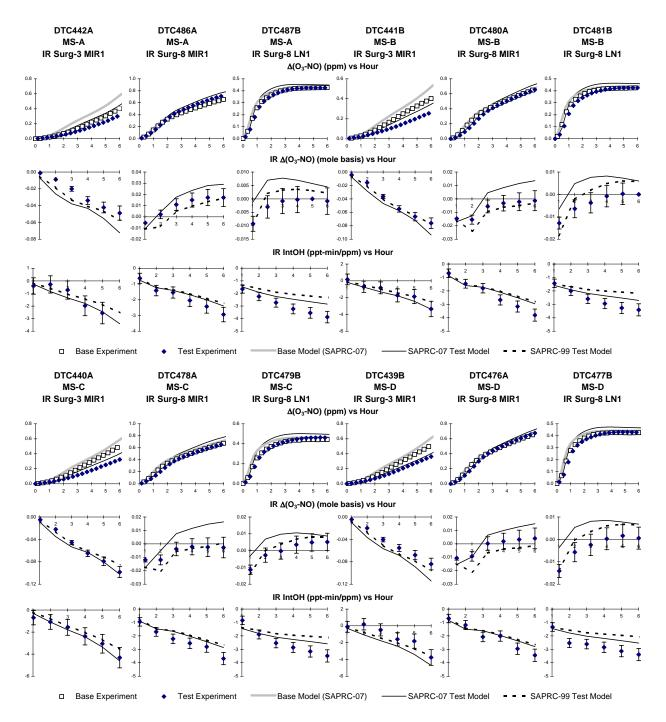


Figure C-102. Plots of experimental and calculated environmental chamber reactivity results for the mineral spirits samples studied for Safetey-Kleen (Carter et al, 1997e).

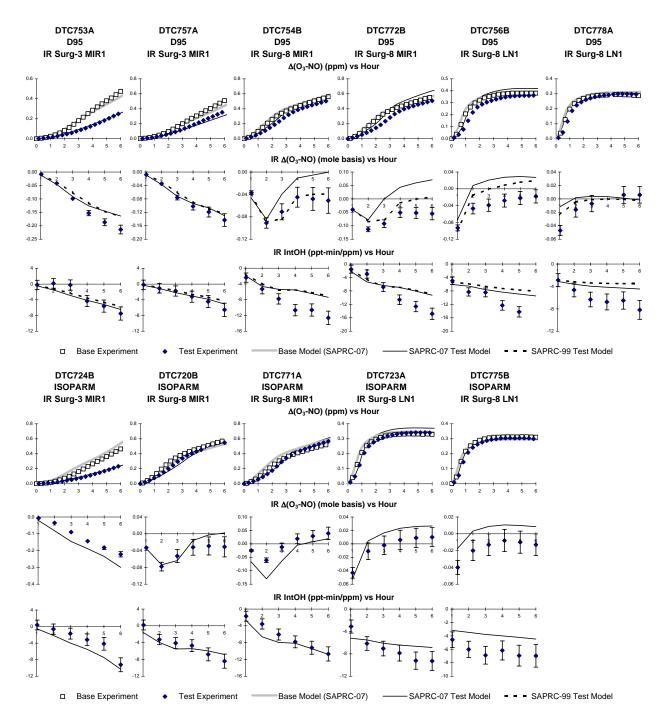


Figure C-103. Plots of experimental and calculated environmental chamber reactivity results for Exxon Exxol® D95 Fluid and Exxon Isopar® M Fluid studied for ExxonMobil (Carter et al, 2000e)¹.

¹ Exxol and Isopar are trademarks of ExxonMobil Chemical Company.

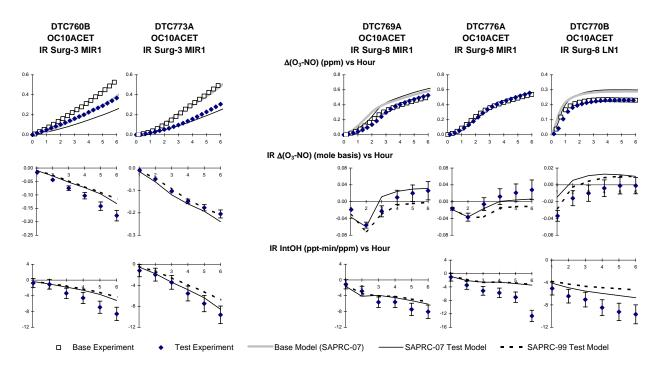


Figure C-104. Plots of experimental and calculated environmental chamber reactivity results for oxodecyl Acetate fluid studied for ExxonMobil (Carter et al, 2000e).

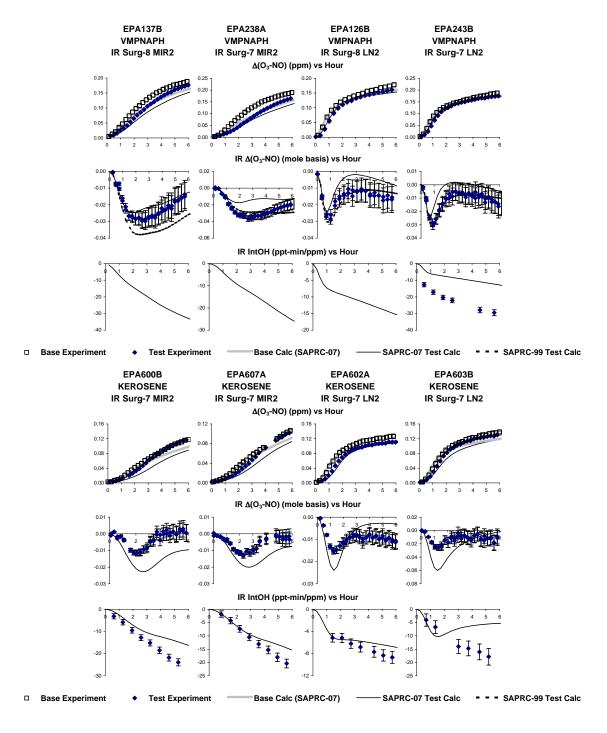


Figure C-105. Plots of experimental and calculated environmental chamber reactivity results for VMP Naphtha sample studied by Carter and Malkina (2005) and the Kerosene sample studied by Carter and Malkina (2007).

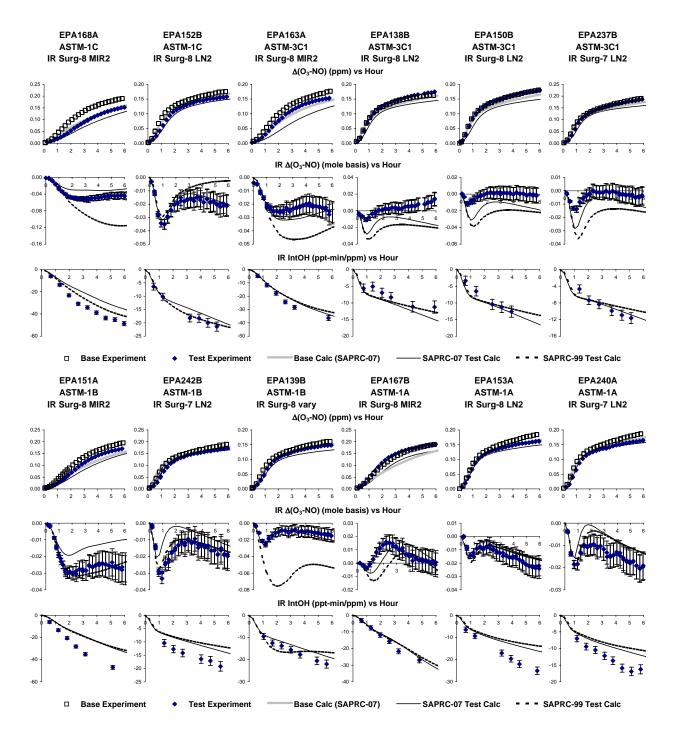


Figure C-106. Plots of experimental and calculated environmental chamber reactivity results for the dearomatized alkanes mixed, predominately  $C_{10}$ - $C_{12}$  (ASTM-1C), synthetic isoparaffinic alkane mixture, predominately  $C_{10}$ - $C_{12}$  (ASTM-3C1), Reduced Aromatics Mineral Spirits (ASTM-1B), and Regular mineral spirits (ASTM-1A) solvents studied by Carter and Malkina (2005).

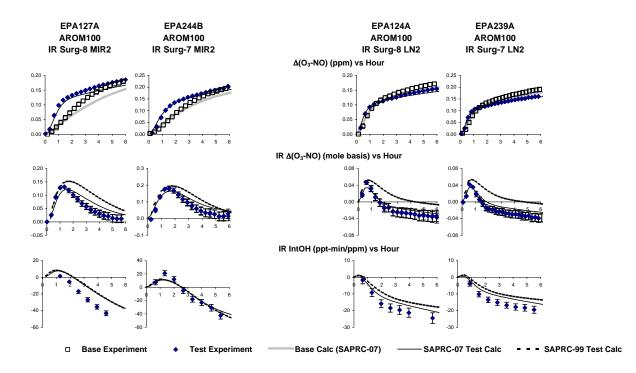


Figure C-107. Plots of experimental and calculated environmental chamber reactivity results for the aromatic-100 solvent studied by Carter and Malkina (2005).

## APPENDIX D. SUPPLEMENTARY MATERIAL AVAILABLE

Complete documentation of this mechanism and its evaluation requires several tables that are too extensive to be appropriate for a printed report. These include the following:

- Table A-3 Absorption cross sections and quantum yields for all photolysis reactions in the base mechanism.
  Table B-2 Listing of mechanisms for all VOCs for which mechanism assignments have been derived.
  Table B-3 Listing of adjustable product mechanisms for all VOCs for which such mechanisms have been derived.
- Table C-1
   List of environmental chamber experiments used in the mechanism evaluation.

These are available in an Excel file and in separate Microsoft Word files that can be downloaded using links at the SAPRC mechanism web site at http://www.cert.ucr.edu/~carter/SAPRC. Because these files contain documentation information not included in the printable version of this report, these files must be considered to be an integral part of the SAPRC-07 mechanism documentation.

The SAPRC mechanism web site at http://www.cert.ucr.edu/~carter/SAPRC is currently under development. At present it contains this report document (as a Microsoft Word and a PDF file) and the files containing the supplementary material as discussed above. The plan is for it to eventually link to downloading files useful for implementing this mechanism in airshed models, and files and software used for evaluating the mechanism using the chamber data and calculating the reactivity scale. The files for implementing the software in airshed models should be available by the time this report is finalized, with files for conducting the chamber simulations and the reactivity calculations being made available as time permits. The web site will contain documentation concerning the format and use of these files.

## ERRORS CORRECTED SINCE SUBMISSION

- June 25, 2007. Table 1: HCHO + HV = H2 + CO. wrong products and error in SAPRC07 rate constant. This is removed from the table because the change is small. Also, Footnote [a] to Table 1 had incorrect references for Carter 1994a,b
- June 25, 2007. Portions of Table 22 were corrupted. This was corrected.